



Chuck Dunlap - SEC Baseball Contact

2201 Richard Arrington Blvd. North Birmingham, AL 35203-1103 P: (205) 458-3000 / F: (205) 458-3030 E-Mail: cdunlap@sec.org On Twitter: @SEC Chuck

May 27, 2014 • NCAA Tournament

2014 SEC Baseball

EASTERN DIVISION													
	SEC	Pct.	GB	All	Pct.	Home	Away	Neutral	Div.	T25	T10	L10	Streak
%Florida	21-9	.700		40-21	.656	23-11	12-8	5-2	12-6	16-9	10-4	6-4	L1
South Carolina	18-12	.600	3.0	42-16	.724	32-5	9-9	1-2	11-7	13-7	4-3	7- 3	L2
Vanderbilt	17-13	.567	4.0	41-18	.695	26-9	13-7	2-2	12-6	8-10	5-6	5-5	L2
Kentucky	14-16	.467	7.0	35-23	.603	19-10	10-11	6-2	9-9	10-9	7-4	6-4	L1
Tennessee	12-18	.400	9.0	31-23	.574	22-10	9-12	0-1	8-10	10-15	5-11	4-6	L1
Georgia	11-18-1	.383	9.5	26-29-1	.473	22-12	4-14-1	0-3	<i>7</i> -11	9-20-1	2-6-1	4-6	L1
Missouri	6-24	.200	15.0	20-33	.377	10-13	5-14	6-5	4-14	5-19	0-4	1-9	L9
					WEST	ERN D	IVISIC	N					
	SEC	Pct.	GB	All	Pct.	Home	Away	Neutral	Div.	T25	<u>T10</u>	<u>L10</u>	Streak
&Ole Miss	19-11	.633		41-18	.695	25-7	16-9	0-2	10-8	8-8	3-4	6-4	L1
#LSU	1 <i>7</i> -11-	1 .603	1.0	44-14-1	.754	29-5-1	10-9	5-0	12-5	11-5	8-4	9-1	W8
Mississippi State	18-12	.600	1.0	37-22	.627	22-12	11-6	4-4	9-9	7-8	3-4	6-4	L2
Arkansas	16-14	.533	3.0	38-23	.623	25-9	8-11	5-3	8-10	11-11	4-7	7- 3	L1
Alabama	15-14	.517	3.5	34-22	.607	21-11	11-10	2-1	10-7	9-11	6-8	4-6	L1
Texas A&M	14-16	.467	5.0	33-24	.579	24-12	9-11	0-1	8-10	10-10	4-2	5-5	L1
Auburn	10-20	.333	9.0	28-28	.500	19-16	7-10	2-2	5-13	<i>7</i> -15	2-7	3-7	L3

^{% -} SEC Champions; & - Western Division Champions; # - SEC Tournament Champions

SEC SENDS NCAA-RECORD 10 TEAMS TO 2014 NCAA TOURNAMENT

Baton Rouge Regional hosted by LSU

#1 LSU (44-14-1) vs. #4 SE La. (37-23), 3 p.m., ESPN3 #2 Houston (44-15) vs. #3 Bryant (42-14), 8 p.m., ESPN3

Charlottesville Regional hosted by Virginia

#1 Virginia (44-13) vs. #4 Bucknell (30-19-1), 2 p.m., ESPN3 **#2 Arkansas (38-23)** vs. #3 Liberty (41-16), 7 p.m., ESPNU

Columbia Regional hosted by South Carolina

#1 S. Carolina (42-16) vs. #4 Campbell (40-19), 7 p.m., E3 #2 Maryland (36-21) vs. #3 Old Dom. (36-24), 1 p.m., E3

Gainesville Regional hosted by Florida

#1 Florida (40-21) vs. #4 Charleston (41-17), 7 p.m., ESPN3 #2 LB State (32-24) vs. #3 N. Carolina (34-25), 1 p.m., E3

Houston Regional hosted by Rice

#1 Rice (41-18) vs. #4 George Mason (34-20), 8 p.m., ESPN3 #2 Texas (38-18) vs. #3 Texas A&M (33-24), 4 p.m., ESPNU

Lafayette Regional hosted by La.-Lafayette

#1 La.-Lafayette (53-7) vs. Jackson St. (31-23), 7 p.m., ESPN3 **#2 Miss.State (37-22)** vs. #3 San Diego St. (42-19), 2 p.m., E3

Louisville Regional hosted by Louisville

#1 Louisville (45-15) vs. #4 Kent St. (36-21), 6 p.m., ESPN3 **#2 Kentucky (35-23)** vs. #3 Kansas (34-24), 2 p.m., ESPN3

Nashville Regional hosted by Vanderbilt

#1 Vanderbilt (41-18) vs. #4 Xavier (29-27), 8 p.m., ESPN3 #2 Oregon (42-18) vs. #3 Clemson (36-23), 1 p.m., ESPN3

Oxford Regional hosted by Ole Miss

#1 Ole Miss (41-18) vs. #4 Jax State (36-25), 8 p.m., ESPN3 #2 Washington (39-15-1) vs. #3 Ga Tech (36-25), 4 p.m., E3

Tallahassee Regional hosted by Florida St.

#1 Florida St. (43-15) vs. #4 Ga. Southern (39-21), 6 p.m., E3 **#2 Alabama (34-22)** vs. #3 Kennesaw St.(37-21), Noon, E3

All Times Eastern



2014 NCAA Division I Baseball

Regionals May 30-June 2 *Campus or Neutral Sites Double Elimination First-Round Pairings

#4 North Dakota St. (25-24)

#3 UC Irvine (35-22)
vs.
#2 UNLV (35-23)

#1 *Oregon St. (42-12)

#3 Cal St. Fullerton (32-22)

#2 Nebraska (40-19)

#4 George Mason (34-20)

#1 *Rice (41-18)

#1 *Oklahoma St. (45-16)

#4 Binghamton (25-25)

Super Regionals June 6-8 or June 7-9 *Campus or Neutral Sites Best-of-Three Games

Men's College World Series (CWS) June 14-24/25 Omaha, Nebraska Double Elimination First-Round Pairings Best-of-Three CWS Finals

Regionals May 30-June 2 *Campus or Neutral Sites Double Elimination First-Round Pairings

Super Regionals June 6-8 or June 7-9 *Campus or Neutral Sites Best-of-Three Games

#4 Col. of Charleston (41-17)

#1 *Florida (40-21)

vs. #2 Long Beach St. (32-24)

#3 North Carolina (34-25)

Men's College World Series (CWS) June 14-24/25 Omaha, Nebraska Double Elimination First-Round Pairings Best-of-Three CWS Finals	Super Regional Champic	Super Regional Champic
Men's C June 14- Omaha, Double I First-Ro Best-of-		Styling to the state of the sta

#4 Bethune-Cookman (26-31)

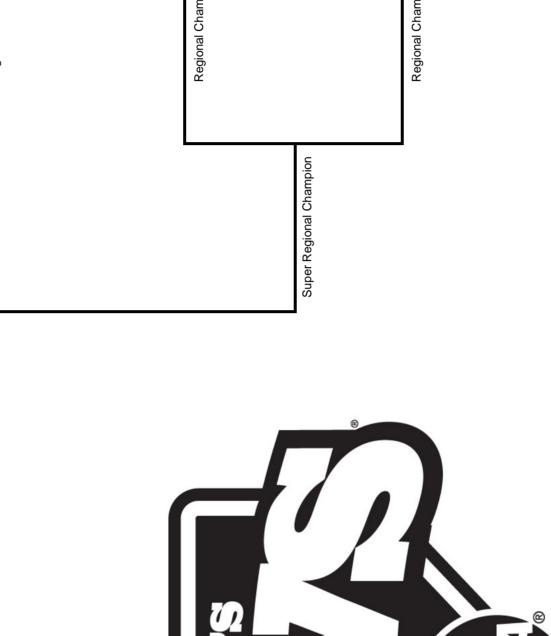
#2 Texas Tech (40-18)

#3 Columbia (29-18)

#1 *Miami (FL) (41-17)

#4 Sacramento St. (39-22)

#1 *Cal Poly (45-10)



(37-23)

#4 Southeastern La.

#1 *LSU (44-14-1)

ws. #2 Houston (44-15)

#3 Bryant (42-14)

#1 *Florida St. (43-15)

vs.

#4 Ga. Southern (39-21)

#3 Kennesaw St. (37-21)

^{vs.} #2 Alabama (34-22)

#1 *Louisville (45-15)
vs.
#4 Kent St. (36-21)

#4 Kent St.

#1 *Vanderbilt (41-18)

vs #4 Xavier (29-27)

ws. #2 Kentucky (35-23)

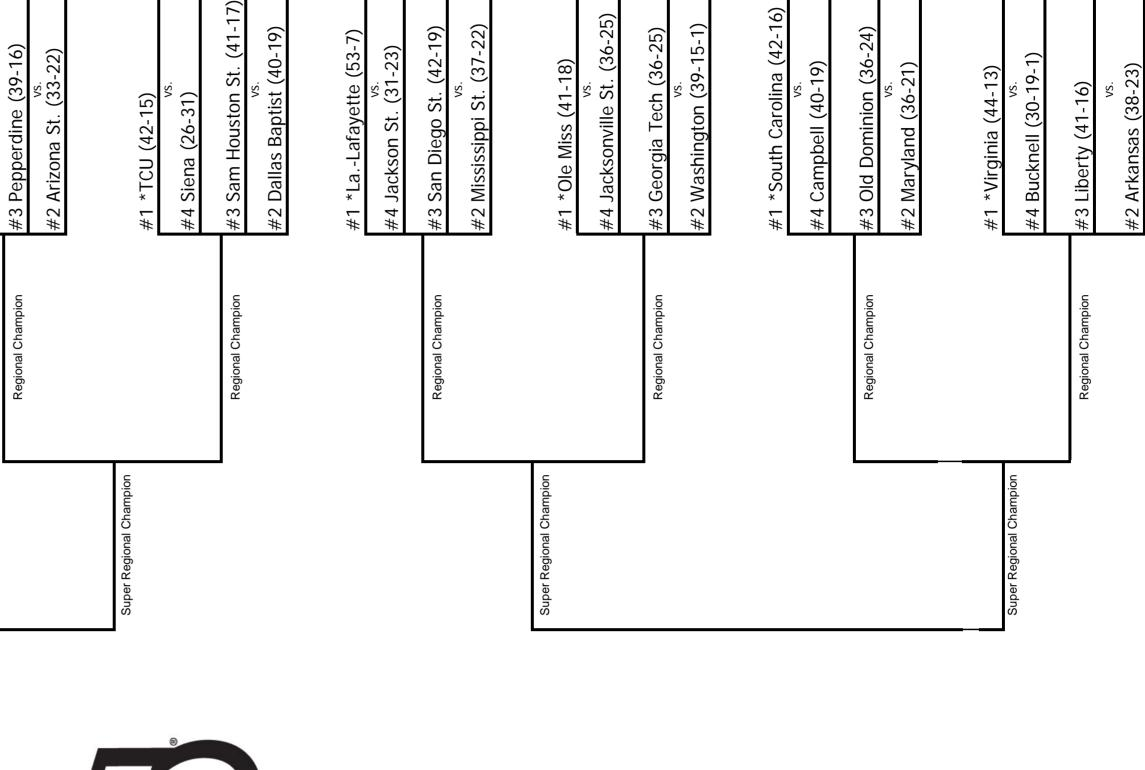
#3 Kansas (34-24)

#3 Clemson (36-23)
vs.
#2 Oregon (42-18)

#2 Oregon

National Top Eight Seeds

- Oregon St. (42-12)
 Florida (40-21)
 Virginia (44-13)
 Indiana (42-13)
 Florida St. (43-15)
 La.-Lafayette (53-7)
 TCU (42-15)
 LSU (44-14-1)



© 2014 National Collegiate Athletic Association. No commercial use without the	
commercial	
ociation. No	:
Athletic Ass	i
al Collegiate	
2014 Nation	
0	

vs. St. (35-16)

#2 Indiana

#3 Stanford (30-23)

#1 *Indiana (42-13)
vs.
#4 Youngstown St. (16-3

^{© 2014} National Collegiate At NCAA's written permission. T * Host Institution Final - 5-26-14/8 a.m.



SEC Media Services

Player and Pitcher of the Week

The SEC will name a player and a pitcher of the week each Monday beginning February 17. The award will be released for Monday afternoon publication and announced in the weekly SEC baseball release.

Nominations for the awards are made each week by the baseball sports information contacts at each SEC institution. The award winners are chosen by a vote of the SEC Media Relations staff.

SEC Baseball on Twitter

Follow @SEC and @SEC_Chuck for the latest happenings on baseball in the SEC, including complete SEC and NCAA Tournament coverage.

Pre-Tournament Teleconference

The SEC will conduct a pre-tournament teleconference Monday, May 19 featuring the 12 participating head coaches. Each coach will answer questions from the media for ten minutes following a brief introduction. For further information on this teleconference, please consult the weekly SEC release or contact the SEC Media Relations Department.

www.SECsports.com

The Southeastern Conference has established a dynamic presence on the internet with it official site on the world wide web – www. secsports.com and the SEC Digital Network.

SEC Baseball information is updated daily. The site will contain standings, schedules, results, and notes on the SEC and each team. SEC baseball information is also available via email. Contact the SEC Communications office for details or register at www.secsportsmedia.com.

SEC Media Information/Photo Gallery

All information is now available directly from the SEC's media web site, www.secsportsmedia.com. All the lastest stats, notes, releases, etc. are available as soon as released from the conference office. Through the services of Sports Systems, the SEC has a digital image platform that gives you access to the SEC's latest photographs, images and logos. To access the platform, go to www.secportsmedia.com and click on the icon. SEC Information is available 24 hours a day, seven days a week on the SEC media website.

Documents are automatically posted on the media web site as soon as they are updated by the conference.

The SEC baseball release will be available each Tuesday (February 18 through June) on the league's media site and regular website, www.secsports.com.

Standings and results will be updated each weekday throughout the season on the regular website, while statistics will be updated each Monday and Thursday throughout conference play (beginning mid-March).

SEC Sends Record 10 Teams to NCAA Tournament

INDIANAPOLIS – The field of 64 teams competing for the 2014 NCAA Division I Baseball Championship was announced today by the NCAA Division I Baseball Committee.

The national top eight seeds are Oregon State (42-12), Florida (40-21), Virginia (44-13), Indiana (42-13), Florida State (43-15), La.-Lafayette (53-7), TCU (42-15) and LSU (44-14-1). The top eight seed for Indiana marks a first for a Big Ten institution.

The Southeastern Conference (SEC) led all conferences in the number of teams in the championship field with 10, the most ever for a single conference. The Atlantic Coast Conference (ACC) has seven institutions, while the Big 12 and Pacific-12 Conference each have five selected.

Making the tournament for the first time includes Kennesaw State of the Atlantic Sun Conference and Sacramento State of the Western Athletic Conference. Overall, 32 of the 64 teams were in the field last year.

Miami (Florida) is in the field for the 42nd consecutive year, extending its own record. Florida State is making its 37th straight appearance, second all-time. Other long consecutive streaks: Cal State Fullerton (23), Rice (20) and South Carolina (15).

Each of the 16 regionals features four teams, playing a double-elimination format. The regionals are scheduled to be conducted from Friday, May 30, to Monday, June 2 (if necessary). Selection of the eight super regional hosts will be announced on www.NCAA.com/cws, Monday, June 2 at approximately 11 p.m. (ET).

The 68th Men's College World Series begins play Saturday, June 14, at the TD Ameritrade Park Omaha in Omaha, Nebraska.

SEC Baseball Media Contacts

SEC Contact: Chuck Dunlap

Phone: (205) 458-3000 Fax: (205) 458-3030 E-Mail: cdunlap@sec.org Twitter: @SEC_Chuck

	Phone	Fax	Press Box
Rich Davi, UA	(205) 348-6084	348-8841	348-4927
E-Mail: rdavi@ia.ua.edu			
David Beall, ARK	(479) 575-7089	575-7481	575-4141
E-Mail: jdb048@uark.edu	ı		
Wes Todd, AU	(334) 844-9803	844-9807	844-4138
E-Mail: wlt0006@auburn	.edu		
John Hines, UF	(352) 375-4683	375-4809	375-4683, 4355
E-Mail: johnh@gators.ua	ia.ufl.edu		
Christopher Lakos, UG	(706) 542-1621	542-7993	542-6161/6162
E-Mail: clakos@sports.ug	ga.edu		
Brent Ingram, UK	(859) 257-3838	323-4310	257-9011
E-Mail: brent.ingram@ul	ky.edu		
Bill Franques, LSU	(225) 578-8226	578-1861	578-4149
E-Mail: wfranqu@lsu.ed	u		

I		<u>Phone</u>	<u>Fax</u>	Press Box
l	Bill Bunting , UM	(662) 915-7522	915-7006	915-7858
l	E-Mail: wbunting@olemis	ss.edu		
l	Kyle Niblett, MSU	(662) 325-8040	325-3654	325-3776
l	E-Mail: kniblett@athletics	.msstate.edu		
l	Shawn Davis, MIZ	(573) 268-3110	884-4720	884-8912
l	E-Mail: davisshaw@misso	ouri.edu		
l	Andrew Kitick, USC	(803) 777-5257	777-2967	777-6648/6691
l	E-Mail: kitick@gwm.sc.e	du		
l	Cameron Harris, UT	(865) 974-8876	974-1269	974-3376
l	E-Mail: CHarri48@utk.ed	łu		
l	Thomas Dick, TAMU	(979) 845-5725	845-6825	458-3604
l	E-Mail: tddick@athletics.	tamu.edu)		
ı	Kyle Parkinson, VU	(615) 343-0020	343-7064	320-0436
	E-Mail: kyle.parkinson@v	vanderbilt.edu		

2014 SEC TOURNAMENT

May 20-25 · Hoover Metropolitan Stadium · Hoover, Ala.

The Southeastern Conference Baseball Tournament returns for a 17th straight year to the Hoover Metropolitan Stadium in the south-Birmingham city of Hoover, Ala., May 20-25

The 2014 SEC Baseball Tournament will continue to feature 12 teams and will remain set to begin on Tuesday, May 20. Seeds 5-12 will meet in a single elimination format on the opening day of the tournament, followed by traditional double-elimination play Wednesday-Friday. The tournament will return to single elimination play on Saturday. A total of 17 games will be played throughout the tournament.

The 12 teams are seeded 1-12 with the two divisional champions and top four seeds guaranteed opening-round byes, with the possibility of earning another later in the bracket. The tournament field will include the top teams from the SEC's Eastern and Western Divisions plus 10 at-large bids seeded 3-12 based on conference winning percentage.

Last season, an epic championship game featured LSU defeat Vanderbilt 5-4 in 11 innings in front of over 10,500 fans

and a national television audience on ESPN2 in a battle between the No. 1 and No. 2 teams in the nation.

The Hoover Met formerly served as home of the Double-A Birmingham Barons (Chicago White Sox) of the Southern League. The stadium also has served as host of the NCAA Men's Soccer Final Four, as well as home to the nationally renowned Hoover Buccaneer high school football program.

Located eight miles south of Birmingham, Regions Park seats 10,800 for baseball, but can accommodate over 16,000 when the patio, banquet and side grassy areas are used. The stadium also houses 12 suites and state-of-the-art dressing and training rooms. Wireless internet access was added in 2004, concourse and signage renovation was done in 2005 and a second-level pressbox expansion, new stadium seating and an exterior facelift in 2007 completed a \$6 million renovation project. A new HD video scoreboard was added in 2008, while the SEC introduced the nation to a 'pitch clock' in 2010. A new sound systems and concourse amenities such as refurbished restrooms big screen HDTVs at concessions stands were added in 2012.

The 2013 SEC Baseball Tournament drew 134,396 fans to The Hoover Met, a new record-high for the event. Eight times in the last 11 years the tournament has surpassed the six-digit mark in total attendance. Last season's tournament also saw the semifinals broadcast nationally for the first time, airing on ESP-NEWS.

The SEC is currently scheduled to keep its baseball tournament in Hoover at The Hoover Met through 2016 under the current contract.

All games of the tournament have been televised in high definition since 2008, with ESPN set to broadcast the championship game nationally for the fifth straight year in 2014.

2014 SEC Tournament Bracket

<u>ruesday,</u>	May 20	
Game 1	9:30 a.m.	#6 Vanderbilt (3) vs. #11 Tennessee (2) [SPSO]
Game 2	TBD	#7 Arkansas (4) vs. #10 Texas A&M (0) [SPSO]
Game 3	4:30 p.m.	#8 Alabama (1) vs. #9 Kentucky (7) [CSS]

Game 4 TBD #5 Mississippi State (5) vs. #12 Georgia (4) [10] [CSS]

 Wednesday, May 21

 Game 5
 9:30 a.m.
 #3 LSU (11) vs. Vanderbilt (1) [SPSO]

 Game 6
 TBD
 #2 Ole Miss (1) vs. Arkansas (2) [SPSO]

 Game 7
 4:30 p.m.
 #1 Florida (2) vs. Kentucky (4) [CSS]

Game 8 TBD #4 South Carolina (0) vs. Mississippi State (12) [CSS]

Thursday, May 22
Game 9 9:30 a.m. Vanderbilt (2) vs. Ole Miss (7) [SPSO]
Game 10 TBD Florida (7) vs. South Carolina (2) [SPSO]
Game 11 4:30 p.m. LSU (7) vs. Arkansas (2) [CSS]

Game 12 TBD Kentucky (7) vs. Mississippi State (6) (12] [CSS]

Friday, May 23
Game 13 3:00 p.m. Ole Miss (7) vs. Arkansas (8) [CSS]
Game 14 TBD Florida (5) vs. Mississippi State (1) [CSS]

Saturday, May 24
Game 15 Noon Arkansas (1) vs. LSU (11) [ESPNEWS]
Game 16 TBD Florida (6) vs. Kentucky (5) [ESPNEWS]

<u>Sunday, May 25</u> Game 17 3:30 p.m. LSU (2) vs. Florida (0) [ESPN2]

250 (2) vs. Horida (0) [251 142]

All Times are Central

All Times are Central

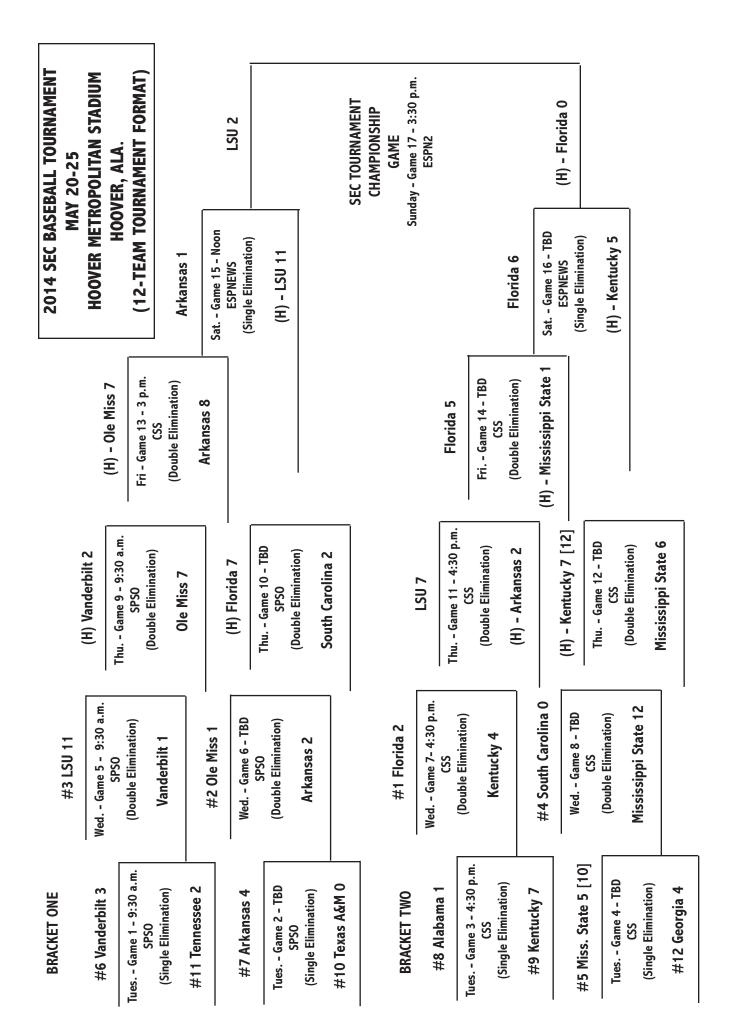
[SPSO] – Includes SportSouth, Sun Sports, FOX Sports Southwest, FOX Sports Houston and FOX Sports South in Kentucky

[CSS] - Includes Comcast/Charter Sports Southeast, CST (Louisiana, Arkansas, Florida), Brighthouse Sports Network (Florida), Time Warner Cable (Carolinas), Insight Cable (Kentucky)

All games will be streamed live on ESPN3.com and broadcast in high definition The second and fourth games each day will begin 30 minutes following the previous game.







All Times Central



SEC NOTES

SECond To None

In the past 24 years, the Southeastern Conference has been the top college baseball conference in the nation. Consider:

- Since 1990, 162 squads have received NCAA Tournament bids to lead the nation.
- A nation-leading 48 SEC teams have recorded College World Series berths since 1990, winning nine of the last 24 NCAA titles (1990, 1991, 1993, 1996, 1997, 2000, 2009, 2010 and 2011) and seven runner-ups (1997, 2002, 2005, 2008, 2011, 2012 and 2013).
- Ten different SEC squads (Alabama, Arkansas, Auburn, Florida, Georgia, LSU, Mississippi State, South Carolina, Tennessee, Vanderbilt) have made CWS appearances since 1990, the most squads from a conference to appear in Omaha since that time.
- SEC squads have appeared in 28 of the last 29 College World Series, with the lone miss in 1992.
 - Since 1990, 31 SEC squads have posted 50+ wins.

SEC IN THE COLLEGE WORLD SERIES

Since 1990, the Southeastern Conference has been the most successful baseball conference in the country. The SEC has won nine of the last 24 NCAA titles (1990, 1991, 1993, 1996, 1997, 2000, 2009, 2010 and 2011), finished runner-up seven times and has put more teams in the College World Series than any conference in the country. Take a look at the SEC's success in the last 24 years:

CONFERENCE RECORDS IN THE CWS Since 1990

(Using current conference alignments)

Conference	App.	Games	W-L	Pct.
SEC	48	177	98-83	.541
Pacific 12	34	128	75-56	.573
Atlantic Coast	30	100	40-50	.444
Big 12	26	74	31-43	.419
Big West	16	57	30-27	.526
Independents	10	36	21-15	.583
Missouri Valley	6	18	8-10	.444
Western Athletic	6	23	12-11	.522
C-USA	6	17	5-12	.294
AAC	3	8	2-6	.250
Southern	2	5	1-4	.200
Big Ten	1	3	1-2	.333
Mountain West	1	5	3-2	.600
Sun Belt	1	4	2-2	.500
West Coast	1	4	4-0	1.000
Mid American	1	3	1-2	.333
America East	1	2	0-2	.000

- Not counting games against each other, the SEC has posted a 73-60 record in the College World Series since 1990, a 54.9 winning percentage.
- Since 1990, an SEC team has played in 158 of the 344 games in the College World Series, an amazing 46 percent of games. SEC teams played in 12 of the 15 games of the 2004 College World Series and in 8 of the 14 in 2013
- The SEC has sent 10 of its 14 schools to the College World Series since 1990. Texas A&M also advanced three times since 1990 prior to joining SEC.
- The SEC has played 46 games in the "Final Four" of the College World Series since 1990, an average of over 1.5 per year.

SEC FIRST ROUND MAJOR LEAGUE PICKS

Three SEC players were taken in the first round of the 2013 Major League Baseball Amateur Draft, held in June in New York City. Mississippi State's Hunter Renfroe was selected 13th overall by San Diego. Jonathan Crawford of Florida was selected 20th by Detroit, while Arkansas' Ryne Stanek was 27th by Tampa Bay. With those three selections this year, the SEC has now had a first round selection in each year since 1991 and 96 total in the first round during that time.

2014 PRESEASON POLL RESULTS

	Eastern Division
<u>Team</u>	Pts.
1. South Carolina (9) -	86
2. Vanderbilt (5)	82
3. Florida –	69
4. Kentucky –	47
5. Tennessee	39
6. Georgia	38
7. Missouri	24
	Western Division
<u>Team</u>	Western Division Pts.
<u>Team</u> 1. LSU (6)	_
	Pts.
1. LSU (6)	Pts. 84
1. LSU (6) 2. Mississippi State (7)	<u>Pts.</u> 84 83
1. LSU (6) – 2. Mississippi State (7) – 3. Alabama –	Pts. 84 83 58
1. LSU (6) – 2. Mississippi State (7) – 3. Alabama – Texas A&M (1) –	Pts. 84 83 58

SEC Champion: South Carolina (5); LSU (4), Miss. State (4); Vanderbilt (1)

SEC BEGINS 80TH SEASON OF CONFERENCE PLAY

This will mark the 80th season of conference play in the SEC. In 1933, baseball became one of the first sports in which the SEC crowned a champion. The league did not sponsor teams in 1945 and 1946 due to World War II.

The SEC standings below include all regular-season games from 1933-2013, with SEC Tournament games counting in 1993 and 1994.

All-Time SEC Standings								
<u>Team</u>	Years	Games	Won	Lost	<u>Tied</u>	Pct.		
Florida	77	1531	916	613	2	.599		
S. Carolina	22	631	359	271	1	.570		
Alabama	79	1646	914	729	3	.556		
LSU	79	1614	886	726	5	.550		
Miss. State	79	1602	858	743	1	.536		
Auburn	79	1583	839	744	3	.530		
Arkansas	22	618	319	297	0	.516		
Ole Miss	79	1565	749	813	2	.479		
Georgia	79	1582	741	839	2	.469		
Tennessee	71	1473	686	<i>7</i> 91	1	.466		
Texas A&M	1	29	13	16	0	.448		
Kentucky	74	1529	647	876	8	.426		
Vanderbilt	67	1434	581	852	9	.408		
Missouri	1	30	10	20	0	.333		

All-Time Records

Team	Years	Games	Won	Lost	<u>Tied</u>	Pct.
Texas A&M	112	3900	2488	1412	42	.643
Miss. State	123	3920	2457	1435	28	.631
Alabama	120	3976	2463	1490	23	.622
S. Carolina	122	3875	2411	1447	17	.624
Arkansas	91	3271	2000	1265	6	.612
LSU	118	3852	2343	1486	23	.611
Florida	99	3809	2306	1479	24	.609
Auburn	79	3143	1884	1253	6	.600
Ole Miss	113	3464	1979	1465	20	.574
Georgia	126	3759	2117	1619	23	.566
Tennessee	104	3371	1886	1471	14	.562
Vanderbilt	115	3754	2081	1641	32	.559
Kentucky	102	3273	1775	1476	25	.546
Missouri	123	3646	2178	1448	20	.600



FOR IMMEDIATE RELEASE - MAY 27, 2014 SEC ANNOUNCES ANNUAL BASEBALL HONORS

BIRMINGHAM, Ala. -- Kentucky's A.J. Reed was selected 2014 SEC Baseball Player of the Year, Aaron Nola of LSU was named SEC Pitcher of the Year and Florida pitcher Logan Shore was named SEC Freshman of the Year by a vote of the league's 14 head baseball coaches. The coaches also tabbed Florida head coach Kevin O'Sullivan SEC Coach of the Year. Seth Heck of Mississippi State was named SEC Baseball Scholar-Athlete of the Year.

Florida brought home the program's 13th SEC Championship and 22nd Eastern Division title. It was the Gators' first SEC crown since 2011. O'Sullivan's three titles (2010-11-14) match Dave Fuller (1948-75) for the most in school history. The Gators have now won the East four times in O'Sullivan's seven years at the helm (2009-10-11-14).

Coaches were not permitted to vote for their own players. The complete 2014 All-SEC Team follows:

SEC PLAYER OF THE YEAR - A.J. Reed, Kentucky

SEC PITCHER OF THE YEAR - Aaron Nola, LSU

SEC FRESHMAN OF THE YEAR - Logan Shore, Florida

SEC SCHOLAR-ATHLETE OF THE YEAR – Seth Heck, Mississippi State

SEC COACH OF THE YEAR - Kevin O'Sullivan, Florida

FIRST TEAM

1B - Sikes Orvis, Ole Miss

2B - Dansby Swanson, Vanderbilt

3B - Austin Anderson, Ole Miss

SS - Vince Conde, Vanderbilt

C - Taylor Gushue, Florida

OF - Auston Bousfield, Ole Miss

OF - Ka'ai Tom, Kentucky

OF - Christin Stewart, Tennessee

DH/UTL - A.J. Reed, Kentucky

P - Aaron Nola, LSU

P - Logan Shore, Florida

RP - Jacob Lindgren, Mississippi State

SECOND TEAM

1B - Eric Fisher, Arkansas

2B - Brett Pirtle, Mississippi State

3B - Max Kuhn, Kentucky

SS - Alex Bregman, LSU

C - Will Allen, Ole Miss

OF - Ben Moore, Alabama OF - Harrison Bader, Florida

OF Niels Deselve Tesses A CA

OF - Nick Banks, Texas A&M

DH/UTL - Wade Wass, Alabama P - Ross Mitchell, Mississippi State

P - Carson Fulmer, Vanderbilt

RP - Joel Seddon, South Carolina

ALL FRESHMAN TEAM

1B - Peter Alonso, Florida

2B - JaVon Shelby, Kentucky

3B - John Sternagel, Florida

SS – Errol Robinson, Ole Miss

C - Gavin Collins, Mississippi State

OF - Nick Banks, Texas A&M

OF - Bryan Reynolds, Vanderbilt

OF - Andrew Benintendi, Arkansas

DH/UTL - Nick Senzel, Tennessee

P – Logan Shore, Florida

P - Keegan Thompson, Auburn

RP - Thomas Burrows, Alabama

ALL DEFENSIVE TEAM

P - Aaron Nola, LSU;

Carson Fulmer, Vanderbilt

1B - Eric Fisher, Arkansas

2B - Brett Pirtle, Mississippi State

SS - Seth Heck, Mississippi State

3B - Joey Pankake, South Carolina

C - Jake Wise, Arkansas;

Grayson Greiner, South Carolina

OF - Austin Cousino, Kentucky

OF - Tanner English, South Carolina

OF - Andrew Stevenson, LSU



SEC NOTES

Alabama

Aaron Hill

DJ LeMahieu

Brian Wilson

Arizona

Colorado

Los Angeles

* Appears on club's 40-man roster

Added after opening day

2014 HITTING STREAKS As of May 26

Current (min 10)		Zach Arnold, UK	11
Seth Heck, MSU	19	Conor Welton, UG	10
C.T. Bradford, MSU	13		
Dillan Kelly, MIZ	11		
Season (min 10)		Ben Moore, UA	13
Xavier Turner, VU	27	Blake Allemand, AM	12
Austin Bousfield, UM	21	Austin Anderson, UM	12
Auston Bousfield, UM	17	Hunter Cole, UG	12
Austin Cousino, UK	17	Ka'ai Tom, UK	12
Andrew Stevenson, LSU	17	Will Allen, UM	11
Kyle Barrett, UK	16	Alex Bregman, LSU	11
Joey Pankake, SC	16	Grayson Greiner, SC	11
A.J. Reed, UK	16	Anfernee Grier, AU	11
Thomas Bernal, UK	15	Kyle Martin, SC	11
Sikes Orvis, UM	15	Kyle Overstreet, UA	11
Taylor Gushue, UF	14	Brett Pirtle, MSU	11
Brett Pirtle, MSU	14	Christin Stewart, UT	11
Brian Anderson, ARK	13	Damon Haecker, AU	10
Auston Bousfield, UM	13	Braxton Lee, UM	10
Connor Bright, SC	13	Damek Tomscha, AU	10
Cole Lankford, A&M	13	Dansby Swanson, VU	10
Braxton Lee, UM	13	Wade Wass, UA	10
Dansby Swanson, VU	13		
Richie Martin, UF	13		

Non-Conference Record

255-80 (.761) ● As of May 26

	2 2 4 2 2 2	Add E. A. Ad		000
America East	3-0 1.000	Mid-Eastern Ath.	4-1	.800
ACC	13-9 .591	Midwestern Coll.	0-0	.000
Atlantic Sun	16-9 .640	Missouri Valley	6-3	.667
Atlantic 10	6-0 1.000	Mountain West	4-4	.500
American	14-5 .737	Northeast	3-0	1.000
Big East	2-0 1.000	Ohio Valley	26-2	.929
Big Sky	2-1 .667	Pacific-12	6-5	.545
Big South	11-5 .688	Patriot	5-2	.714
Big Ten	9-4 .692	Southern	18-6	.750
Big 12	1-1 .500	Southland	19-3	.864
Big West	3-2 .600	Summit	0-1	.000
Colonial	5-0 1.000	SWAC	24-1	.960
Conference USA	17-10 .630	Sun Belt	21-8	.724
Great West	2-0 1.000	Trans America Ath.	0-0	.000
Horizon	7-0 1.000	West Coast	0-1	.000
Ivy League	6-1 .857	Western Athletic	1-0	1.000
Metro Atlantic Ath.	3-0 1.000	Independents	0-0	.000
Mid-American	8-0 1.000	Non-Division I	0-0	.000
Mid-Continent	0-0 .000			

SEC WEEKLY AWARD WINNERS

		AIIAND II	
Week	Player	Pitcher	Freshman
1	Will Allen, UM	Wil Crowe, SC	Bryan Reynolds, VU
2	A.J. Reed, UK	Aaron Nola, LSU	Wil Crowe, SC
3	Will Maddox, UT	Ross Mitchell, MSU	K. Thompson, AU
	N: 1 6 1 1 1 T	Brett Graves, MO	D. I T. I. 1104
4	Nick Senzel, UT	Aaron Nola, LSU	Robert Tyler, UGA
5	Vince Conde, VU	Ross Mitchell, MSU	Thomas Burrows, UA
6	Micheal Thomas, UK	Trey Killian, ARK	Jared Poche', LSU
7	Grayson Greiner, SC	Keaton Steele, MIZ Jon Keller, UA	Robert Tyler, UG
8	A.J. Reed, UK	Jalen Beeks, ARK Aaron Nola, LSU Chris Oliver, ARK	Hunter Webb, UA
9	Eric Anderson, MO	Justin Kamplain, UM	A.J. Puk, UF
10	Conner Hale, LSU	Logan Salow, UK	Thomas Burrows, UA
11	Auston Bousfield, UM	Aaron Rhodes, UF	Jake Fraley, LSU
12	Casey Turgeon, UF	Ryan Lawlor, UG Ross Mitchell, MSU	Nick Banks, A&M
13	Vince Conde, VU	Robert Tyler, UG	Logan Shore, UF
14	Taylor Gushue, UF	A.J. Reed, UK	J.B. Woodman, UM

ALL-TIME HIGH FROM SEC IN MAJOR LEAGUE BASEBALL

The Southeastern Conference has long been tapped as a resource for the major leagues, dating back as far as the 1800's. According to the records of each of the league's current institutions, 420 former players have spent time in the majors through the end of the 2013 season.

On opening day of the 2014 season, an all-time high 67 former SEC players were listed on MLB opening day 25-man rosters. Florida led the league with eight, while Vanderbilt had seven. Ole Miss and Arkansas had six each. The complete list follows:

Ole Miss

Alabama		Ole Miss	
Alex Avila	Detroit	Aaron Barrett	Washington
Tommy Hunter	Baltimore	Zack Cozart	Cincinnati
Wade LeBlanc	Miami	*Phil Irwin	Pittsburgh
*Kent Matthes	Oakland	Lance Lynn	St. Louis
*Jimmy Nelson	Milwaukee	Drew Pomeranz	Oakland
David Robertson	NY Yankees	Alex Presley	Houston
	Colorado	Seth Smith	
*Josh Rutledge	Colorado	sem smith	San Diego
Arkansas		Mississippi State	
Logan Forsythe	Tampa	Paul Maholm	Los Angeles
Craig Gentry	Oakland	Mitch Moreland	Texas
Dallas Keuchel	Houston	Jonathan Papelbon	Philadelphia
Cliff Lee	Philadelphia	,	
Blake Parker	Chi. Cubs	Missouri	
Drew Smyly	Detroit	Aaron Crow	Kansas City
Diew Sillyly	Detioit	Kyle Gibson	Minnesota
A		,	
Auburn		lan Kinsler	Texas
*Grant Dayton	Miami	Max Scherzer	Detroit
Josh Donaldson	Oakland		
Tim Hudson	San Francisco	South Carolina	
*Hunter Morris	Milwaukee	Jackie Bradley Jr.	Boston
David Ross	Boston	*Sam Dyson	Miami
		Steve Pearce	Baltimore
Florida		Brian Roberts	NY Yankees
Kevin Chapman	Houston	*Michael Roth	Anaheim
Mark Ellis	St. Louis	Justin Smoak	Seattle
Nick Moronde	Anaheim		
Darren O'Day	Baltimore	Tennessee	
Ryan Raburn	Cleveland	J.P. Arencibia	Texas
Steven Rodriguez	LA Dodgers	R.A. Dickey	Toronto
David Ross	Boston	Yan Gomes	Cleveland
Mike Zunino	Seattle		
Mike Zunino	Seattle	Chase Headley	San Diego
Georgia		Luke Hochevar	Kansas City
Gordon Beckham	Chi. White Sox	Texas A&M	
Joshua Fields	Houston	Brandon Hicks	San Francisco
Justin Grimm	Chi. Cubs	Cliff Pennington	Arizona
l ′			
Jeff Keppinger	Chi. White Sox	*Brooks Raley	Minnesota
*Jeff Walters	NY Mets	Justin Ruggiano	Chi. Cubs
Alex Wood	Atlanta	Michael Wacha	St. Louis
Kentucky		Vanderbilt	
Colin Cowgill	Anaheim	Pedro Alvarez	Pittsburgh
*Logan Darnell	Minnesota	Mike Baxter	Los Angeles
Scott Downs	Chi. White Sox	Nick Christiani	Cincinnati
James Paxton	Seattle	Ryan Flaherty	Baltimore
ματίτου Γαλίθη	Scattic	Sonny Gray	Oakland
LSU		Mike Minor	
	Caattla		Atlanta
Charlie Furbush	Seattle	David Price	Tampa Bay
Will Harris	Arizona		



2014 SEC BASEBALL ATTENDANCE BREAKDOWN

2014 SEC ATTENDANCE LEADERS May 26

Year after year, the SEC continues to be the benchmark in paid college baseball attendance. The SEC and its member schools own virtually all regular season, conference tournament, NCAA Regional and Super Regional attendance records. The SEC and one of its institutions have led the NCAA in total and average attendance for the last 15 seasons in a row, and 20 of the last 26 years. In 2007, the SEC drew nearly 1.7 million and averaged for 4,000 per game for first time in history. New records were once again set in 2011 as the league drew over two million for the first time ever, as well as nearly 5,000 per game. An NCAA-record 2,191,785 total fans and 5,181 per game attended regular season games in the SEC last season. That marked the 11th year in a row the SEC has topped the one million mark in attendance, leading the nation once again in that category by a wide margin.

<u>Team</u>	*Home Dates	<u>Total</u>	Average
LSU	35	378,439	10,812
Arkansas	31	255,274	8,234
Mississippi State	31	251,965	8,127
Ole Miss	31	241,766	7,798
South Carolina	37	279,043	7,541
Texas A&M	35	154,217	4,406
Alabama	31	112,436	3,626
Florida	34	111,293	3,273
Auburn	34	107,500	3,161
Vanderbilt	35	93,154	2,661
Tennessee	32	63,419	1,981
Georgia	32	69,780	2,180
Kentucky	27	54,557	2,020
Missouri	23	22,263	967
TOTALS	448	2,195,106	4,900

^{*}Some teams have played doubleheaders at various points of the season, giving them less home dates than they have played actual home games.

TOP HOME CROWDS OF 2014

Date	Matchup	Attendance
April 12	Ole Miss at Mississippi State	*15,586
April 11	Ole Miss at Mississippi State	13,224
Feb. 14	New Orleans at LSU	12,472
April 26	Tennessee at LSU	11,778
March 8	Purdue at LSU	11,601
April 25	Tennessee at LSU	11,571
April 5	Miss. State at LSU	11,417
Feb. 21	Virginia Tech at LSU	11,417
March 22	Georgia at LSU	11,334
May 10	Alabama at LSU	11,286

TOP NEUTRAL SITE CROWDS OF 2014

May 13	Georgia vs. Georgia Tech (Turner Field - Atlanta, Ga.)	21,310
March 25	Florida vs. Florida State (Jacksonville, Fla.)	10,125
March 26	Arkansas vs. MVSU (North Little Rock, Ark.)	8,867
April 22	Mississipp State vs. Ole Miss (Pearl, Miss.)	8,496
March 1	South Carolina vs. Clemson (Greenville, S.C.)	7,182
March 5	Alabama vs. Auburn (Montgomery, Ala.)	6,141

^{*} New NCAA On-Campus All-Time Record

	2013 SEC Baseball Attendance					
<u>Team</u>	*Home Dates	Total	Average			
LSU	43	473,298	11,007			
Arkansas	30	250,055	8,335			
Ole Miss	30	239,909	7,996			
Mississippi State	37	281,840	7,617			
South Carolina	35	260,605	7,445			
Texas A&M	33	149,263	4,523			
Florida	36	126,421	3,511			
Alabama	31	101,137	3,262			
Vanderbilt	41	110,546	2,696			
Auburn	32	85,049	2,657			
Georgia	29	56,267	1,940			
Kentucky	28	53,022	1,893			
Tennessee	26	48,010	1,846			
Missouri	23	18,665	811			
TOTALS	454	2.254.087	4.965			

^{*}Some teams have played doubleheaders at various points of the season, giving them less home dates than they have played actual home games.

TOP HOME CROWDS OF 2013

<u>Date</u>	<u>Matchup</u>	Attendance
April 20	Auburn at Mississippi State	14,562
April 27	South Carolina at LSU	12,727
Feb. 15	Maryland at LSU	12,373
May 17	Ole Miss at LSU	12,193
June 8	Oklahoma at LSU	12,153

2012 SEC Baseball Attendance						
LSU	44	472,391	10,736			
Arkansas	36	286,472	7,957			
South Carolina	39	295,389	7,574			
Ole Miss	32	293,099	7,471			
Mississippi State	33	206,920	6,270			
Florida	39	153,484	3,935			
Alabama	31	107,222	3,458			
Auburn	35	97,994	2,794			
Vanderbilt	33	79,605	2,412			
Georgia	35	71,767	2,050			
Kentucky	33	64,358	1,950			
Tennessee	33	63,084	1,911			
TOTALS *Some teams have	423	2,191,785	5,181			

*Some teams have played doubleheaders at various points of the season, giving them less home dates than they have played actual home games.

TOP HOME CROWDS OF 2012

<u>Date</u>	<u>Matchup</u>	Attendance
June 10	Stony Brook at LSU	11,976
March 31	Arkansas at LSU	11,710
April 28	Georgia at LSU	11,676
April 14	Alabama at LSU	11,505
June 9	Stony Brook at LSU	11,468
Feb. 17	Air Force at LSU	11,376
June 8	Stony Brook at LSU	11,207
March 10	Michigan at LSU	11,204

2014 Division I Baseball Attendance

Compiled by Tami Cutler, Wichita State Athletic Media Relations Phone: (316) 978-5559 • Email: tcutler@goshockers.com

Report #15 — 5/26/14Total

By Average (min. 1,200)

S	chool	Avg.	Total	#		School	Avg.	Total	#
1.	LSU	10,812	378,439	35	1.	LSU	10,812	378,439	35
2.	Arkansas	8,234	255,274	31	2.	South Carolina	7,541	279,043	37
3.	Mississippi State	8,127	251,965	31	3.	Arkansas	8,234	255,274	31
4.	Ole Miss	7,823	242,531	31	4.	Mississippi State	8,127	251,965	31
5.	South Carolina	7,541	279,043	37	5.	Ole Miss	7,823	242,531	31
6.	Texas	5,612	162,769	29	6.	Florida State	5,095	163,069	32
7.	Florida State	5,095	163,069	32	7.	Texas	5,612	162,769	29
8.	Texas A&M	4,406	154,217	35	8.	Texas A&M	4,406	154,217	35
9.	Clemson	4,378	144,500	33	9.	Clemson	4,378	144,500	33
10.	Louisiana-Lafayette	3,806	114,200	30	10.	Alabama	3,643	116,578	32
11.	Alabama	3,643	116,578	32	11.	Virginia	3,604	115,340	32
12.	Virginia	3,604	115,340	32	12.	Louisiana-Lafayette	3,806	114,200	30
13.	Creighton	3,401	71,426	21	13.	Florida	3,273	111,293	34
14.	TCU	3,373	94,454	28	14.	Hawaii	3,140	109,924	35
15.	Florida	3,273	111,293	34	15.	Auburn	3,161	107,500	34
16.	Nebraska	3,241	81,044	25	16.	Vanderbilt	2,765	96,779	35
17.	Auburn	3,161	107,500	34	17.	Arizona	2,520	95,793	38
18.	Hawaii	3,140	109,924	35	18.	Miami, Fla.	2,863	94,511	33
19.	Wichita State	2,924	78,972	27	19.	TCU	3,373	94,454	28
20.	Kansas State	2,916	69,998	24	20.	Arizona State	2,844	85,324	30
21.	Miami, Fla.	2,863	94,511	33	21.	Nebraska	3,241	81,044	25
22.	Arizona State	2,844	85,324	30	22.	Texas Tech	2,416	79,733	33
23.	Oregon State	2,828	65,062	23	23.	Wichita State	2,924	78,972	27
24.	Southern Miss	2,774	74,918	27	24.	Baylor	2,622	78,679	30
25.	Vanderbilt	2,765	96,779	35	25.	Southern Miss	2,774	74,918	27
26.	Baylor	2,622	78,679	30	26.	Creighton	3,401	71,426	21
27.	Indiana	2,572	54,029	21	27.	Kansas State	2,916	69,998	24
28.	Arizona	2,520	95,793	38	28.	Georgia	2,180	69,780	32
29.	Rice	2,512	67,850	27	29.	East Carolina	2,472	69,241	28
30.	East Carolina	2,472	69,241	28	30.	Rice	2,512	67,850	27
31.	Texas Tech	2,416	79,733	33	31.	Oregon State	2,828	65,062	23
32.	Georgia	2,180	69,780	32	32.	Tennessee	1,985	61,550	31
33.	Kentucky	2,020	54,557	27	33.	Cal State Fullerton	1,981	57,459	29
34.	Tennessee	1,985	61,550	31	34.	Kentucky	2,020	54,557	27
35.	Cal State Fullerton	1,981	57,459	29	35.	Tulane	1,874	54,364	29
36.	Tulane	1,874	54,364	29	36.	Indiana	2,572	54,029	21
37.	Oregon	1,660	51,485	31	37.	Louisville	1,489	53,607	36
38.	Stanford	1,646	44,442	27	38.	North Carolina	1,572	53,460	34
39.	North Carolina	1,572	53,460	34	39.	Oregon	1,660	51,485	31
40.	Cal Poly	1,505	45,156	30	40.	Georgia Tech	1,364	49,112	36
41.	Louisville	1,489	53,607	36	41.	UCF	1,424	45,577	32
42.	Texas State	1,473	42,736	29	42.	Cal Poly	1,505	45,156	30
43.	Liberty	1,467	38,142	26	43.	Stanford	1,646	44,442	27
44.	UCF	1,424	45,577	32	44.	Houston	1,345	44,409	33
45.	Fresno State	1,378	38,604	28	45.	Texas State	1,473	42,736	29
46.	Georgia Tech	1,364	49,112	36	46.	Long Beach State	1,350	40,516	30
47.	Long Beach State	1,350	40,516	30	47.	NC State	1,304	40,443	31
48.	Houston	1,345	44,409	33	48.	Georgia Southern	1,210	39,936	33
49.	NC State	1,304	40,443	31	49.	Fresno State	1,378	38,604	28
50.	UNC Wilmington	1,265	36,695	29	50.	Liberty	1,467	38,142	26
51.	South Alabama	1,217	30,427	25	51.	UNC Wilmington	1,265	36,695	2 9
52.	Georgia Southern	1,210	39,936	33	•		,— - =	, =	
	<i>G</i>	, -	, -						



SEC NCAA & COLLEGE WORLD SERIES HISTORY



SEC In The College World Series

Year	School	Finish
1950	Alabama	Sixth
1951	Tennessee	Second
1956	Ole Miss	Third
1964	Ole Miss	Eighth
1967	Auburn	Third
1969	Ole Miss	Fifth
	Miss. State	
1971		Eighth
1972	Ole Miss	Eighth
1976	Auburn	Eighth
1979	Miss. State	Fifth
1981	Miss. State	Sixth
1983	Alabama	Second
1985	Miss. State	Fourth
1986	LSU	Fifth-tie
1987	LSU	Fourth
	Georgia	Seventh-tie
1988	Florida	Fifth-tie
1989	LSU	Fourth
1990	Georgia	First
	LSU	Third-tie
	Miss. State	Fifth-tie
1991	LSU	First
	Florida	Third-tie
1993	LSU	First
1994	Auburn	Seventh-tie
	LSU	Seventh-tie
1995	Tennessee	Third-tie
1996	LSU	First
1550	Florida	Third-tie
	Alabama	Fifth-tie
1007		
1997	LSU	First
	Alabama	Second
	Auburn	Fifth-tie
	Miss. State	Fifth-tie
1998	LSU	Third-tie
	Miss. State	Fifth-tie
	Florida	Seventh-tie
1999	Alabama	Third-tie
2000	LSU	First
2001	Georgia	Seventh-tie
2001	Tennessee	Third-tie
2002	South Carolina	Second
2003	LSU	Seventh-tie
	South Carolina	Fifth-tie
2004	South Carolina	Third-tie
	Georgia	Third-tie
	Arkansas	Seventh-tie
	LSU	Seventh-tie
2005	Florida	Second
	Tennessee	Seventh-tie
2006	Georgia	Seventh-tie
2007	Mississippi State	Seventh-tie
2008	Georgia	Second
2000	LSU	Fifth-tie
2009	LSU	First
2003	Arkansas	Third-tie
2010		First
2010	South Carolina	
	Florida	Seventh-tie
2011	South Carolina	First
	Florida	Second
	Vanderbilt	Third-tie
2012	South Carolina	Second
	Arkansas	Third-tie
	Florida	Seventh-tie
2013	Mississippi State	Second
	Florida	Seventh-tie
		22.0

College World Series Record

(1933-2013)

Team	App.	Won	Lost	Pct.	1st	2nd
*South Carolina	6	23	10	.697	2	2
LSU	16	35	22	.614	6	0
Alabama	5	11	10	.524	0	2
Vanderbilt	1	2	2	.500	0	0
Tennessee	4	8	8	.500	0	1
Georgia	6	10	11	.476	1	1
*Arkansas	3	4	6	.400	0	0
Florida	8	11	17	.393	0	2
Miss. State	9	10	18	.357	0	1
Auburn	4	3	8	.273	0	0
Ole Miss	4	3	8	.273	0	0
TOTALS	63	120	123	.494	9	9

^{*}As SEC Members

Last Appearance/Highest Finish

Team	Last Appearance	Highest Finish
Alabama	1999	Second (1983; 1997)
Arkansas	2012	Second (1979)
Auburn	1997	Third (1967)
Florida	2012	Second (2005; 2011)
Georgia	2008	First (1990)
Kentucky	N/A	N/A
LSU	2013	First (1991; '93; '96; '97; 2000; '09)
Ole Miss	1972	Third (1956)
Miss. State	2013	Second (2013)
South Carolina	2012	First (2010; 2011)
Tennessee	2005	Second (1951)
Vanderbilt	2011	Third (2011)

NCAA Tournament Record

(1933-2013)

Team	App.	Won	Lost	Pct.
LSU	26	132	51	.721
*South Carolina	17	78	34	.696
Georgia	11	48	30	.615
Alabama	23	54	37	.593
Tennessee	10	31	21	.596
Florida	29	85	62	.578
Miss. State	31	85	60	.586
Vanderbilt	12	32	26	.552
Ole Miss	18	44	37	.553
*Arkansas	16	39	35	.527
Auburn	18	42	39	.519
Kentucky	7	12	14	.462
TOTALS	219	684	447	.605

^{*}As SEC Members

^{*}Note: Arkansas and South Carolina totals not counted in SEC totals prior to SEC membership.

2014 NC	AA Tourname	ent Dates
May 30-June 2	Regionals	Campus Sites
June 6-9	Super Regionals	Campus Sites
June 14-25	College World Series	Omaha, Neb.



2014 SEC TOURNAMENT

The Southeastern Conference Baseball Tournament returned for a 17th straight year to The Hoover Met in Hoover, Ala., May 20-25.

The SEC Tournament follows a 12-team single/double elimination tournament that is modeled after the College World Series. The tournament field included the top 12 teams based on conference winning percentage.

The eight teams were seeded 1-12 with the two divisional champions guaranteed the top two seeds.

Tuesday, May 20

Game 1 9:30 a.m. #6 Vanderbilt (3) vs. #11 Tennessee (2) [SPSO] #7 Arkansas (4) vs. #10 Texas A&M (0) [SPSO] Game 2 TBD Game 3 4:30 p.m. #8 Alabama (1) vs. #9 Kentucky (7) [CSS]

Game 4 TBD #5 Mississippi State (5) vs. #12 Georgia (4) [10] [CSS]

Wednesday, May 21

Game 5 9:30 a.m. #3 LSU (11) vs. Vanderbilt (1) [SPSO] Game 6 TBD #2 Ole Miss (1) vs. Arkansas (2) [SPSO] Game 7 4:30 p.m. #1 Florida (2) vs. Kentucky (4) [CSS]

Game 8 TBD #4 South Carolina (0) vs. Mississippi State (12) [CSS]

Thursday, May 22

Game 9 9:30 a.m. Vanderbilt (2) vs. Ole Miss (7) [SPSO] Florida (7) vs. South Carolina (2) [SPSO] Game 10 TBD

Game 11 4:30 p.m. LSU (7) vs. Arkansas (2) [CSS]

Game 12 TBD Kentucky (7) vs. Mississippi State (6) (12] [CSS]

Friday, May 23

Game 13 3:00 p.m. Ole Miss (7) vs. Arkansas (8) [CSS] Game 14 TBD Florida (5) vs. Mississippi State (1) [CSS]

Saturday, May 24

Arkansas (1) vs. LSU (11) [ESPNEWS] Game 15 Noon Game 16 TBD Florida (6) vs. Kentucky (5) [ESPNEWS]

Sunday, May 25

Game 17 3:30 p.m. LSU (2) vs. Florida (0) [ESPN2]

All Times are Central

SEC Tournament Awards

P - Jared Poche', LSU

P - Karsten Whitson, Florida; Aaron Nola, LSU

C - Kade Scivicque, LSU; Gavin Collins, Mississippi State

1B - Tyler Moore, LSU

2B - Conner Hale, LSU

3B - Josh Tobias, Florida; Austin Anderson, Ole Miss

SS - Alex Bregman, LSU

OF - Harrison Bader, Florida

OF - Mark Laird, LSU

OF - C.T. Bradford, Mississippi State

DH - Sean McMullen, LSU

Most Valuable Player: Tyler Moore, LSU

2014 Attendance Figures - Hoover Met

Session 1: 2,935 Session 2: 8,175 Session 3: 5,941 Session 4: 7,526 Session 5: 5,115 Session 6: 8,501 Session 7: 8,790 Session 8: 8,116 Session 9: 10 18

Session 9: 10,188

Total Attendance: 120,386 Average Per Game: 7,082 Average Per Session: 7,715

2013 Attendance Figures - Hoover Met

Session 1: 7,421 Session 2: 5,404 Session 2: 5,404 Session 3: 6,197 Session 4: 5,913 Session 5: 5,705 Session 6: 8,143 Session 7: 11,207 Session 8: 11,963 Session 9: 10,590

Total Attendance: 134,496 (New Record-High) Average Per Game: 7,912 Average Per Session: 8,115

1998 Total Attendance: 87,295 Per Game Average: 6,235

1999 Total Attendance: 98,873 Per Game Average: 7,062

2000 Total Attendance: 85,653 Per Game Average: 6,589 Per Session Average: 6,481

2001 Total Attendance: 85,771 Per Game Average: 6,127 Per Session Average: 6,005

2002 Total Attendance: 124,440 Per Game Average: 8,296 Per Session Average: 8,522

2003 Total Attendance: 122,393 Per Game Average: 9,415 Per Session Average: 9,965

2004 Total Attendance: 75,259 Per Game Average: 5,789 Per Session Average: 5,582

2005 Total Attendance: 119,580 Per Game Average: 8,541 Per Session Average: 8,582

2006 Total Attendance: 108,173 Per Game Average: 7,727 Per Session Average: 7,253

2007 Total Attendance: 87,893 Per Game Average: 6,278 Per Session Average: 6,397

2008 Total Attendance: 124,139 Per Game Average: 8,867 Per Session Average: 8,694

2009 Total Attendance: 86,048 Per Game Average: 6,146 Per Session Average: 6,156

2010 Total Attendance: 126,071 Per Game Average: 9,698 Per Session Average: 9,957

2011 Total Attendance: 97,675 Average Per Game: 6,977 Average Per Session: 6,688

2012 Total Attendance: 129,112 Average Per Game: 7,595 Average Per Session: 8,103



NATIONAL POLLS

End of Regular Season

	Baseball A	America		Collegi	iate Basebal	I
Team	Record	Last Wk	Previous	Rank School	Points	Previous
1. Louisiana-Lafayette	53-7	4-0	2	1.Louisiana-Lafayette (53-7)	494	2
2. Oregon State	42-12	1-2	1	2.Oregon St. (42-12)	492	1
3. Florida	40-21	3-2	7	3.Miami, Fla. (41-17)	489	3
4. Florida State	43-15	2-1	4	4.Virginia (44-13) 5.Cal. Poly (45-10)	488 484	4 5
				6.Indiana (42-13)	482	9
5. Cal Poly	45-10	0-0	5	7.Louisiana St. (44-14-1)	480	1 4
6. Indiana	42-13	4-0	9	8.Florida St. (43-15)	477	6
7. Louisiana State	44-14	4-0	14	9.Texas Christian (42-15)	475	12
8. Virginia	44-13	1-2	3	10.Oklahoma St. (45-16)	473	7
9. Texas Christian	42-15	4-0	13	11.Florida (40-21)	471	11
10. Oklahoma State	45-16	4-2	11	12.Louisville (45-15)	468	10
11. Miami	41-17	1-2	6	13.Washington (39-15-1)	465	8
12. Mississippi	41-18	1-2	10	14.Mississippi (41-18)	463	13
13. Louisville	45-15	2-2	12	15.South Carolina (42-16)	461	15
				16.Houston (44-15)	458	19
14. Washington	39-15	1-2	8	17.Rice (41-18)	457	20
15. Houston	44-15	3-1	16	18.Arizona St. (33-22) 19.Vanderbilt (41-18)	454 452	21 18
16. Rice	41-18	4-1	17	20.Oregon (42-18)	432 449	16
17. Mississippi State	37-22	2-2	18	21.Mississippi St. (37-22)	445	17
18. South Carolina	42-16	0-2	15	22.Cal. St. Fullerton (32-22)	443	_
19. Nebraska	40-19	3-1	20	23.Arkansas (38-23)	440	23
20. Vanderbilt	41-18	1-2	19	24.Nebraska (40-19)	437	24
21. Texas	38-18	2-2	22	25.Pepperdine (39-16)	434	_
22. Kentucky	35-23	3-1	NR	26.Kentucky (35-23)	431	_
23. Pepperdine	39-16	3-0	NR	27.Kennesaw St. (37-21)	428	_
24. Arkansas			NR	28.Georgia Tech. (36-25)	426	_
	38-23	3-2		29.Texas (38-18)	423	28
25. Georgia Tech	36-25	4-1	NR	30.San Diego St. (42-19)	420	_

USA Today/ESPN			NCBWA			
Team	Points	Last	1st Place	Rk. School	Last Week	Previous
1.Louisiana-Lafayette (53-7)	699	2	19	1 Louisiana-Lafayette	53-7	2
2.Oregon State (42-12)	636	1		2 Oregon State	42-12	1
3.Florida State (43-15)	626	5	0	3 Virginia	44-13	3
, ,		3	1	4 LSU	44-14-1	8
4. Virginia (44-13)	614		1	5 Florida State	43-15	6
5.LSU (44-14)	611	8 (Tie)	1	6 Cal Poly	45-10	4
6.Cal Poly (45-10)	583	4	0	7 Oklahoma State	45-16	7
7.Oklahoma State (45-16)	506	8 (Tie)	0	8 Louisville	45-15	5 12
8.Florida (40-21)	495	12	0	9 Houston 10 Florida	44-15 40-21	12 14
9.Louisville (45-15)	430	7	0	11 Indiana	42-13	1 4 18
10.TCU (42-15)	423	19	0	12 South Carolina	42-16	9
11.Indiana (42-13)	413	18	0	13 Vanderbilt	1-18	10
12.Rice (41-18)	378	16	0	14 Miami (Fla.)	41-17	11
13.South Carolina (42-16)	373	6	0	15 Rice	41-18	17
14.Vanderbilt (41-18)	364	10	0	16 TCU	42-15	20
15.Houston (44-15)	342	17		17 Ole Miss	41-18	16
, ,			0	18 Washington	39-15-1	13
16.Miami (Fla.) (41-17)	340	11	0	19 Oregon	42-18	15
17.Ole Miss (41-18)	281	14	0	20 Texas	38-18	19
18.Oregon (42-18)	273	15	0	21 Nebraska	40-19	24
19.Washington (39-15-1)	271	13	0	22 Mississippi State	37-22	21
20.Texas (38-18)	187	20	0	23 Texas Tech	40-18	22
21. Mississippi State (37-22)	123	22	0	24 Pepperdine	39-16	29
22.Nebraska (40-19)	114	23	0	25 Sam Houston State	41-17	23
23.Texas Tech (40-18)	79	21	0	26 Clemson	36-23	26
24.Pepperdine (39-16)	50	not ranked	0	27 Arkansas	8-23	27
			-	28 Dallas Baptist	40-19	30 35
25.Kentucky (35-23)	39	not ranked	U	29 Alabama	34-22	25 ND
				30 San Diego State	42-19	NR

2014 SOUTHEASTERN CONFERENCE BASEBALL SEC IN THE WEEK-BY-WEEK POLLS

AUBURN

FLORIDA

GEORGIA

ARKANSAS

ALABAMA

	ALABAWA	AKKANSAS	AUBUKN	PA (OD IDDW/NODWA	DAVODIDOWNODWA
D	BA/CB/BBW/NCBWA	BA/CB/BBW/NCBWA	BA/CB/BBW/NCBWA	BA/CB/BBW/NCBWA	BA/CB/BBW/NCBWA
Preseason	21/29//27	25///26		23/16/20/21	
Week 1	21/28//27	25///25		23/16/20/20	
Week 2	21//28	24 27 22		25/21/20/23	
Week 3		27 24 27			
Week 4					
Week 5	/28//28		/29//		
Week 6	//30		21/20//25		
Week 7	15/15/21/21		27	13/12/20/19	
Week 8	10/9/16/16			15/13/25/24	
Week 9	8/8/19/17			9/12/18/18	
Week 10	8/8/18/17	24/25//		6/9/12/14	
Week 11	12/16/20/20			5/8/12/14	
Week 12	19/20/22/23			4/4/8/11	
Week 13	19/22/22/22			8/10/13/14	
Week 14	24//25/25	23 27		7/11/12/14	
Week 15	29	24/23//27		3/11/8/10	
Final	29	24/23//27		3/11/0/10	
FIIIdi					
	KENTUCKY	LSU	OLE MISS	MISS. STATE	MISSOURI
	BA/CB/BBW/NCBWA	BA/CB/BBW/NCBWA	BA/CB/BBW/NCBWA	BA/CB/BBW/NCBWA	BA/CB/BBW/NCBWA
Preseason		9/3/2/6	/30//32	8/2/4/4	
Week 1	30	8/3/2/5	/26//26	7/2/4/7	
Week 2	-30	7/1/2/3	/18//24	18/18/4/15	
Week 3	23/23/22/22				
		9/4/7/7	25/18/15/17	12/14/10/12	
Week 4	20/21/21/21	8/3/6/6	21/16/12/14	24/23/19/20	
Week 5	27	8/7/6/6	20/16/14/15	21/24/19/18	
Week 6	19/17/19/21	8/6/4/3	13/12/9/12	16/16/16/15	
Week 7	22/21/19/22	20/16/9/10	23/20/16/18	9/10/12/13	
Week 8	12/18/15/17	16/15/8/8	19/17/13/14	17/21/21/19	
Week 9	19//22/24	12/14/7/8	13/13/10/12	24/22//22	
Week 10	17/21/23/22	9/21/23/22	16/20/13/18	20/20/22/21	
Week 11	25///27	8/9/6/5	11/10/16/15	28 23 23	
Week 12		15/15/6/8	11/13/14/16	21/18/21/21	
Week 13		15/15/10/8	11/13/14/16	20/16/21/21	
Week 14		14/14/8/8	10/13/14/16	18/17/22/21	
Week 15	22/26/25/	7/11/5/4	12/14/17/17	17/21/21/22	
Final	, ., .,				
	S. CAROLINA	TENNESSEE	TEXAS A&M	VANDERBILT	
	BA/CB/BBW/NCBWA	BA/CB/BBW/NCBWA	BA/CB/BBW/NCBWA	BA/CB/BBW/NCBWA	
Preseaon	7/14/14/12		24/25//23	10/9/8/10	
Week 1					
	5/10/14/9		24/24//21	9/8/8/6	
Week 2	3/5/14/6		23/23//18	8/4/8	
Week 3	3/1/1/3	/19/21/	25	8/6/4/6	
Week 4	1/1/1/1	22/17/17/26	27 23	7/4/3/5	
Week 5	1/1/2/2	18/14/14/21		6/3/3/5	
Week 6	2/2/3/4	22/21/21/23	22	7/5/5/6	
Week 7	2/1/3/2	28		7/5/4	
Week 8	5/4/4/4	23 27		11/10/7/7	
Week 9	11/15/6/6	29		18/16/12/11	
Week 10	11/18/8/8			25/26/14/15	
Week 11	9/14/7/7			20/25/9/11	
Week 12	17/19/11/12		20//	18/17/10/10	
Week 13	17/17/8/9			18/14/9/10	
Week 14	15/15/6/9			19/18/10/10	
				20/19/14/13	
Week 15	18/15/13/12			/11/19/14/13	

2014 SEC BASEBALL SCHEDULE

Date Team	1 March 14-16	2 March 21-23	3 March 28-30	4 April 4-6	5 April 11-13	6 April 18-20	7 April 25-27	8 May 2-4	9 May 9-11	10 May 15-17
ALABAMA	UK	@ARK	UM	@TAM	AU	@UT	@USC	UF	@LSU	MSU
	W, 2-1	L, 1-2	W, 3-0	W, 2-1	W, 2-1	W, 2-1	L, 1-2	W, 3-0	T, 1-1	L, 1-2
ARKANSAS	@UF	ALA	@MSU	USC	@LSU	VU	AU	@UM	TAM	@MZ
	L, 1-2	W, 2-1	L, 1-2	W, 2-1	L, 1-2	W, 2-1	L, 1-2	L, 1-2	W, 2-1	W, 3-0
AUBURN	TAM	@UT	MZ	@UM	@ALA	USC	@ARK	MSU	@UK	LSU
	W, 2-1	W, 2-1	L, 1-2	L, 0-3	L, 1-2	L, 1-2	W, 2-1	L, 0-3	L, 1-2	L, 0-3
FLORIDA	ARK	@TAM	LSU	@UK	@USC	UG	MZ	@ALA	VU	@UT
	W, 2-1	L, 1-2	W, 3-0	L, 1-2	W, 2-1	W, 3-0	W, 3-0	W, 3-0	L, 1-2	W, 2-1
GEORGIA	MSU	@LSU	TAM	@MZ	UT	@UF	@VU	USC	@UM	UK
	L, 1-2	L, 0-2-1	W, 2-1	W, 2-1	W, 2-1	L, 0-3	L, 0-3	W, 2-1	L, 1-2	L, 1-2
KENTUCKY	@ALA	USC	@VU	UF	MZ	@TAM	UM	@UT	AU	@UG
	L, 1-2	W, 2-1	L, 1-2	W, 2-1	L, 1-2	W, 2-1	L, 0-3	L, 1-2	W, 2-1	W, 2-1
LSU	@VU	UG	@UF	MSU	ARK	@UM	UT	@TAM	ALA	@AU
	L, 1-2	W, 2-0-1	L, 0-3	W, 3-0	W, 2-1	W, 2-1	W, 2-1	L, 1-2	T, 1-1	W, 3-0
OLE MISS	@USC	MZ	@ALA	AU	@MSU	LSU	@UK	ARK	UG	@TAM
	L, 1-2	W, 3-0	L, 0-3	W, 3-0	W, 2-1	L, 1-2	W, 3-0	W, 2-1	W, 2-1	W, 2-1
MISSISSIPPI	@UG	VU	ARK	@LSU	UM	@MZ	TAM	@AU	UT	@ALA
STATE	W, 2-1	W, 2-1	W, 2-1	L, 0-3	L, 1-2	W, 3-0	L, 1-2	W, 3-0	W, 2-1	W, 2-1
MISSOURI	UT	@UM	@AU	UG	@UK	MSU	@UF	VU	@USC	ARK
	L, 1-2	L, 0-3	W, 2-1	L, 1-2	W, 2-1	L, 0-3	L, 0-3	L, 0-3	L, 0-3	L, 0-3
SOUTH	UM	@UK	UT	@ARK	UF	@AU	ALA	@UG	MZ	@VU
CAROLINA	W, 2-1	L, 1-2	W, 3-0	L, 1-2	L, 1-2	W, 2-1	W, 2-1	L, 1-2	W, 3-0	W, 2-1
TENNESSEE	@MZ	AU	@USC	VU	@UG	ALA	@LSU	UK	@MSU	UF
	W, 2-1	L, 1-2	L, 0-3	W, 2-1	L, 1-2	L, 1-2	L, 1-2	W, 2-1	L, 1-2	L, 1-2
TEXAS A&M	@AU	UF	@UG	ALA	@VU	UK	@MSU	LSU	@ARK	UM
	L, 1-2	W, 2-1	L, 1-2	L, 1-2	W, 2-1	L, 1-2	W, 2-1	W, 2-1	L, 1-2	L, 1-2
VANDERBILT	LSU	@MSU	UK	@UT	TAM	@ARK	UG	@MZ	@UF	USC
	W, 2-1	L, 1-2	W, 2-1	L, 1-2	L, 1-2	L, 1-2	W, 3-0	W, 3-0	W, 2-1	L, 1-2

2014 SEC BASEBALL TOURNAMENT • MAY 20-25 • HOOVER, ALA.

ALABAMA 2014 SCHEDULE

FEE	RUARY	
14	SAINT LOUIS	L, 1-2
15	SAINT LOUIS	W, 4-3
16	SAINT LOUIS	W, 9-3
21	STEPHEN F. AUSTIN	L, 1-2 (13)
22	STEPHEN F. AUSTIN	W, 8-0
23	STEPHEN F. AUSTIN	W, 3-2 (10)
26	at Southern Mississippi	L, 1-2
28	at Louisiana	L, 0-2

MA	RCH	
1	at Louisiana	L, 0-6
2	at Louisiana	W, 12-6
5	vs. Auburn (1)	W, 4-3
7	MISSISSIPPI VALLEY STATE	W, 8-0
8	MISSISSIPPI VALLEY STATE	W, 7-0
9	MISSISSIPPI VALLEY STATE	W, 3-0
11	SAMFORD	W, 12-1
14	KENTUCKY*	W, 3-0
15	KENTUCKY*	L, 2-7
16	KENTUCKY*	W, 5-3 (10)
18	ALCORN STATE	W, 17-3
19	ALCORN STATE	W, 12-0
21	at Arkansas*	W, 17-9
22	at Arkansas*	L, 1-2
23	at Arkansas*	L, 0-1
25	vs. Troy (2)	W, 10-5
28	MISSISSIPPI*	W, 7-6
29	MISSISSIPPI*	W, 6-5 (10)
30	MISSISSIPPI*	W, 3-1

API	RIL	
1	LOUISIANA-MONROE	W, 3-2
4	at Texas A&M*	W, 5-1
5	at Texas A&M*	L, 8-13
6	at Texas A&M*	W, 6-4
8	UAB	L, 1-2
11	AUBURN*	L, 1-2
12	AUBURN*	W, 4-1
13	AUBURN*	W, 4-3
15	JACKSON STATE	W, 8-1
16	vs. UAB (3)	W, 5-2
18	at Tennessee*	W, 8-5
19	at Tennessee*	W, 7-6
20	at Tennessee*	L, 9-10
22	SOUTHERN MISSISSIPPI	L, 3-6
25	at South Carolina*	L, 3-9
26	at South Carolina*	W, 2-1
27	at South Carolina*	L, 3-9
29	at Samford	W, 9-5

MAY		
2	FLORIDA*	L, 3-7
3	FLORIDA*	L, 3-4
4	FLORIDA*	L, 3-13
6	JACKSONVILLE STATE	W, 6-1
9	at LSU*	L, 0-2
10	at LSU*	W, 5-1
11	at LSU*	Canceled
13	at Jacksonville State	W, 15-10
15	MISSISSIPPI STATE*	L, 4-9
16	MISSISSIPPI STATE*	L, 0-1
17	MISSISSIPPI STATE*	W, 2-1
20-25	SEC Tournament (Hoover, Ala.) (4)	TBA

- *SEC Game Home Games in BOLD CAPS
- (1) Capital City Classic (Riverwalk Stadium, Montgomery, Ala.)
- (2) Vince J. Whibbs Jr. Community Maritime Park (Pensacola, Fla.)
- (3) Regions Field (Birmingham, Ala.)
- (4) SEC Baseball Tournament (Hoover Metropolitan Stadium, Hoover, Ala.)
- **All Times Listed are Central Time**

ARKANSAS 2014 SCHEDULE

FEB	RUARY	
14	APPALACHIAN STATE	W, 12-2
15	APPALACHIAN STATE	W, 7-6
16	APPALACHIAN STATE	W, 8-3
21	EASTERN ILLINOIS	W, 6-2
22	EASTERN ILLINOIS	W, 8-3
23	EASTERN ILLINOIS	W, 8-3
28	SOUTH ALABAMA	W, 12-1
MAR	СН	
1	SOUTH ALABAMA	L, 1-2
2	SOUTH ALABAMA	L, 3-5
3	IPFW	CANCELED
7	San Francisco-!	L, 1-2
8	Tulane-!	W, 4-0
9	California-! (DH)	L, 3-4
1.4	at Florida*	L, 1-2
14 15	at Florida*	L, 1-2 L, 0-1
16	at Florida*	W, 9-3
18	GRAMBLING STATE	W, 4-3
19	GRAMBLING STATE	W, 8-0
21	ALABAMA*	L, 9-17
22	ALABAMA*	W, 2-1
23	ALABAMA*	W, 1-0
25	MISSISSIPPI VALLEY STATE	W, 6-0
	MISSISSIPPI VALLEY STATE	W, 6-0
26	vs. Mississippi Valley State-%	W, 3-0
28	at Mississippi State*	W, 4-0
29	at Mississippi State*	L, 1-5
30	at Mississippi State*	L, 1-5
APR	IL .	
1	NEBRASKA	W, 4-3
2	NEBRASKA	L, 4-6
3	SOUTH CAROLINA*	L, 1-2
4 5	SOUTH CAROLINA* SOUTH CAROLINA*	W, 4-1 W, 7-0
8	UNLV	L, 7-10
9	UNLV	W, 9-2
11	at LSU*	L, 3-5
12	at LSU*	L, 4-5
13	at LSU*	W, 10-4
15	STEPHEN F. AUSTIN	W, 7-2
18	VANDERBILT*	W, 6-2
19	VANDERBILT*	L, 1-2 (10)
20	VANDERBILT*	W, 3-1
22	NORTHWESTERN STATE	W, 8-1
23	NORTHWESTERN STATE	W, 15-3
25	AUBURN*	L, 1-2
26 27	AUBURN* AUBURN*	W, 4-3 (10)
29	at Missouri State	L, 2-7 W, 4-1
		, . 1
MAY		1.00
2 3	at Ole Miss* at Ole Miss*	L, 2-3 L, 4-7
4	at Ole Miss*	L, 4-7 W, 11-1
	GI OIC /11/03	•
9	TEXAS A&M*	W. 3-2
9 10	TEXAS A&M* TEXAS A&M*	W, 3-2 W, 7-3
		W, 3-2 W, 7-3 L, 5-6 (10)
10	TEXAS A&M*	W, 7-3
10 11	TEXAS A&M* TEXAS A&M*	W, 7-3 L, 5-6 (10) W, 9-4 W, 4-0
10 11 15 16 17	TEXAS A&M* TEXAS A&M* at Missouri* at Missouri* at Missouri*	W, 7-3 L, 5-6 (10) W, 9-4 W, 4-0 W, 7-5 (11)
10 11 15 16	TEXAS A&M* TEXAS A&M* at Missouri* at Missouri*	W, 7-3 L, 5-6 (10) W, 9-4 W, 4-0

^{*}SEC Game • Home Games in BOLD CAPS

^{! -} Cal Baseball Classic (Berkeley, Calif.)

^{% –} Game played at Dickey-Stephens Park, North

AUBURN 2014 SCHEDULE

FE	RUARY	
14	vs. Indiana State (1)	W, 4-0
15	vs. Ohio State (1)	L, 0-1
16	vs. Connecticut (1)	W, 7-3
19	ALABAMA STATE	L, 3-9
21	ARKANSAS-PINE BLUFF (2)	W, 2-1
22	CALIFORNIA (2)	L, 0-5
23	EAST TENNESSEE STATE (2)	L, 2-3 (10)
25	ALABAMA A&M	W, 7-3
28	PRESBYTERIAN	L, 6-10

MA	RCH	
1	PRESBYTERIAN	W, 3-0
2	PRESBYTERIAN	W, 12-5
5	Alabama (3)	L, 3-4
7	MERCER	W, 9-5
8	MERCER	W, 4-1
9	MERCER	W, 6-5
11	at Kennesaw State	W, 6-1
12	ALABAMA STATE	W, 6-5
14	TEXAS A&M*	W, 4-0
15	TEXAS A&M*	W, 5-2
16	TEXAS A&M*	L, 0-9
18	COPPIN STATE	W, 10-0
19	COPPIN STATE	W, 13-2
21	at Tennessee*	W, 3-2
22	at Tennessee* (TV: CSS)	W, 4-2
23	at Tennessee*	L, 6-8
25	KENNESAW STATE	W, 10-5
27	MISSOURI* (TV: ESPNU)	L, 3-4
28	MISSOURI*	L, 2-4
29	MISSOURI* (TV: FSN)	W, 7-3

AP	RIL	
1	SAMFORD	L, 1-8
4	at Ole Miss*	L, 5-8 (13)
5	at Ole Miss*	L, 0-6
6	at Ole Miss* (TV: CSS)	L, 1-5
8	TROY	W, 6-0
11	at Alabama*	W, 2-1
12	at Alabama*	L, 1-4
13	at Alabama*	L, 3-4
15	at Samford	L, 6-7
18	SOUTH CAROLINA*	W, 4-2
19	SOUTH CAROLINA* (TV: CBS SN)	L, 2-3
20	SOUTH CAROLINA* (TV: CSS)	L, 3-4
22	SOUTH ALABAMA	W, 6-1
25	at Arkansas*	W, 2-1
26	at Arkansas*	L, 3-4 (10)
27	at Arkansas*	W, 7-2

MA	Y	
2	MISSISSIPPI STATE*	L, 0-3
3	MISSISSIPPI STATE*	L, 0-3
4	MISSISSIPPI STATE* (TV: CSS)	L, 1-12
6	BETHUNE-COOKMAN	W, 9-1
9	at Kentucky*	L, 3-6
10	at Kentucky*	W, 8-1
11	at Kentucky*	L, 5-6 (10)
13	UAB	W, 6-5
15	LSU*	L, 0-10
16	LSU*	L, 3-11
17	LSU* (TV: FSN)	L, 1-8

- *SEC Game Home Games in BOLD CAPS
- (1) Snowbird Classic (Port Charlotte, Fla.)
- (2) Tiger Classic (Auburn, Ala.)
- (3) Capital City Classic (Montgomery, Ala.)

FLORIDA 2014 SCHEDULE

FEB	RUARY	
14	MARYLAND	W, 4-0
15	MARYLAND	L, 7-9
16	MARYLAND	W, 8-5
18	UCF	W, 5-1
19	NORTH FLORIDA	W, 8-7
21	at Miami (FL)	L, 4-6
22	at Miami (FL)	L, 2-5
23	at Miami (FL)	W, 6-4
27	FLORIDA GULF COAST	L, 1-2
28	ILLINOIS	L, 0-6
MAI		W 4.0
1 2	FLORIDA GULF COAST ILLINOIS	W, 4-0
4	vs. Southern Miss (1)	L, 1-5 W, 4-2
7	CONNECTICUT	W, 1-0 (11)
8	CONNECTICUT	W, 2-1 (10)
9	CONNECTICUT	W, 6-5 (10)
12	ILLINOIS STATE	W, 13-5
14	ARKANSAS*	W, 2-1
15	ARKANSAS*	W, 1-0
16	ARKANSAS*	L, 3-9
18	FLORIDA STATE	W, 3-1
21	at Texas A&M*	W, 5-3 (11)
22	at Texas A&M*	L, 4-5
23	at Texas A&M*	L, 3-4 (11)
25	vs. Florida State (2)	W, 4-1
28	LSU*	W, 2-1
29 30	LSU* LSU*	W, 6-2 W, 11-7
		VV, 11-7
APR	(IL	
		1 4 5 (11)
1	FLORIDA ATLANTIC	L, 4-5 (11)
1 4	FLORIDA ATLANTIC at Kentucky*	L, 1-17
1	FLORIDA ATLANTIC at Kentucky* at Kentucky*	L, 1-17 W, 11-10
1 4 5	FLORIDA ATLANTIC at Kentucky*	L, 1-17
1 4 5 6	FLORIDA ATLANTIC at Kentucky* at Kentucky* at Kentucky*	L, 1-17 W, 11-10 L, 8-9
1 4 5 6 8	FLORIDA ATLANTIC at Kentucky* at Kentucky* at Kentucky* at Florida State	L, 1-17 W, 11-10 L, 8-9 W, 8-0
1 4 5 6 8 11	at Kentucky* at Kentucky* at Kentucky* at Kentucky* at Florida State at South Carolina* at South Carolina* at South Carolina*	L, 1-17 W, 11-10 L, 8-9 W, 8-0 L, 1-4 W, 4-3 (13) W, 6-5
1 4 5 6 8 11 12 13 15	at Kentucky* at Kentucky* at Kentucky* at Kentucky* at Florida State at South Carolina* at South Carolina* at South Carolina* vs. Florida Gulf Coast (3)	L, 1-17 W, 11-10 L, 8-9 W, 8-0 L, 1-4 W, 4-3 (13) W, 6-5 W, 7-1
1 4 5 6 8 11 12 13 15 18	at Kentucky* at Kentucky* at Kentucky* at Kentucky* at Florida State at South Carolina* at South Carolina* at South Carolina* vs. Florida Gulf Coast (3) GEORGIA*	L, 1-17 W, 11-10 L, 8-9 W, 8-0 L, 1-4 W, 4-3 (13) W, 6-5 W, 7-1 W, 3-2
1 4 5 6 8 11 12 13 15 18	at Kentucky* at Kentucky* at Kentucky* at Kentucky* at Florida State at South Carolina* at South Carolina* at South Carolina* vs. Florida Gulf Coast (3) GEORGIA* GEORGIA*	L, 1-17 W, 11-10 L, 8-9 W, 8-0 L, 1-4 W, 4-3 (13) W, 6-5 W, 7-1 W, 3-2 W, 8-1
1 4 5 6 8 11 12 13 15 18 19 20	at Kentucky* at Kentucky* at Kentucky* at Kentucky* at Florida State at South Carolina* at South Carolina* at South Carolina* vs. Florida Gulf Coast (3) GEORGIA* GEORGIA* GEORGIA*	L, 1-17 W, 11-10 L, 8-9 W, 8-0 L, 1-4 W, 4-3 (13) W, 6-5 W, 7-1 W, 3-2 W, 8-1 W, 10-3
1 4 5 6 8 11 12 13 15 18 19 20 22	at Kentucky* at Kentucky* at Kentucky* at Kentucky* at Florida State at South Carolina* at South Carolina* at South Carolina* vs. Florida Gulf Coast (3) GEORGIA* GEORGIA* GEORGIA* JACKSONVILLE	L, 1-17 W, 11-10 L, 8-9 W, 8-0 L, 1-4 W, 4-3 (13) W, 6-5 W, 7-1 W, 3-2 W, 8-1 W, 10-3 L, 1-3
1 4 5 6 8 11 12 13 15 18 19 20 22 23	rtorida Atlantic at Kentucky* at Kentucky* at Kentucky* at Florida State at South Carolina* at South Carolina* at South Carolina* vs. Florida Gulf Coast (3) GEORGIA* GEORGIA* GEORGIA* JACKSONVILLE FLORIDA A&M	L, 1-17 W, 11-10 L, 8-9 W, 8-0 L, 1-4 W, 4-3 (13) W, 6-5 W, 7-1 W, 3-2 W, 8-1 W, 10-3 L, 1-3 L, 3-4
1 4 5 6 8 11 12 13 15 18 19 20 22 23 25	rtorida Atlantic at Kentucky* at Kentucky* at Kentucky* at Florida State at South Carolina* at South Carolina* at South Carolina* vs. Florida Gulf Coast (3) GEORGIA* GEORGIA* GEORGIA* JACKSONVILLE FLORIDA A&M MISSOURI*	L, 1-17 W, 11-10 L, 8-9 W, 8-0 L, 1-4 W, 4-3 (13) W, 6-5 W, 7-1 W, 3-2 W, 8-1 W, 10-3 L, 1-3 L, 3-4 W, 7-1
1 4 5 6 8 11 12 13 15 18 19 20 22 23	rtorida Atlantic at Kentucky* at Kentucky* at Kentucky* at Florida State at South Carolina* at South Carolina* at South Carolina* vs. Florida Gulf Coast (3) GEORGIA* GEORGIA* GEORGIA* JACKSONVILLE FLORIDA A&M	L, 1-17 W, 11-10 L, 8-9 W, 8-0 L, 1-4 W, 4-3 (13) W, 6-5 W, 7-1 W, 3-2 W, 8-1 W, 10-3 L, 1-3 L, 3-4
1 4 5 6 8 11 12 13 15 18 19 20 22 23 25 26	at Kentucky* at Kentucky* at Kentucky* at Kentucky* at Florida State at South Carolina* at Carolin	L, 1-17 W, 11-10 L, 8-9 W, 8-0 L, 1-4 W, 4-3 (13) W, 6-5 W, 7-1 W, 3-2 W, 8-1 W, 10-3 L, 1-3 L, 3-4 W, 7-1 W, 5-0
1 4 5 6 8 11 12 13 15 18 19 20 22 23 25 26 27	at Kentucky* at Kentucky* at Kentucky* at Kentucky* at Florida State at South Carolina* at Carolin	L, 1-17 W, 11-10 L, 8-9 W, 8-0 L, 1-4 W, 4-3 (13) W, 6-5 W, 7-1 W, 3-2 W, 8-1 W, 10-3 L, 1-3 L, 3-4 W, 7-1 W, 5-0
1 4 5 6 8 11 12 13 15 18 19 20 22 23 25 26 27	at Kentucky* at Kentucky* at Kentucky* at Kentucky* at Florida State at South Carolina* at South Carolina* at South Carolina* vs. Florida Gulf Coast (3) GEORGIA* GEORGIA* GEORGIA* JACKSONVILLE FLORIDA A&M MISSOURI* MISSOURI* MISSOURI*	L, 1-17 W, 11-10 L, 8-9 W, 8-0 L, 1-4 W, 4-3 (13) W, 6-5 W, 7-1 W, 3-2 W, 8-1 W, 10-3 L, 1-3 L, 3-4 W, 7-1 W, 5-0 W, 6-5 (10)
1 4 5 6 8 11 12 13 15 18 19 20 22 23 25 26 27	at Kentucky* at Kentucky* at Kentucky* at Kentucky* at Florida State at South Carolina* at South Carolina* at South Carolina* at South Carolina* ys. Florida Gulf Coast (3) GEORGIA* GEORGIA* GEORGIA* JACKSONVILLE FLORIDA A&M MISSOURI* MISSOURI* MISSOURI* MISSOURI* MISSOURI* At Alabama*	L, 1-17 W, 11-10 L, 8-9 W, 8-0 L, 1-4 W, 4-3 (13) W, 6-5 W, 7-1 W, 3-2 W, 8-1 W, 10-3 L, 1-3 L, 3-4 W, 7-1 W, 5-0 W, 6-5 (10)
1 4 5 6 8 11 12 13 15 18 19 20 22 23 25 26 27	at Kentucky* at Kentucky* at Kentucky* at Kentucky* at Florida State at South Carolina* ys. Florida Gulf Coast (3) GEORGIA* GEORGIA* GEORGIA* JACKSONVILLE FLORIDA A&M MISSOURI* MISSOURI* MISSOURI* At Alabama* at Alabama*	L, 1-17 W, 11-10 L, 8-9 W, 8-0 L, 1-4 W, 4-3 (13) W, 6-5 W, 7-1 W, 3-2 W, 8-1 W, 10-3 L, 1-3 L, 3-4 W, 7-1 W, 5-0 W, 6-5 (10) W, 7-3 W, 4-3
1 4 5 6 8 11 12 13 15 18 19 20 22 23 25 26 27 MAY 2 3 4 6 8	at Kentucky* at Kentucky* at Kentucky* at Kentucky* at Florida State at South Carolina* ys. Florida Gulf Coast (3) GEORGIA* GEORGIA* GEORGIA* JACKSONVILLE FLORIDA A&M MISSOURI* MISSOURI* MISSOURI* at Alabama* at Alabama* at Alabama* at Alabama* MERCER VANDERBILT*	L, 1-17 W, 11-10 L, 8-9 W, 8-0 L, 1-4 W, 4-3 (13) W, 6-5 W, 7-1 W, 3-2 W, 8-1 W, 10-3 L, 1-3 L, 3-4 W, 7-1 W, 5-0 W, 6-5 (10) W, 7-3 W, 4-3 W, 13-3 L, 2-4 W, 1-0
1 4 5 6 8 11 12 13 15 18 19 20 22 23 25 26 27 MAY 2 3 4 6 8 9	at Kentucky* at Kentucky* at Kentucky* at Kentucky* at Florida State at South Carolina* ys. Florida Gulf Coast (3) GEORGIA* GEORGIA* GEORGIA* JACKSONVILLE FLORIDA A&M MISSOURI* MISSOURI* MISSOURI* at Alabama* at Alabama* at Alabama* at Alabama* ALABAMA* MERCER VANDERBILT*	L, 1-17 W, 11-10 L, 8-9 W, 8-0 L, 1-4 W, 4-3 (13) W, 6-5 W, 7-1 W, 3-2 W, 8-1 W, 10-3 L, 1-3 L, 3-4 W, 7-1 W, 5-0 W, 6-5 (10) W, 7-3 W, 4-3 W, 13-3 L, 2-4 W, 1-0 L, 0-3
1 4 5 6 8 11 12 13 15 18 19 20 22 23 25 26 27 MAY 2 3 4 6 8 9	TLORIDA ATLANTIC at Kentucky* at Kentucky* at Kentucky* at Florida State at South Carolina* ys. Florida Gulf Coast (3) GEORGIA* GEORGIA* GEORGIA* JACKSONVILLE FLORIDA A&M MISSOURI* MISSOURI* MISSOURI* at Alabama* at Alabama* at Alabama* at Alabama* ANARCER VANDERBILT* VANDERBILT*	L, 1-17 W, 11-10 L, 8-9 W, 8-0 L, 1-4 W, 4-3 (13) W, 6-5 W, 7-1 W, 3-2 W, 8-1 W, 10-3 L, 1-3 L, 3-4 W, 7-1 W, 5-0 W, 6-5 (10) W, 7-3 W, 4-3 W, 13-3 L, 2-4 W, 1-0 L, 0-3 L, 2-16
1 4 5 6 8 11 12 13 15 18 19 20 22 23 25 26 27 MAY 2 3 4 6 8 9 10 13	TLORIDA ATLANTIC at Kentucky* at Kentucky* at Kentucky* at Florida State at South Carolina* at Alabama*	L, 1-17 W, 11-10 L, 8-9 W, 8-0 L, 1-4 W, 4-3 (13) W, 6-5 W, 7-1 W, 3-2 W, 8-1 W, 10-3 L, 1-3 L, 3-4 W, 7-1 W, 5-0 W, 6-5 (10) W, 7-3 W, 4-3 W, 13-3 L, 2-4 W, 1-0 L, 0-3 L, 2-16 W, 8-2
1 4 5 6 8 11 12 13 15 18 19 20 22 23 25 26 27 MAY 2 3 4 6 8 9 10 13 15	rtorida atlantic at Kentucky* at Kentucky* at Kentucky* at Florida State at South Carolina* at GEORGIA* GEORGIA* GEORGIA* JACKSONVILLE FLORIDA A&M MISSOURI* MISSOURI* MISSOURI* at Alabama*	L, 1-17 W, 11-10 L, 8-9 W, 8-0 L, 1-4 W, 4-3 (13) W, 6-5 W, 7-1 W, 3-2 W, 8-1 W, 10-3 L, 1-3 L, 3-4 W, 7-1 W, 5-0 W, 6-5 (10) W, 7-3 W, 4-3 W, 13-3 L, 2-4 W, 1-0 L, 0-3 L, 2-16 W, 8-2 W, 6-5 (11)
1 4 5 6 8 11 12 13 15 18 19 20 22 23 25 26 27 MAY 2 3 4 6 8 9 10 13 15 15 16 16 16 16 17 17 18 18 18 18 18 18 18 18 18 18 18 18 18	rtorida Atlantic at Kentucky* at Kentucky* at Kentucky* at Florida State at South Carolina* at GEORGIA* GEORGIA* GEORGIA* JACKSONVILLE FLORIDA A&M MISSOURI* MISSOURI* MISSOURI* at Alabama*	L, 1-17 W, 11-10 L, 8-9 W, 8-0 L, 1-4 W, 4-3 (13) W, 6-5 W, 7-1 W, 3-2 W, 8-1 W, 10-3 L, 1-3 L, 3-4 W, 7-1 W, 5-0 W, 6-5 (10) W, 7-3 W, 4-3 W, 13-3 L, 2-4 W, 1-0 L, 0-3 L, 2-16 W, 8-2 W, 6-5 (11) W, 4-2
1 4 5 6 8 8 11 12 13 15 18 19 20 22 23 25 26 27 MAY 2 3 4 6 8 9 10 13 15 16 17	FLORIDA ATLANTIC at Kentucky* at Kentucky* at Kentucky* at Florida State at South Carolina* at South Carolina* at South Carolina* vs. Florida Gulf Coast (3) GEORGIA* GEORGIA* GEORGIA* JACKSONVILLE FLORIDA A&M MISSOURI* MISSOURI* MISSOURI* MISSOURI* At Alabama* at Alabama* at Alabama* AMERCER VANDERBILT* VANDERBILT* USF at Tennessee* at Tennessee* at Tennessee*	L, 1-17 W, 11-10 L, 8-9 W, 8-0 L, 1-4 W, 4-3 (13) W, 6-5 W, 7-1 W, 3-2 W, 8-1 W, 10-3 L, 1-3 L, 3-4 W, 7-1 W, 5-0 W, 6-5 (10) W, 7-3 W, 4-3 W, 13-3 L, 2-4 W, 10-3 L, 2-16 W, 8-2 W, 6-5 (11) W, 4-2 L, 5-7
1 4 5 6 8 11 12 13 15 18 19 20 22 23 25 26 27 MAY 2 3 4 6 8 9 10 13 15 16 17 20-25	rtorida Atlantic at Kentucky* at Kentucky* at Kentucky* at Florida State at South Carolina* at GEORGIA* GEORGIA* GEORGIA* JACKSONVILLE FLORIDA A&M MISSOURI* MISSOURI* MISSOURI* at Alabama*	L, 1-17 W, 11-10 L, 8-9 W, 8-0 L, 1-4 W, 4-3 (13) W, 6-5 W, 7-1 W, 3-2 W, 8-1 W, 10-3 L, 1-3 L, 3-4 W, 7-1 W, 5-0 W, 6-5 (10) W, 7-3 W, 4-3 W, 13-3 L, 2-4 W, 1-0 L, 0-3 L, 2-16 W, 8-2 W, 6-5 (11) W, 4-2 L, 5-7 TBA

- (1) Pensacola, Fla.
- (2) Jacksonville, Fla.
- (3) Fort Myers, Fla.
- All Times Eastern

GEORGIA 2014 SCHEDULE

FEB	RUARY	
15	GEORGIA SOUTHERN	L, 3-9
	GEORGIA SOUTHERN	W, 11-3
16	GEORGIA SOUTHERN	L, 4-18
18	KENNESAW STATE	L, 7-10
21	at Florida State	L, 3-8
22	at Florida State	L, 4-10
23	at Florida State	Canceled
25	FURMAN	W, 6-4
26	GEORGIA STATE	L, 2-3
28	BINGHAMTON	W, 4-3
MAR	CH.	
		W 6 0
1 2	BINGHAMTON	W, 6-2
	BINGHAMTON	W, 9-2
4 5	GEORGIA TECH	W, 1-0
5 7	CHARLESTON SOUTHERN	W, 14-5
8	VS. BUFFALO-#	W, 11-10
9	VS. NORTH FLORIDA-#	W, 4-3
	VS. WCU-#	W, 6-2
11	WESTERN KENTUCKY	W, 26-7
12	WESTERN KENTUCKY	W, 8-6
14	MISSISSIPPI STATE*	W, 7-1
15	MISSISSIPPI STATE* MISSISSIPPI STATE*	L, 1-6
16	PRESBYTERIAN	L, 1-4
18		W, 11-0
21	at LSU* at LSU*	L, 0-4
22 23	-::	L, 1-2
	at LSU*	T, 2-2 (13)
25	CLEMSON	L, 4-16
28	TEXAS A&M*	W, 3-2
29 30	TEXAS A&M* TEXAS A&M*	W, 6-1 L, 5-9
30	IEAAS A&M	L, 3-9
APR	IL	
4	at Missouri*	\\\ O 1 (10)
		VV, Z-1 (13)
5	at Missouri*	W, 2-1 (13) W, 7-2
	at Missouri* at Missouri*	
5		W, 7-2
5 6	at Missouri* at Clemson	W, 7-2 L, 2-4
5 6 8	at Missouri*	W, 7-2 L, 2-4 W, 6-2
5 6 8 10	at Missouri* at Clemson TENNESSEE* (ESPNU)	W, 7-2 L, 2-4 W, 6-2 L, 3-5
5 6 8 10 11	at Missouri* at Clemson TENNESSEE* (ESPNU) TENNESSEE*	W, 7-2 L, 2-4 W, 6-2 L, 3-5 W, 4-1
5 6 8 10 11	at Missouri* at Clemson TENNESSEE* (ESPNU) TENNESSEE* TENNESSEE*	W, 7-2 L, 2-4 W, 6-2 L, 3-5 W, 4-1 W, 7-4
5 6 8 10 11 12 15	at Missouri* at Clemson TENNESSEE* (ESPNU) TENNESSEE* TENNESSEE* at Georgia Tech	W, 7-2 L, 2-4 W, 6-2 L, 3-5 W, 4-1 W, 7-4 L, 1-4
5 6 8 10 11 12 15	at Missouri* at Clemson TENNESSEE* (ESPNU) TENNESSEE* TENNESSEE* at Georgia Tech at Florida*	W, 7-2 L, 2-4 W, 6-2 L, 3-5 W, 4-1 W, 7-4 L, 1-4 L, 2-3
5 6 8 10 11 12 15 18 19	at Missouri* at Clemson TENNESSEE* (ESPNU) TENNESSEE* TENNESSEE* at Georgia Tech at Florida* at Florida*	W, 7-2 L, 2-4 W, 6-2 L, 3-5 W, 4-1 W, 7-4 L, 1-4 L, 2-3 L, 1-8
5 6 8 10 11 12 15 18 19 20	at Missouri* at Clemson TENNESSEE* (ESPNU) TENNESSEE* TENNESSEE* at Georgia Tech at Florida* at Florida* at Florida*	W, 7-2 L, 2-4 W, 6-2 L, 3-5 W, 4-1 W, 7-4 L, 1-4 L, 2-3 L, 1-8
5 6 8 10 11 12 15 18 19 20 22	at Missouri* at Clemson TENNESSEE* (ESPNU) TENNESSEE* TENNESSEE* at Georgia Tech at Florida* at Florida* vs. Kennesaw State-^	W, 7-2 L, 2-4 W, 6-2 L, 3-5 W, 4-1 W, 7-4 L, 1-4 L, 2-3 L, 1-8 L, 3-10 L, 1-3
5 6 8 10 11 12 15 18 19 20 22 25	at Missouri* at Clemson TENNESSEE* (ESPNU) TENNESSEE* TENNESSEE* at Georgia Tech at Florida* at Florida* at Florida* vs. Kennesaw State-^ at Vanderbilt*	W, 7-2 L, 2-4 W, 6-2 L, 3-5 W, 4-1 W, 7-4 L, 1-4 L, 2-3 L, 1-8 L, 3-10 L, 1-3 L, 9-12
5 6 8 10 11 12 15 18 19 20 22 25 26 27	at Missouri* at Clemson TENNESSEE* (ESPNU) TENNESSEE* TENNESSEE* at Georgia Tech at Florida* at Florida* at Florida* vs. Kennesaw State-^ at Vanderbilt* at Vanderbilt*	W, 7-2 L, 2-4 W, 6-2 L, 3-5 W, 4-1 W, 7-4 L, 1-4 L, 2-3 L, 1-8 L, 3-10 L, 1-3 L, 9-12 L, 0-11
5 6 8 10 11 12 15 18 19 20 22 25 26 27	at Missouri* at Clemson TENNESSEE* (ESPNU) TENNESSEE* TENNESSEE* at Georgia Tech at Florida* at Florida* at Florida* vs. Kennesaw State-^ at Vanderbilt* at Vanderbilt*	W, 7-2 L, 2-4 W, 6-2 L, 3-5 W, 4-1 W, 7-4 L, 1-4 L, 2-3 L, 3-10 L, 1-3 L, 9-12 L, 0-11
5 6 8 10 11 12 15 18 19 20 22 25 26 27 MAY	at Missouri* at Clemson TENNESSEE* (ESPNU) TENNESSEE* TENNESSEE* at Georgia Tech at Florida* at Florida* vs. Kennesaw State-^ at Vanderbilt* at Vanderbilt*	W, 7-2 L, 2-4 W, 6-2 L, 3-5 W, 4-1 W, 7-4 L, 1-4 L, 2-3 L, 1-8 L, 3-10 L, 1-3 L, 9-12 L, 0-11 L, 1-6
5 6 8 10 11 12 15 18 19 20 22 25 26 27 MAY 2	at Missouri* at Clemson TENNESSEE* (ESPNU) TENNESSEE* TENNESSEE* at Georgia Tech at Florida* at Florida* at Florida* at Florida* vs. Kennesaw State-^ at Vanderbilt* at Vanderbilt* SOUTH CAROLINA* SOUTH CAROLINA*	W, 7-2 L, 2-4 W, 6-2 L, 3-5 W, 4-1 W, 7-4 L, 1-4 L, 2-3 L, 3-10 L, 1-3 L, 9-11 L, 0-11 L, 1-6
5 6 8 10 11 12 15 18 19 20 22 25 26 27 MAY 2	at Missouri* at Clemson TENNESSEE* (ESPNU) TENNESSEE* TENNESSEE* at Georgia Tech at Florida* at Florida* at Florida* at Florida* vs. Kennesaw State-^ at Vanderbilt* at Vanderbilt* SOUTH CAROLINA* SOUTH CAROLINA* SOUTH CAROLINA*	W, 7-2 L, 2-4 W, 6-2 L, 3-5 W, 4-1 W, 7-4 L, 1-4 L, 2-3 L, 3-10 L, 1-3 L, 9-12 L, 0-11 L, 1-6 W, 3-1 U, 2-5 W, 5-3
5 6 8 10 11 12 15 18 19 20 22 25 26 27 MAY 2 3 4	at Missouri* at Clemson TENNESSEE* (ESPNU) TENNESSEE* TENNESSEE* at Georgia Tech at Florida* at Florida* at Florida* at Florida* to Horida* at Vanderbilt* at Vanderbilt* at Vanderbilt* SOUTH CAROLINA*	W, 7-2 L, 2-4 W, 6-2 L, 3-5 W, 4-1 W, 7-4 L, 1-4 L, 2-3 L, 1-8 L, 3-10 L, 1-3 L, 9-12 L, 0-11 L, 1-6 W, 3-1 L, 2-5 W, 5-3 W, 4-2
5 6 8 10 11 12 15 18 19 20 22 25 26 27 MAY 9	at Missouri* at Clemson TENNESSEE* (ESPNU) TENNESSEE* TENNESSEE* at Georgia Tech at Florida* at Florida* at Florida* at Florida* vs. Kennesaw State-^ at Vanderbilt* at Vanderbilt* at Vanderbilt* at Vanderbilt* at Vanderbilt* at Vanderbilt* SOUTH CAROLINA*	W, 7-2 L, 2-4 W, 6-2 L, 3-5 W, 4-1 W, 7-4 L, 1-4 L, 2-3 L, 1-8 L, 3-10 L, 1-3 L, 9-12 L, 0-11 L, 1-6 W, 3-1 L, 2-5 W, 5-3 W, 4-2 L, 2-12
5 6 8 10 11 12 15 18 19 20 22 25 26 27 MAY 9 10	at Missouri* at Clemson TENNESSEE* (ESPNU) TENNESSEE* TENNESSEE* at Georgia Tech at Florida* at Florida* at Florida* at Florida* vs. Kennesaw State-^ at Vanderbilt* at Vanderbilt* at Vanderbilt* at Vanderbilt* at Vanderbilt* at Vanderbilt* SOUTH CAROLINA*	W, 7-2 L, 2-4 W, 6-2 L, 3-5 W, 4-1 W, 7-4 L, 1-4 L, 2-3 L, 1-8 L, 3-10 L, 1-3 L, 9-12 L, 0-11 L, 1-6 W, 3-1 L, 2-5 W, 5-3 W, 4-2 L, 2-12 W, 2-0
5 6 8 10 11 12 15 18 19 20 22 25 26 27 MAY 9 10 11	at Missouri* at Clemson TENNESSEE* (ESPNU) TENNESSEE* TENNESSEE* at Georgia Tech at Florida* at Florida* at Florida* at Florida* vs. Kennesaw State-^ at Vanderbilt* at Ole Miss* at Ole Miss* at Ole Miss* at Ole Miss*	W, 7-2 L, 2-4 W, 6-2 L, 3-5 W, 4-1 W, 7-4 L, 1-4 L, 2-3 L, 1-8 L, 3-10 L, 1-3 L, 9-12 L, 0-11 L, 1-6 W, 3-1 L, 2-5 W, 5-3 W, 4-2 L, 2-12 W, 2-0 L, 1-2 (10)
5 6 8 10 11 12 15 18 19 20 22 25 26 27 MAY 9 10 11 13	at Missouri* at Clemson TENNESSEE* (ESPNU) TENNESSEE* TENNESSEE* at Georgia Tech at Florida* at Florida* at Florida* at Florida* to Vanderbilt* at Vanderbilt* south Carolina* south	W, 7-2 L, 2-4 W, 6-2 L, 3-5 W, 4-1 W, 7-4 L, 1-4 L, 2-3 L, 1-8 L, 3-10 L, 1-3 L, 9-12 L, 0-11 L, 1-6 W, 3-1 U, 2-5 W, 5-3 W, 4-2 L, 2-12 W, 2-0 L, 1-2 (10) L, 0-2
5 6 8 10 11 12 15 18 19 20 22 25 26 27 MAY 9 10 11 13 15	at Missouri* at Clemson TENNESSEE* (ESPNU) TENNESSEE* TENNESSEE* at Georgia Tech at Florida* at Florida* at Florida* vs. Kennesaw State-^ at Vanderbilt* at Vanderbilt* at Vanderbilt* at Vanderbilt* at Vanderbilt* at Vanderbilt* south Carolina* south Caro	W, 7-2 L, 2-4 W, 6-2 L, 3-5 W, 4-1 W, 7-4 L, 1-4 L, 2-3 L, 1-8 L, 3-10 L, 1-3 L, 9-12 L, 0-11 L, 1-6 W, 3-1 U, 2-5 W, 5-3 W, 4-2 L, 2-12 W, 2-0 L, 1-2 (10) L, 0-13
5 6 8 10 11 12 15 18 19 20 22 25 26 27 MAY 2 3 4 7 9 10 11 13 15 16	at Missouri* at Clemson TENNESSEE* (ESPNU) TENNESSEE* TENNESSEE* at Georgia Tech at Florida* at Florida* at Florida* vs. Kennesaw State-^ at Vanderbilt* at Vanderbilt* at Vanderbilt* at Vanderbilt* at Vanderbilt* south Carolina* south Car	W, 7-2 L, 2-4 W, 6-2 L, 3-5 W, 4-1 W, 7-4 L, 1-4 L, 2-3 L, 1-8 L, 3-10 L, 1-3 L, 9-12 L, 0-11 L, 1-6 W, 5-3 W, 4-2 L, 2-12 W, 2-0 L, 1-2 (10) L, 0-13 L, 0-10
5 6 8 10 11 12 15 18 19 20 22 25 26 27 MAY 2 3 4 7 9 10 11 13 15 16 17	at Missouri* at Clemson TENNESSEE* (ESPNU) TENNESSEE* TENNESSEE* at Georgia Tech at Florida* at Florida* at Florida* vs. Kennesaw State-^ at Vanderbilt* at Vanderbilt* at Vanderbilt* at Vanderbilt* at Ole Miss* at Ole Miss* at Ole Miss* vs. Ga. Tech-+ KENTUCKY* KENTUCKY*	W, 7-2 L, 2-4 W, 6-2 L, 3-5 W, 4-1 W, 7-4 L, 1-4 L, 2-3 L, 1-3 L, 1-3 L, 0-11 L, 1-6 W, 3-1 L, 2-5 W, 5-3 W, 4-2 L, 2-12 W, 2-0 L, 1-2 (10) L, 0-13 L, 0-10 W, 11-10
5 6 8 10 11 12 15 18 19 20 22 25 26 27 MAY 2 3 4 7 9 10 11 13 15 16	at Missouri* at Clemson TENNESSEE* (ESPNU) TENNESSEE* TENNESSEE* at Georgia Tech at Florida* at Florida* at Florida* vs. Kennesaw State-^ at Vanderbilt* at Vanderbilt* at Vanderbilt* at Vanderbilt* at Vanderbilt* south Carolina* south Car	W, 7-2 L, 2-4 W, 6-2 L, 3-5 W, 4-1 W, 7-4 L, 1-4 L, 2-3 L, 1-8 L, 3-10 L, 1-3 L, 9-12 L, 0-11 L, 1-6 W, 5-3 W, 4-2 L, 2-12 W, 2-0 L, 1-2 (10) L, 0-13 L, 0-10

*SEC Game • Home Games in BOLD CAPS

KENTUCKY 2014 SCHEDULE

	2014 001112	
FEB	RUARY	
14	vs. Virginia (1)	W, 8-3
15	at UNC-Wilmington	W, 10-4
16	vs. Virginia Military Institute (1)	L, 9-10
17	at USC Upstate	•
		L, 6-8
21	vs. St. Joseph's (2)	W, 16-2
22	at Old Dominion	W, 7-5
23	vs. St. John's (2)	W, 13-0
25	WRIGHT STATE	W, 7-1
26	DAYTON	POSTPONED
28	EASTERN MICHIGAN	W, 8-2
MA	RCH	
1	EASTERN MICHIGAN	W, 9-5
2	EASTERN MICHIGAN	W, 13-2
5	CINCINNATI	W, 7-0
3	CINCINNAII	W, 11-4
7	DALL STATE	•
7	BALL STATE	L, 8-10 (10)
8	BALL STATE	W, 24-1
9	BALL STATE	W, 26-3
11	at Indiana	L, 2-7
12	NORTHERN KENTUCKY	CANCELED
14	at Alabama*	L, 0-3
15	at Alabama*	W, 7-2
16	at Alabama*	L, 3-5 (10)
18	WESTERN KENTUCKY	W, 10-2
21	SOUTH CAROLINA	W, 13-5
22	SOUTH CAROLINA (FSN)	W, 2-1
23	SOUTH CAROLINA	L, 3-8
26	XAVIER	W, 9-6
28	at Vanderbilt*	W, 4-2
29	at Vanderbilt*	L, 3-9
30	at Vanderbilt* (ESPNU)	L, 2-6
API		
		W 0.0
1	LOUISVILLE (FSS/CWKYT)	W, 8-3
4	FLORIDA*	W, 17-1
5	FLORIDA* (FSN)	L, 10-11
6	FLORIDA*	W, 9-8
8	MOREHEAD STATE	L, 4-6
11	MISSOURI*	L, 7-8
12	MISSOURI* (FSS/CWKYT)	W, 12-0
13	MISSOURI* (FSS/CWKYT)	L, 3-8
15	at Louisville	W, 4-2
18	at Texas A&M*	W, 6-3
19	at Texas A&M*	W, 11-4
20	at Texas A&M*	L, 2-14
22	TENNESSEE TECH	W, 15-13
25	OLE MISS*	L, 4-12
26	OLE MISS* (CSS)	L, 5-18
27	OLE MISS*	L, 6-9
MA	Y	
1	at Tennessee* (ESPNU)	W, 15-1
2	at Tennessee*	
3		L, 2-8
ა 9	at Tennessee* (FSN)	L, 1-5
	AUBURN*	W, 6-3
10	AUBURN* (FSS/CWKYT)	L, 1-8
11	AUBURN* (FSS/CWKYT)	W, 6-5 (10)
13	at Murray State	L, 3-4 (12)
15	at Georgia*	W, 13-0
16	at Georgia*	W, 10-0
17	at Georgia*	L, 10-11
20-25	SEC Tournament (Hoover, Ala.)	TBA
*SFC	Game • Home Games in BOLD	CAPS

^{*}SEC Game • Home Games in BOLD CAPS

^{# –} Georgia Invitational

^{^ -} Coolray Field (Lawrenceville, Ga.)

^{+ -} Turner Field (Atlanta, Ga.)

^{% –} Hoover Metropolitan Stadium (Hoover, Ala.)

^{(1) -} Wilmington, N.C.

^{(2) -} Norfolk, Va.

All times Eastern and subject to change.

LSU 2014 SCHEDULE

FEB	RUARY	
14	NEW ORLEANS	W, 2-0
15	vs. New Orleans	W, 7-4
16	GRAMBLING	W, 6-0
19	at Southeastern Louisiana	W, 7-3
21	VIRGINIA TECH	W, 9-0
22 23	TOLEDO TEXAS SOUTHERN	W, 15-1 W, 4-1
25	LOUISIANA-LAFAYETTE	L, 1-4
28	YALE	W, 19-0
MA	RCH	
1	YALE	W, 3-0
2	YALE	L, 7-8
5	SACRED HEART	W, 8-1
6 7	at Northwestern State PURDUE	W, 8-1
8	PURDUE	W, 10-0 W, 4-2
9	PURDUE	W, 7-3
11	NICHOLLS STATE	W, 5-3
12	SOUTHERN	W, 8-0
14	at Vanderbilt*	W, 4-2
15	at Vanderbilt*	L, 3-5
16 19	at Vanderbilt* SOUTH ALABAMA	L, 3-9 W, 9-0
21	GEORGIA*	W, 4-0
22	GEORGIA*	W, 2-1
23	GEORGIA*	T, 2-2 (13)
25	at Tulane	L, 2-3 (11)
28	at Florida*	L, 1-2
29 30	at Florida* at Florida*	L, 2-6 L, 7-11
30		L, /-11
APE		W 10 3
2	MCNEESE STATE	•
		W, 3-0
2	MCNEESE STATE MISSISSIPPI STATE*	W, 3-0 W, 2-1
2 4 5 6 9	MCNEESE STATE MISSISSIPPI STATE* MISSISSIPPI STATE* MISSISSIPPI STATE* LAMAR	W, 3-0 W, 2-1 W, 17-4 W, 5-0
2 4 5 6 9 11	MCNEESE STATE MISSISSIPPI STATE* MISSISSIPPI STATE* MISSISSIPPI STATE* LAMAR ARKANSAS*	W, 3-0 W, 2-1 W, 17-4 W, 5-0 W, 5-3
2 4 5 6 9 11 12	MCNEESE STATE MISSISSIPPI STATE* MISSISSIPPI STATE* MISSISSIPPI STATE* LAMAR ARKANSAS* ARKANSAS*	W, 3-0 W, 2-1 W, 17-4 W, 5-0 W, 5-3 W, 5-4
2 4 5 6 9 11 12 13	MCNEESE STATE MISSISSIPPI STATE* MISSISSIPPI STATE* MISSISSIPPI STATE* LAMAR ARKANSAS* ARKANSAS* ARKANSAS*	W, 3-0 W, 2-1 W, 17-4 W, 5-0 W, 5-3 W, 5-4 L, 4-10
2 4 5 6 9 11 12	MCNEESE STATE MISSISSIPPI STATE* MISSISSIPPI STATE* MISSISSIPPI STATE* LAMAR ARKANSAS* ARKANSAS* ARKANSAS* Southern Mississippi-+	W, 10-3 W, 3-0 W, 2-1 W, 17-4 W, 5-0 W, 5-3 W, 5-4 L, 4-10 W, 13-5 W, 4-3 (13)
2 4 5 6 9 11 12 13	MCNEESE STATE MISSISSIPPI STATE* MISSISSIPPI STATE* MISSISSIPPI STATE* LAMAR ARKANSAS* ARKANSAS* ARKANSAS*	W, 3-0 W, 2-1 W, 17-4 W, 5-0 W, 5-3 W, 5-4 L, 4-10 W, 13-5 W, 4-3 (13)
2 4 5 6 9 11 12 13 15 17 18 19	MCNEESE STATE MISSISSIPPI STATE* MISSISSIPPI STATE* MISSISSIPPI STATE* LAMAR ARKANSAS* ARKANSAS* ARKANSAS* Southern Mississippi-+ at Ole Miss* (ESPNU) at Ole Miss* at Ole Miss*	W, 3-0 W, 2-1 W, 17-4 W, 5-0 W, 5-3 W, 5-4 L, 4-10 W, 13-5 W, 4-3 (13) L, 1-5 W, 2-0
2 4 5 6 9 11 12 13 15 17 18 19 22	MCNEESE STATE MISSISSIPPI STATE* MISSISSIPPI STATE* MISSISSIPPI STATE* LAMAR ARKANSAS* ARKANSAS* ARKANSAS* Southern Mississippi-+ at Ole Miss* (ESPNU) at Ole Miss* TULANE	W, 3-0 W, 2-1 W, 17-4 W, 5-0 W, 5-3 W, 5-4 L, 4-10 W, 13-5 W, 4-3 (13) L, 1-5 W, 2-0 W, 6-0
2 4 5 6 9 11 12 13 15 17 18 19 22 25	MCNEESE STATE MISSISSIPPI STATE* MISSISSIPPI STATE* MISSISSIPPI STATE* LAMAR ARKANSAS* ARKANSAS* ARKANSAS* Southern Mississippi-+ at Ole Miss* (ESPNU) at Ole Miss* TULANE TENNESSEE*	W, 3-0 W, 2-1 W, 17-4 W, 5-0 W, 5-3 W, 5-4 L, 4-10 W, 13-5 W, 4-3 (13) L, 1-5 W, 2-0 W, 6-0 W, 8-7
2 4 5 6 9 11 12 13 15 17 18 19 22 25 26	MCNEESE STATE MISSISSIPPI STATE* MISSISSIPPI STATE* MISSISSIPPI STATE* LAMAR ARKANSAS* ARKANSAS* ARKANSAS* Southern Mississippi-+ at Ole Miss* (ESPNU) at Ole Miss* TULANE TENNESSEE* TENNESSEE*	W, 3-0 W, 2-1 W, 17-4 W, 5-0 W, 5-3 W, 5-4 L, 4-10 W, 13-5 W, 4-3 (13) L, 1-5 W, 2-0 W, 6-0 W, 8-7 L, 3-6
2 4 5 6 9 11 12 13 15 17 18 19 22 25	MCNEESE STATE MISSISSIPPI STATE* MISSISSIPPI STATE* MISSISSIPPI STATE* LAMAR ARKANSAS* ARKANSAS* ARKANSAS* Southern Mississippi-+ at Ole Miss* (ESPNU) at Ole Miss* TULANE TENNESSEE*	W, 3-0 W, 2-1 W, 17-4 W, 5-0 W, 5-3 W, 5-4 L, 4-10 W, 13-5 W, 4-3 (13) L, 1-5 W, 2-0 W, 6-0 W, 8-7 L, 3-6
2 4 5 6 9 11 12 13 15 17 18 19 22 25 26 27	MCNEESE STATE MISSISSIPPI STATE* MISSISSIPPI STATE* MISSISSIPPI STATE* LAMAR ARKANSAS* ARKANSAS* ARKANSAS* Southern Mississippi-+ at Ole Miss* (ESPNU) at Ole Miss* TULANE TENNESSEE* TENNESSEE* TENNESSEE* ALCORN STATE	W, 3-0 W, 2-1 W, 17-4 W, 5-0 W, 5-3 W, 5-4 L, 4-10 W, 13-5 W, 4-3 (13) L, 1-5 W, 2-0 W, 6-0 W, 8-7 L, 3-6
2 4 5 6 9 11 12 13 15 17 18 19 22 25 26 27 29	MCNEESE STATE MISSISSIPPI STATE* MISSISSIPPI STATE* MISSISSIPPI STATE* LAMAR ARKANSAS* ARKANSAS* ARKANSAS* Southern Mississippi-+ at Ole Miss* (ESPNU) at Ole Miss* TULANE TENNESSEE* TENNESSEE* TENNESSEE* ALCORN STATE	W, 3-0 W, 2-1 W, 17-4 W, 5-0 W, 5-3 W, 5-4 L, 4-10 W, 13-5 W, 4-3 (13) L, 1-5 W, 2-0 W, 6-0 W, 8-7
2 4 5 6 9 11 12 13 15 17 18 19 22 25 26 27 29 MA	MCNEESE STATE MISSISSIPPI STATE* MISSISSIPPI STATE* MISSISSIPPI STATE* LAMAR ARKANSAS* ARKANSAS* ARKANSAS* Southern Mississippi-+ at Ole Miss* (ESPNU) at Ole Miss* TULANE TENNESSEE* TENNESSEE* TENNESSEE* ALCORN STATE	W, 3-0 W, 2-1 W, 17-4 W, 5-0 W, 5-3 W, 5-4 L, 4-10 W, 13-5 W, 4-3 (13) L, 1-5 W, 2-0 W, 6-0 W, 8-7 L, 3-6 W, 9-4 W, 9-7
2 4 5 6 9 11 12 13 15 17 18 19 22 25 26 27 29 MA	MCNEESE STATE MISSISSIPPI STATE* MISSISSIPPI STATE* MISSISSIPPI STATE* LAMAR ARKANSAS* ARKANSAS* ARKANSAS* Southern Mississippi-+ at Ole Miss* (ESPNU) at Ole Miss* TULANE TENNESSEE* TENNESSEE* TENNESSEE* ALCORN STATE Y at Texas A&M* at Texas A&M* at Texas A&M*	W, 3-0 W, 2-1 W, 17-4 W, 5-0 W, 5-3 W, 5-4 L, 4-10 W, 13-5 W, 4-3 (13) L, 1-5 W, 2-0 W, 6-0 W, 8-7 L, 3-6 W, 9-4 W, 9-7
2 4 5 6 9 11 12 13 15 17 18 19 22 25 26 27 29 MA	MCNEESE STATE MISSISSIPPI STATE* MISSISSIPPI STATE* MISSISSIPPI STATE* LAMAR ARKANSAS* ARKANSAS* ARKANSAS* Southern Mississippi-+ at Ole Miss* (ESPNU) at Ole Miss* TULANE TENNESSEE* TENNESSEE* TENNESSEE* ALCORN STATE Y at Texas A&M* at Texas A&M* at Texas A&M* ALABAMA*	W, 3-0 W, 2-1 W, 17-4 W, 5-0 W, 5-3 W, 5-4 L, 4-10 W, 13-5 W, 4-3 (13) L, 1-5 W, 2-0 W, 6-0 W, 8-7 L, 3-6 W, 9-4 W, 9-7 W, 5-4 (10) L, 2-3 L, 3-4 W, 2-0
2 4 5 6 9 11 12 13 15 17 18 19 22 25 26 27 29 MA 2 3 4 9 10	MCNEESE STATE MISSISSIPPI STATE* MISSISSIPPI STATE* MISSISSIPPI STATE* LAMAR ARKANSAS* ARKANSAS* ARKANSAS* Southern Mississippi-+ at Ole Miss* (ESPNU) at Ole Miss* TULANE TENNESSEE* TENNESSEE* TENNESSEE* ALCORN STATE Y at Texas A&M* at Texas A&M* at Texas A&M* ALABAMA* ALABAMA*	W, 3-0 W, 2-1 W, 17-4 W, 5-0 W, 5-3 W, 5-4 L, 4-10 W, 13-5 W, 4-3 (13) L, 1-5 W, 2-0 W, 6-0 W, 8-7 L, 3-6 W, 9-4 W, 9-7
2 4 5 6 9 11 12 13 15 17 18 19 22 25 26 27 29 MA 2 3 4 9 10 11	MCNEESE STATE MISSISSIPPI STATE* MISSISSIPPI STATE* MISSISSIPPI STATE* LAMAR ARKANSAS* ARKANSAS* ARKANSAS* Southern Mississippi-+ at Ole Miss* (ESPNU) at Ole Miss* TULANE TENNESSEE* TENNESSEE* TENNESSEE* ALCORN STATE Y at Texas A&M* at Texas A&M* at Texas A&M* ALABAMA* ALABAMA* ALABAMA*	W, 3-0 W, 2-1 W, 17-4 W, 5-0 W, 5-3 W, 5-4 L, 4-10 W, 13-5 W, 4-3 (13) L, 1-5 W, 2-0 W, 6-0 W, 8-7 L, 3-6 W, 9-4 W, 9-7 W, 5-4 (10) L, 2-3 L, 3-4 W, 2-0 L, 1-5 CANCELED
2 4 5 6 9 11 12 13 15 17 18 19 22 25 26 27 29 MA 2 3 4 9 10	MCNEESE STATE MISSISSIPPI STATE* MISSISSIPPI STATE* MISSISSIPPI STATE* LAMAR ARKANSAS* ARKANSAS* ARKANSAS* Southern Mississippi-+ at Ole Miss* (ESPNU) at Ole Miss* TULANE TENNESSEE* TENNESSEE* TENNESSEE* ALCORN STATE Y at Texas A&M* at Texas A&M* at Texas A&M* ALABAMA* ALABAMA*	W, 3-0 W, 2-1 W, 17-4 W, 5-0 W, 5-3 W, 5-4 L, 4-10 W, 13-5 W, 4-3 (13) L, 1-5 W, 2-0 W, 6-0 W, 8-7 L, 3-6 W, 9-4 W, 9-7
2 4 5 6 9 11 12 13 15 17 18 19 22 25 26 27 29 MA 2 3 4 9 10 11 13	MCNEESE STATE MISSISSIPPI STATE* MISSISSIPPI STATE* MISSISSIPPI STATE* LAMAR ARKANSAS* ARKANSAS* ARKANSAS* Southern Mississippi-+ at Ole Miss* (ESPNU) at Ole Miss* TULANE TENNESSEE* TENNESSEE* TENNESSEE* ALCORN STATE Y at Texas A&M* at Texas A&M* at Texas A&M* ALABAMA* ALABAMA* NORTHWESTERN STATE	W, 3-0 W, 2-1 W, 17-4 W, 5-0 W, 5-3 W, 5-4 L, 4-10 W, 13-5 W, 4-3 (13) L, 1-5 W, 2-0 W, 6-0 W, 8-7 L, 3-6 W, 9-4 W, 9-7 W, 5-4 (10) L, 2-3 L, 3-4 W, 2-0 L, 1-5 CANCELED W, 27-0
2 4 5 6 9 11 12 13 15 17 18 19 22 25 26 27 29 MA 2 3 4 9 10 11 13 15 16 17	MCNEESE STATE MISSISSIPPI STATE* MISSISSIPPI STATE* MISSISSIPPI STATE* LAMAR ARKANSAS* ARKANSAS* ARKANSAS* Southern Mississippi-+ at Ole Miss* (ESPNU) at Ole Miss* at Ole Miss* TULANE TENNESSEE* TENNESSEE* TENNESSEE* ALCORN STATE TEXAS A&M* at Texas A&M* at Texas A&M* ALABAMA* ALABAMA* ALABAMA* NORTHWESTERN STATE at Auburn* at Auburn* at Auburn*	W, 3-0 W, 2-1 W, 17-4 W, 5-0 W, 5-3 W, 5-4 L, 4-10 W, 13-5 W, 4-3 (13) L, 1-5 W, 2-0 W, 6-0 W, 8-7 L, 3-6 W, 9-4 W, 9-7 W, 5-4 (10) L, 2-3 L, 3-4 W, 2-0 L, 1-5 CANCELED W, 27-0 W, 10-0 W, 11-3 W, 8-1
2 4 5 6 9 11 12 13 15 17 18 19 22 25 26 27 29 MA 2 3 4 9 10 11 13 15 17 17 18 19 22 19 25 19 19 19 19 19 19 19 19 19 19 19 19 19	MCNEESE STATE MISSISSIPPI STATE* MISSISSIPPI STATE* MISSISSIPPI STATE* LAMAR ARKANSAS* ARKANSAS* ARKANSAS* Southern Mississippi-+ at Ole Miss* (ESPNU) at Ole Miss* at Ole Miss* TULANE TENNESSEE* TENNESSEE* TENNESSEE* ALCORN STATE Y at Texas A&M* at Texas A&M* at Texas A&M* ALABAMA* ALABAMA* ALABAMA* NORTHWESTERN STATE at Auburn* at Auburn*	W, 3-0 W, 2-1 W, 17-4 W, 5-0 W, 5-3 W, 5-4 L, 4-10 W, 13-5 W, 4-3 (13) L, 1-5 W, 2-0 W, 6-0 W, 8-7 L, 3-6 W, 9-4 W, 9-7 W, 5-4 (10) L, 2-3 L, 3-4 W, 2-0 L, 1-5 CANCELED W, 27-0 W, 10-0 W, 11-3

^{*}SEC Game • Home Games in Bold CAPS

OLE MISS 2014 SCHEDULE

	2014 0 3 1112	
FEBR	RUARY	
14	at Stetson	W, 7-0
15	at Stetson	W, 11-1
16	at Stetson	W, 8-2
19	TENNESSEE-MARTIN	W, 6-0
21 22	GEORGIA STATE GEORGIA STATE	W, 3-0 W, 9-1
23	GEORGIA STATE	L, 4-6
25	LOUISIANA-MONROE	W, 5-4
26	LOUISIANA-MONROE	W, 4-3
28	UCF	W, 4-3 (13)
MAR	CH	
01	UCF	W, 5-4 (10)
02	UCF	W, 9-2
05	MEMPHIS	L, 1-4
07	ARKANSAS-LITTLE ROCK	W, 2-1 (10)
80	ARKANSAS-LITTLE ROCK ARKANSAS-LITTLE ROCK	W, 11-5
09 11	at Southeastern Louisiana	W, 11-1 W, 2-1
12	at Southeastern Louisiana	W, 8-3
14	at South Carolina*	W, 6-4
15	at South Carolina*	L, 4-5 (10)
16	at South Carolina*	L, 1-3
19	ARKANSAS STATE	W, 4-3
21	MISSOURI*	W, 4-3
22	MISSOURI*	W, 7-1
23	MISSOURI*	W, 8-3
25 28	vs. Southern Miss (1) at Alabama*	L, 3-5 L, 6-7
29	at Alabama*	L, 5-6 (10)
30	at Alabama*	L, 1-3
	IL.	
APR	L ARKANSAS-PINE BLUFF	W, 11-1
APR		W, 11-1 W, 8-5 (13)
APR	ARKANSAS-PINE BLUFF AUBURN* AUBURN*	W, 8-5 (13) W, 6-0
APR 02 04 05 06	ARKANSAS-PINE BLUFF AUBURN* AUBURN* AUBURN*	W, 8-5 (13) W, 6-0 W, 5-1
APR 02 04 05 06 08	ARKANSAS-PINE BLUFF AUBURN* AUBURN* at Memphis	W, 8-5 (13) W, 6-0 W, 5-1 W, 9-1
APR 02 04 05 06 08 09	ARKANSAS-PINE BLUFF AUBURN* AUBURN* at Memphis MURRAY STATE	W, 8-5 (13) W, 6-0 W, 5-1 W, 9-1 W, 8-5
APR 02 04 05 06 08 09 11	ARKANSAS-PINE BLUFF AUBURN* AUBURN* at Memphis MURRAY STATE at Mississippi State*	W, 8-5 (13) W, 6-0 W, 5-1 W, 9-1 W, 8-5 W, 6-1
APR 02 04 05 06 08 09 11 12	ARKANSAS-PINE BLUFF AUBURN* AUBURN* AUBURN* at Memphis MURRAY STATE at Mississippi State* at Mississippi State*	W, 8-5 (13) W, 6-0 W, 5-1 W, 9-1 W, 8-5 W, 6-1 L, 5-6 (10)
APR 02 04 05 06 08 09 11 12 13	ARKANSAS-PINE BLUFF AUBURN* AUBURN* AUBURN* at Memphis MURRAY STATE at Mississippi State* at Mississippi State* at Mississippi State*	W, 8-5 (13) W, 6-0 W, 5-1 W, 9-1 W, 8-5 W, 6-1 L, 5-6 (10) W, 12-2
APR 02 04 05 06 08 09 11 12	ARKANSAS-PINE BLUFF AUBURN* AUBURN* AUBURN* at Memphis MURRAY STATE at Mississippi State* at Mississippi State*	W, 8-5 (13) W, 6-0 W, 5-1 W, 9-1 W, 8-5 W, 6-1 L, 5-6 (10) W, 12-2 L, 3-4 (13)
APR 02 04 05 06 08 09 11 12 13 17	ARKANSAS-PINE BLUFF AUBURN* AUBURN* AUBURN* at Memphis MURRAY STATE at Mississippi State* at Mississippi State* LSU*	W, 8-5 (13) W, 6-0 W, 5-1 W, 9-1 W, 8-5 W, 6-1 L, 5-6 (10) W, 12-2
APR 02 04 05 06 08 09 11 12 13 17 18	ARKANSAS-PINE BLUFF AUBURN* AUBURN* at Memphis MURRAY STATE at Mississippi State* at Mississippi State* at Mississippi State* LSU* LSU*	W, 8-5 (13) W, 6-0 W, 5-1 W, 9-1 W, 8-5 W, 6-1 L, 5-6 (10) W, 12-2 L, 3-4 (13) W, 5-1
APR 02 04 05 06 08 09 11 12 13 17 18 19	ARKANSAS-PINE BLUFF AUBURN* AUBURN* at Memphis MURRAY STATE at Mississippi State* at Mississippi State* at Mississippi State* LSU* LSU* LSU* LSU* LSU* LSU* LSU* LSU	W, 8-5 (13) W, 6-0 W, 5-1 W, 9-1 W, 8-5 W, 6-1 L, 5-6 (10) W, 12-2 L, 3-4 (13) W, 5-1 L, 0-2 L, 3-8 W, 12-4
APR 02 04 05 06 08 09 11 12 13 17 18 19 22 25 26	ARKANSAS-PINE BLUFF AUBURN* AUBURN* at Memphis MURRAY STATE at Mississippi State* at Mississippi State* at Mississisppi State* tSU* LSU* LSU* LSU* us Mississippi State (1) at Kentucky* at Kentucky*	W, 8-5 (13) W, 6-0 W, 5-1 W, 9-1 W, 8-5 W, 6-1 L, 5-6 (10) W, 12-2 L, 3-4 (13) W, 5-1 L, 0-2 L, 3-8 W, 12-4 W, 18-5
APR 02 04 05 06 08 09 11 12 13 17 18 19 22 25 26 27	ARKANSAS-PINE BLUFF AUBURN* AUBURN* at Memphis MURRAY STATE at Mississippi State* at Mississippi State* at Mississippi State* LSU* LSU* LSU* LSU* LSU* ut Kentucky* at Kentucky* at Kentucky* at Kentucky*	W, 8-5 (13) W, 6-0 W, 5-1 W, 9-1 W, 8-5 W, 6-1 L, 5-6 (10) W, 12-2 L, 3-4 (13) W, 5-1 L, 0-2 L, 3-8 W, 12-4 W, 18-5 W, 9-6
APR 02 04 05 06 08 09 11 12 13 17 18 19 22 25 26 27 30	ARKANSAS-PINE BLUFF AUBURN* AUBURN* AUBURN* at Memphis MURRAY STATE at Mississippi State* at Mississippi State* at Mississippi State* LSU* LSU* LSU* vs. Mississippi State (1) at Kentucky* at Kentucky* SOUTHERN MISS	W, 8-5 (13) W, 6-0 W, 5-1 W, 9-1 W, 8-5 W, 6-1 L, 5-6 (10) W, 12-2 L, 3-4 (13) W, 5-1 L, 0-2 L, 3-8 W, 12-4 W, 18-5
APR 02 04 05 06 08 09 11 12 13 17 18 19 22 25 26 27 30	ARKANSAS-PINE BLUFF AUBURN* AUBURN* at Memphis MURRAY STATE at Mississippi State* at Mississippi State* at Mississippi State* LSU* LSU* LSU* LSU* vs. Mississippi State (1) at Kentucky* at Kentucky* at Kentucky* SOUTHERN MISS	W, 8-5 (13) W, 6-0 W, 5-1 W, 9-1 W, 8-5 W, 6-1 L, 5-6 (10) W, 12-2 L, 3-4 (13) W, 5-1 L, 0-2 L, 3-8 W, 12-4 W, 18-5 W, 9-6 L, 6-7
APR 02 04 05 06 08 09 11 12 13 17 18 19 22 25 26 27 30 MAY	ARKANSAS-PINE BLUFF AUBURN* AUBURN* at Memphis MURRAY STATE at Mississippi State* at Mississippi State* at Mississippi State* LSU* LSU* LSU* LSU* vs. Mississippi State (1) at Kentucky* at Kentucky* at Kentucky* SOUTHERN MISS	W, 8-5 (13) W, 6-0 W, 5-1 W, 9-1 W, 8-5 W, 6-1 L, 5-6 (10) W, 12-2 L, 3-4 (13) W, 5-1 L, 0-2 L, 3-8 W, 12-4 W, 18-5 W, 9-6 L, 6-7
APR 02 04 05 06 08 09 11 12 13 17 18 19 22 25 26 27 30 MAY 02 03	ARKANSAS-PINE BLUFF AUBURN* AUBURN* at Memphis MURRAY STATE at Mississippi State* at Mississippi State* at Mississippi State* LSU* LSU* LSU* LSU* VS. Mississippi State (1) at Kentucky* at Kentucky* at Kentucky* SOUTHERN MISS	W, 8-5 (13) W, 6-0 W, 5-1 W, 9-1 W, 8-5 W, 6-1 L, 5-6 (10) W, 12-2 L, 3-4 (13) W, 5-1 L, 0-2 L, 3-8 W, 12-4 W, 18-5 W, 9-6 L, 6-7 W, 3-2 W, 7-4
APR 02 04 05 06 08 09 11 12 13 17 18 19 22 25 26 27 30 MAY 02 03 04	ARKANSAS-PINE BLUFF AUBURN* AUBURN* at Memphis MURRAY STATE at Mississippi State* at Mississippi State* at Mississippi State* LSU* LSU* LSU* vs. Mississippi State (1) at Kentucky* at Kentucky* at Kentucky* SOUTHERN MISS ARKANSAS* ARKANSAS* ARKANSAS*	W, 8-5 (13) W, 6-0 W, 5-1 W, 9-1 W, 8-5 W, 6-1 L, 5-6 (10) W, 12-2 L, 3-4 (13) W, 5-1 L, 0-2 L, 3-8 W, 12-4 W, 18-5 W, 9-6 L, 6-7 W, 3-2 W, 7-4 L, 1-11
APR 02 04 05 06 08 09 11 12 13 17 18 19 22 25 26 27 30 MAY 02 03 04 09	ARKANSAS-PINE BLUFF AUBURN* AUBURN* at Memphis MURRAY STATE at Mississippi State* at Mississippi State* at Mississippi State* LSU* LSU* LSU* vs. Mississippi State (1) at Kentucky* at Kentucky* at Kentucky* SOUTHERN MISS ARKANSAS* ARKANSAS* ARKANSAS* GEORGIA*	W, 8-5 (13) W, 6-0 W, 5-1 W, 9-1 W, 8-5 W, 6-1 L, 5-6 (10) W, 12-2 L, 3-4 (13) W, 5-1 L, 0-2 L, 3-8 W, 12-4 W, 18-5 W, 9-6 L, 6-7 W, 3-2 W, 7-4 L, 1-11 W, 12-2
APR 02 04 05 06 08 09 11 12 13 17 18 19 22 25 26 27 30 MAY 02 03 04	ARKANSAS-PINE BLUFF AUBURN* AUBURN* at Memphis MURRAY STATE at Mississippi State* at Mississippi State* at Mississippi State* LSU* LSU* LSU* vs. Mississippi State (1) at Kentucky* at Kentucky* at Kentucky* SOUTHERN MISS ARKANSAS* ARKANSAS* ARKANSAS*	W, 8-5 (13) W, 6-0 W, 5-1 W, 9-1 W, 8-5 W, 6-1 L, 5-6 (10) W, 12-2 L, 3-4 (13) W, 5-1 L, 0-2 L, 3-8 W, 12-4 W, 18-5 W, 9-6 L, 6-7 W, 3-2 W, 7-4 L, 1-11
APR 02 04 05 06 08 09 11 12 13 17 18 19 22 25 26 27 30 MAY 02 03 04 09 10	ARKANSAS-PINE BLUFF AUBURN* AUBURN* at Memphis MURRAY STATE at Mississippi State* at Mississippi State* at Mississippi State* LSU* LSU* LSU* vs. Mississippi State (1) at Kentucky* at Kentucky* at Kentucky* SOUTHERN MISS ARKANSAS* ARKANSAS* ARKANSAS* GEORGIA* GEORGIA*	W, 8-5 (13)
APR 02 04 05 06 08 09 11 12 13 17 18 19 22 25 26 27 30 MAY 02 03 04 09 10 11	ARKANSAS-PINE BLUFF AUBURN* AUBURN* at Memphis MURRAY STATE at Mississippi State* at Mississippi State* at Mississippi State* LSU* LSU* LSU* LSU* VS. Mississippi State (1) at Kentucky* at Kentucky* at Kentucky* SOUTHERN MISS ARKANSAS* ARKANSAS* ARKANSAS* GEORGIA* GEORGIA* GEORGIA*	W, 8-5 (13)
APR 02 04 05 06 08 09 11 12 13 17 18 19 22 25 26 27 30 MAY 02 03 04 09 10 11 13 15 16	ARKANSAS-PINE BLUFF AUBURN* AUBURN* at Memphis MURRAY STATE at Mississippi State* at Mississippi State* at Mississippi State* LSU* LSU* LSU* LSU* vs. Mississippi State (1) at Kentucky* at Kentucky* at Kentucky* SOUTHERN MISS ARKANSAS* ARKANSAS* ARKANSAS* GEORGIA* GEORGIA* at Arkansas State at Texas A&M* at Texas A&M*	W, 8-5 (13) W, 6-0 W, 5-1 W, 9-1 W, 8-5 W, 6-1 L, 5-6 (10) W, 12-2 L, 3-4 (13) W, 5-1 L, 0-2 L, 3-8 W, 12-4 W, 18-5 W, 9-6 L, 6-7 W, 3-2 W, 7-4 L, 1-11 W, 12-2 L, 0-2 W, 2-1 ()10) W, 16-9 W, 8-4 W, 4-2
APR 02 04 05 06 08 09 11 12 13 17 18 19 22 25 26 27 30 MAY 02 03 04 09 10 11 13 15	ARKANSAS-PINE BLUFF AUBURN* AUBURN* at Memphis MURRAY STATE at Mississippi State* at Mississippi State* at Mississippi State* LSU* LSU* LSU* LSU* vs. Mississippi State (1) at Kentucky* at Kentucky* at Kentucky* SOUTHERN MISS ARKANSAS* ARKANSAS* ARKANSAS* ARKANSAS* GEORGIA* GEORGIA* at Arkansas State at Texas A&M*	W, 8-5 (13) W, 6-0 W, 5-1 W, 9-1 W, 8-5 W, 6-1 L, 5-6 (10) W, 12-2 L, 3-4 (13) W, 5-1 L, 0-2 L, 3-8 W, 12-4 W, 18-5 W, 9-6 L, 6-7 W, 3-2 W, 7-4 L, 1-11 W, 12-2 L, 0-2 W, 2-1 ()10) W, 16-9 W, 8-4

^{*}SEC Game • Home Games in BOLD CAPS (1) – Pearl, Miss.

^{+ –} Wally Pontiff Jr. Foundation Classic, Metairie, La. (Zephyr Field)

FEB	RUARY	
14	WESTERN CAROLINA	L, 2-3
15	WESTERN CAROLINA	W, 6-1
16	WESTERN CAROLINA	W, 7-2
19	MEMPHIS	L, 4-6
21 22	HOLY CROSS HOLY CROSS (DH-1)	W, 6-2
22	HOLY CROSS (DH-1)	W, 8-4 L, 6-7
23	HOLY CROSS	L, 1-6
25	MOUNT ST. MARY	W, 13-1
26	MOUNT ST. MARY	W, 10-1
28	MICHIGAN STATE-#	W, 4-2
MAR	СН	
1	EASTERN ILLINOIS-# (DH-1)	W, 4-3
1	MICHIGAN STATE-# (DH-2)	W, 7-1
2	EASTERN ILLINOIS-#	W, 9-0
5	SOUTH ALABAMA	W, 3-0
7	vs. UC Santa Barbara-\$ (DH-1)	L, 3-8
7	at Arizona (DH-2)	L, 3-12
8	vs. UC Santa Barbara-\$	L, 6-7
9	at Arizona	W, 6-4
11	SOUTHERN ILLINOIS	W, 3-0
14	at Georgia*	L, 1-7
15 16	at Georgia* (FSN)	W, 6-1
21	at Georgia* VANDERBILT* (CSS)	W, 4-1
22	VANDERBILT* (CSS)	W, 17-2 W, 6-3
23	VANDERBILT*	L, 1-5
25	SOUTHEAST MISSOURI	W, 3-2
28	ARKANSAS*	L, 0-4
29	ARKANSAS*	W, 5-1
30	ARKANSAS*	W, 5-1
APR	IL	
4	at LSU* (CSS)	L, 0-3
5	at LSU* (ESPNU)	L, 1-2
6	at LSU*	L, 4-17
8	vs. Southern Miss- ^	W, 4-3 (11)
11	OLE MISS*-+	L, 1-6
12	OLE MISS*-+ (FSN)	W, 6-5 (10)
13 15	OLE MISS*-+ ALCORN STATE	L, 2-12 W, 16-2
18	at Missouri*	W, 3-2 (11)
19	at Missouri*	W, 6-2
20	at Missouri*	W, 9-7 (11)
22	vs. Ole Miss- ^	W, 8-3
24	TEXAS A&M* (ESPNU)	W, 5-1
25	TEXAS A&M*	L, 3-6
26	TEXAS A&M* (FSN)	L, 4-6
30	JACKSONVILLE STATE	W, 2-1
MAY	•	
2	at Auburn*	W, 3-0
3	at Auburn* (CSS)	W, 3-0
4	at Auburn* `	W, 12-1
9	TENNESSEE*	L, 2-4
10	TENNESSEE* (CSS)	W, 1-0
11	TENNESSEE*	W, 4-3 (12)
15	at Alabama*	W, 9-4
16 17	at Alabama* at Alabama* (CSS)	W, 1-0
17 20-25	SEC Tournament (Hoover, Ala.)	L, 1-2 TBA
	, , , , , ,	
	Game • Home Games in BOLD (amond Classic Presented By Polk	

- Diamond Classic Presented By Polk's Meat
- \$ Game Played at Hi Corbett Field (Tucson, Ariz.)
- ^ Game Played at Trustmark Park (Pearl, Miss.)
- + Super Bulldog Weekend
- All Times Central

	RUARY	
15	at McNeese State	L, 2-3
15 16	vs. Southern Miss	W, 4-2
21	vs. Chicago State vs. Radford (2)	W, 6-3 W, 15-3
22	at Wake Forest	L, 0-1
23	vs. Cincinnati (2)	L, 5-11
25	vs. Liberty (3)	L, 1-2
26	vs. Campbell (3)	L, 3-6
МΔ	RCH	
01	vs. IPFW	L, 8-11
01	vs. Illinois-Chicago	W, 4-0
04	ALABAMA A&M	CANCELED
05	ALABAMA A&M	CANCELED
07	SOUTHERN MISS	W, 4-1
80	SOUTHERN MISS	W, 6-4
09	SOUTHERN MISS	L, 1-2
11	ALCORN STATE	W, 11-5
14	ALCORN STATE TENNESSEE*	W, 5-0
15	TENNESSEE*	W, 5-2 L, 1-5
16	TENNESSEE*	L, 1-4
18	WISCONSIN-MILWAUKEE	W, 7-5
19	WISCONSIN-MILWAUKEE	W, 4-3
21	at Ole Miss*	Ĺ, 3-4
22	at Ole Miss*	L, 1-7
23	at Ole Miss*	L, 3-8
25	ARKANSAS-LITTLE ROCK (DH)	POSTPONED
27	at Auburn*	W, 4-3
28	at Auburn*	W, 4-2
29	at Auburn*	L, 3-7
AP		
01	vs. Southern Illinois (4)	L, 2-4
01 02	vs. Southern Illinois (4) vs. Illinois (5)	Postponed
01 02 04	vs. Southern Illinois (4) vs. Illinois (5) GEORGIA*	Postponed L, 1-2 (13)
01 02 04 05	vs. Southern Illinois (4) vs. Illinois (5) GEORGIA* GEORGIA*	Postponed L, 1-2 (13) L, 2-7
01 02 04	vs. Southern Illinois (4) vs. Illinois (5) GEORGIA* GEORGIA* GEORGIA*	Postponed L, 1-2 (13) L, 2-7 W, 4-2
01 02 04 05 06	vs. Southern Illinois (4) vs. Illinois (5) GEORGIA* GEORGIA*	Postponed L, 1-2 (13) L, 2-7
01 02 04 05 06 08	vs. Southern Illinois (4) vs. Illinois (5) GEORGIA* GEORGIA* GEORGIA* MISSOURI STATE	Postponed L, 1-2 (13) L, 2-7 W, 4-2 W, 9-4
01 02 04 05 06 08	vs. Southern Illinois (4) vs. Illinois (5) GEORGIA* GEORGIA* GEORGIA* MISSOURI STATE at Kentucky*	Postponed L, 1-2 (13) L, 2-7 W, 4-2 W, 9-4 W, 8-7
01 02 04 05 06 08 11 12 13 15	vs. Southern Illinois (4) vs. Illinois (5) GEORGIA* GEORGIA* GEORGIA* MISSOURI STATE at Kentucky* at Kentucky* at Kentucky* at Kentucky* at Missouri State	Postponed L, 1-2 (13) L, 2-7 W, 4-2 W, 9-4 W, 8-7 L, 0-12 W, 8-3 L, 0-9
01 02 04 05 06 08 11 12 13 15	vs. Southern Illinois (4) vs. Illinois (5) GEORGIA* GEORGIA* GEORGIA* MISSOURI STATE at Kentucky* at Kentucky* at Kentucky* at Missouri State MISSISSIPPI STATE*	Postponed L, 1-2 (13) L, 2-7 W, 4-2 W, 9-4 W, 8-7 L, 0-12 W, 8-3 L, 0-9 L, 2-3 (11)
01 02 04 05 06 08 11 12 13 15 18	vs. Southern Illinois (4) vs. Illinois (5) GEORGIA* GEORGIA* GEORGIA* MISSOURI STATE at Kentucky* at Kentucky* at Kentucky* at Missouri State MISSISSIPPI STATE* MISSISSIPPI STATE*	Postponed L, 1-2 (13) L, 2-7 W, 4-2 W, 9-4 W, 8-7 L, 0-12 W, 8-3 L, 0-9 L, 2-3 (11) L, 2-6
01 02 04 05 06 08 11 12 13 15 18 19 20	vs. Southern Illinois (4) vs. Illinois (5) GEORGIA* GEORGIA* GEORGIA* MISSOURI STATE at Kentucky* at Kentucky* at Kentucky* at Missouri State MISSISSIPPI STATE* MISSISSIPPI STATE*	Postponed L, 1-2 (13) L, 2-7 W, 4-2 W, 9-4 W, 8-7 L, 0-12 W, 8-3 L, 0-9 L, 2-3 (11) L, 2-6 L, 7-9 (11)
01 02 04 05 06 08 11 12 13 15 18 19 20	vs. Southern Illinois (4) vs. Illinois (5) GEORGIA* GEORGIA* GEORGIA* MISSOURI STATE at Kentucky* at Kentucky* at Kentucky* at Missouri State MISSISSIPPI STATE* MISSISSIPPI STATE* Vs. Wichita State (6)	Postponed L, 1-2 (13) L, 2-7 W, 4-2 W, 9-4 W, 8-7 L, 0-12 W, 8-3 L, 0-9 L, 2-3 (11) L, 2-6 L, 7-9 (11) W, 5-4 (10)
01 02 04 05 06 08 11 12 13 15 18 19 20 22 23	vs. Southern Illinois (4) vs. Illinois (5) GEORGIA* GEORGIA* GEORGIA* MISSOURI STATE at Kentucky* at Kentucky* at Kentucky* at Missouri State MISSISSIPPI STATE* MISSISSIPPI STATE* MISSISSIPPI STATE* vs. Wichita State (6) vs. Illinois (5)	Postponed L, 1-2 (13) L, 2-7 W, 4-2 W, 9-4 W, 8-7 L, 0-12 W, 8-3 L, 0-9 L, 2-3 (11) L, 2-6 L, 7-9 (11) W, 5-4 (10) W, 5-2
01 02 04 05 06 08 11 12 13 15 18 19 20	vs. Southern Illinois (4) vs. Illinois (5) GEORGIA* GEORGIA* GEORGIA* MISSOURI STATE at Kentucky* at Kentucky* at Kentucky* at Missouri State MISSISSIPPI STATE* MISSISSIPPI STATE* MISSISSIPPI STATE* vs. Wichita State (6) vs. Illinois (5) at Florida*	Postponed L, 1-2 (13) L, 2-7 W, 4-2 W, 9-4 W, 8-7 L, 0-12 W, 8-3 L, 0-9 L, 2-3 (11) L, 2-6 L, 7-9 (11) W, 5-4 (10) W, 5-2 L, 1-7
01 02 04 05 06 08 11 12 13 15 18 19 20 22 23 25	vs. Southern Illinois (4) vs. Illinois (5) GEORGIA* GEORGIA* GEORGIA* MISSOURI STATE at Kentucky* at Kentucky* at Kentucky* at Missouri State MISSISSIPPI STATE* MISSISSIPPI STATE* MISSISSIPPI STATE* vs. Wichita State (6) vs. Illinois (5)	Postponed L, 1-2 (13) L, 2-7 W, 4-2 W, 9-4 W, 8-7 L, 0-12 W, 8-3 L, 0-9 L, 2-3 (11) L, 2-6 L, 7-9 (11) W, 5-4 (10) W, 5-2
01 02 04 05 06 08 11 12 13 15 18 19 20 22 23 25 26	vs. Southern Illinois (4) vs. Illinois (5) GEORGIA* GEORGIA* GEORGIA* MISSOURI STATE at Kentucky* at Kentucky* at Kentucky* at Missouri State MISSISSIPPI STATE* MISSISSIPPI STATE* vs. Wichita State (6) vs. Illinois (5) at Florida* at Florida*	Postponed L, 1-2 (13) L, 2-7 W, 4-2 W, 9-4 W, 8-7 L, 0-12 W, 8-3 L, 0-9 L, 2-3 (11) L, 2-6 L, 7-9 (11) W, 5-4 (10) W, 5-2 L, 1-7 L, 0-5
01 02 04 05 06 08 11 12 13 15 18 19 20 22 23 25 26 27	vs. Southern Illinois (4) vs. Illinois (5) GEORGIA* GEORGIA* GEORGIA* MISSOURI STATE at Kentucky* at Kentucky* at Kentucky* at Missouri State MISSISSIPPI STATE* MISSISSIPPI STATE* MISSISSIPPI STATE* vs. Wichita State (6) vs. Illinois (5) at Florida* at Florida* at Florida* SEMO	Postponed L, 1-2 (13) L, 2-7 W, 4-2 W, 9-4 W, 8-7 L, 0-12 W, 8-3 L, 0-9 L, 2-3 (11) L, 2-6 L, 7-9 (11) W, 5-4 (10) W, 5-2 L, 1-7 L, 0-5 L, 5-6 (10)
01 02 04 05 06 08 11 12 13 15 18 19 20 22 23 25 26 27	vs. Southern Illinois (4) vs. Illinois (5) GEORGIA* GEORGIA* GEORGIA* MISSOURI STATE at Kentucky* at Kentucky* at Kentucky* at Missouri State MISSISSIPPI STATE* MISSISSIPPI STATE* MISSISSIPPI STATE* vs. Wichita State (6) vs. Illinois (5) at Florida* at Florida* at Florida* SEMO	Postponed L, 1-2 (13) L, 2-7 W, 4-2 W, 9-4 W, 8-7 L, 0-12 W, 8-3 L, 0-9 L, 2-3 (11) L, 2-6 L, 7-9 (11) W, 5-4 (10) W, 5-2 L, 1-7 L, 0-5 L, 5-6 (10) W, 6-5 (11) L, 3-8
01 02 04 05 06 08 11 12 13 15 18 19 20 22 23 25 26 27 29 MA	vs. Southern Illinois (4) vs. Illinois (5) GEORGIA* GEORGIA* GEORGIA* MISSOURI STATE at Kentucky* at Kentucky* at Kentucky* at Missouri State MISSISSIPPI STATE* MISSISSIPPI STATE* MISSISSIPPI STATE* vs. Wichita State (6) vs. Illinois (5) at Florida* at Florida* at Florida* SEMO Y VANDERBILT* VANDERBILT*	Postponed L, 1-2 (13) L, 2-7 W, 4-2 W, 9-4 W, 8-7 L, 0-12 W, 8-3 L, 0-9 L, 2-3 (11) L, 2-6 L, 7-9 (11) W, 5-4 (10) W, 5-2 L, 1-7 L, 0-5 L, 5-6 (10) W, 6-5 (11) L, 3-8 L, 1-5
01 02 04 05 06 08 11 12 13 15 18 19 20 22 23 25 26 27 29 MA	vs. Southern Illinois (4) vs. Illinois (5) GEORGIA* GEORGIA* GEORGIA* MISSOURI STATE at Kentucky* at Kentucky* at Missouri State MISSISSIPPI STATE* MISSISSIPPI STATE* MISSISSIPPI STATE* vs. Wichita State (6) vs. Illinois (5) at Florida* at Florida* at Florida* SEMO Y VANDERBILT* VANDERBILT* VANDERBILT*	Postponed L, 1-2 (13) L, 2-7 W, 4-2 W, 9-4 W, 8-7 L, 0-12 W, 8-3 L, 0-9 L, 2-3 (11) L, 2-6 L, 7-9 (11) W, 5-4 (10) W, 5-2 L, 1-7 L, 0-5 L, 5-6 (10) W, 6-5 (11) L, 3-8 L, 1-5 L, 1-3
01 02 04 05 06 08 11 12 13 15 18 19 20 22 23 25 26 27 29 MA 02 03 04 06	vs. Southern Illinois (4) vs. Illinois (5) GEORGIA* GEORGIA* GEORGIA* MISSOURI STATE at Kentucky* at Kentucky* at Missouri State MISSISSIPPI STATE* MISSISSIPPI STATE* MISSISSIPPI STATE* vs. Wichita State (6) vs. Illinois (5) at Florida* at Florida* at Florida* SEMO Y VANDERBILT* VANDERBILT* VANDERBILT* ARKANSAS-LITTLE ROCK (DH)	Postponed L, 1-2 (13) L, 2-7 W, 4-2 W, 9-4 W, 8-7 L, 0-12 W, 8-3 L, 0-9 L, 2-3 (11) L, 2-6 L, 7-9 (11) W, 5-4 (10) W, 5-5 (10) W, 6-5 (11) L, 3-8 L, 1-5 L, 1-3 CANCELED
01 02 04 05 06 08 11 12 13 15 18 19 20 22 23 25 26 27 29 MA 06 09	vs. Southern Illinois (4) vs. Illinois (5) GEORGIA* GEORGIA* GEORGIA* MISSOURI STATE at Kentucky* at Kentucky* at Missouri State MISSISSIPPI STATE* MISSISSIPPI STATE* MISSISSIPPI STATE* vs. Wichita State (6) vs. Illinois (5) at Florida* at Florida* at Florida* SEMO Y VANDERBILT* VANDERBILT* VANDERBILT* ARKANSAS-LITTLE ROCK (DH) at South Carolina*	Postponed L, 1-2 (13) L, 2-7 W, 4-2 W, 9-4 W, 8-7 L, 0-12 W, 8-3 L, 0-9 L, 2-3 (11) L, 2-6 L, 7-9 (11) W, 5-4 (10) W, 5-2 L, 1-7 L, 0-5 L, 5-6 (10) W, 6-5 (11) L, 3-8 L, 1-5 L, 1-3 CANCELED L, 2-8
01 02 04 05 06 08 11 12 13 15 18 19 20 22 23 25 26 27 29 MA 06 09 10	vs. Southern Illinois (4) vs. Illinois (5) GEORGIA* GEORGIA* GEORGIA* MISSOURI STATE at Kentucky* at Kentucky* at Kentucky* at Missouri State MISSISSIPPI STATE* MISSISSIPPI STATE* MISSISSIPPI STATE* vs. Wichita State (6) vs. Illinois (5) at Florida* at Florida* at Florida* SEMO Y VANDERBILT* VANDERBILT* VANDERBILT* ARKANSAS-LITTLE ROCK (DH) at South Carolina* at South Carolina*	Postponed L, 1-2 (13) L, 2-7 W, 4-2 W, 9-4 W, 8-7 L, 0-12 W, 8-3 L, 0-9 L, 2-3 (11) W, 5-4 (10) W, 5-2 L, 1-7 L, 0-5 L, 5-6 (10) W, 6-5 (11) L, 3-8 L, 1-5 L, 1-3 CANCELED L, 2-8 L, 1-3
01 02 04 05 06 08 11 12 13 15 18 19 20 22 23 25 26 27 29 MA 06 09 10	vs. Southern Illinois (4) vs. Illinois (5) GEORGIA* GEORGIA* GEORGIA* MISSOURI STATE at Kentucky* at Kentucky* at Kentucky* at Missouri State MISSISSIPPI STATE* MISSISSIPPI STATE* MISSISSIPPI STATE* vs. Wichita State (6) vs. Illinois (5) at Florida* at Florida* at Florida* SEMO Y VANDERBILT* VANDERBILT* VANDERBILT* VANDERBILT* ARKANSAS-LITTLE ROCK (DH) at South Carolina* at South Carolina* at South Carolina*	Postponed L, 1-2 (13) L, 2-7 W, 4-2 W, 9-4 W, 8-7 L, 0-12 W, 8-3 L, 0-9 L, 2-3 (11) W, 5-4 (10) W, 5-2 L, 1-7 L, 0-5 L, 5-6 (10) W, 6-5 (11) L, 3-8 L, 1-5 L, 1-3 CANCELED L, 2-8 L, 1-3 L, 1-3 L, 1-2
01 02 04 05 06 08 11 12 13 15 18 19 20 22 23 25 26 27 29 MA 06 09 10 11 15	vs. Southern Illinois (4) vs. Illinois (5) GEORGIA* GEORGIA* GEORGIA* MISSOURI STATE at Kentucky* at Kentucky* at Kentucky* at Missouri State MISSISSIPPI STATE* MISSISSIPPI STATE* MISSISSIPPI STATE* vs. Wichita State (6) vs. Illinois (5) at Florida* at Florida* at Florida* SEMO Y VANDERBILT* VANDERBILT* VANDERBILT* VANDERBILT* ARKANSAS-LITTLE ROCK (DH) at South Carolina*	Postponed L, 1-2 (13) L, 2-7 W, 4-2 W, 9-4 W, 8-3 L, 0-9 L, 2-3 (11) L, 2-6 L, 7-9 (11) W, 5-4 (10) W, 5-5 L, 5-6 (10) W, 6-5 (11) L, 3-8 L, 1-5 L, 1-3 CANCELED L, 2-8 L, 1-2 L, 1-3 L, 1-2 L, 4-9
01 02 04 05 06 08 11 12 13 15 18 19 20 22 23 25 26 27 29 MA 06 09 10 11 15 16	vs. Southern Illinois (4) vs. Illinois (5) GEORGIA* GEORGIA* GEORGIA* MISSOURI STATE at Kentucky* at Kentucky* at Kentucky* at Kentucky* st Missouri State MISSISSIPPI STATE* MISSISSIPPI STATE* MISSISSIPPI STATE* vs. Wichita State (6) vs. Illinois (5) at Florida* at Florida* at Florida* SEMO Y VANDERBILT* VANDERBILT* VANDERBILT* ARKANSAS-LITTLE ROCK (DH) at South Carolina* ARKANSAS* ARKANSAS*	Postponed L, 1-2 (13) L, 2-7 W, 4-2 W, 9-4 W, 8-3 L, 0-9 L, 2-3 (11) L, 2-6 L, 7-9 (11) W, 5-4 (10) W, 5-5 L, 5-6 (10) W, 6-5 (11) L, 3-8 L, 1-5 L, 1-3 CANCELED L, 2-8 L, 1-2 L, 4-9 L, 0-4
01 02 04 05 06 08 11 12 13 15 18 19 20 22 23 25 26 27 29 MA 06 09 10 11 15 16 17	vs. Southern Illinois (4) vs. Illinois (5) GEORGIA* GEORGIA* GEORGIA* MISSOURI STATE at Kentucky* at Kentucky* at Kentucky* at Missouri State MISSISSIPPI STATE* MISSISSIPPI STATE* MISSISSIPPI STATE* vs. Wichita State (6) vs. Illinois (5) at Florida* at Florida* at Florida* SEMO Y VANDERBILT* VANDERBILT* VANDERBILT* VANDERBILT* ARKANSAS-LITTLE ROCK (DH) at South Carolina*	Postponed L, 1-2 (13) L, 2-7 W, 4-2 W, 9-4 W, 8-7 L, 0-12 W, 8-3 L, 0-9 L, 2-3 (11) W, 5-4 (10) W, 5-2 L, 1-7 L, 0-5 L, 5-6 (10) W, 6-5 (11) L, 2-8 L, 1-3 L, 1-3 L, 1-2 L, 4-9 L, 0-4 L, 5-7 (11)

- (1) Jacksonville, Fla.
- (2) Winston-Salem, N.C.
- (3) Cary, N.C.
- (4) T.R. Hughes Ballpark (O'Fallon, Mo.) (5) Busch Stadium (St. Louis, Mo.)
- (6) Kaufman Stadium (Kansas City)
- All times are Central and subject to change.

SOUTH CAROLINA 2014 SCHEDULE

FEBR	RUARY	
14	BUCKNELL	W, 17-4
15	BUCKNELL	W, 12-2
16	BUCKNELL	W, 12-0
18	PRESBYTERIAN	, W, 4-0
21	EASTERN KENTUCKY	W, 4-0
22	EASTERN KENTUCKY	W, 2-0
23	EASTERN KENTUCKY	W, 6-0
28	CLEMSON	W, 9-6
MAR	СН	
1	vs. Clemson (1)	W, 10-2
2	at Clemson	W, 5-3
4	STETSON	W, 7-1
5	STETSON	W, 4-2
7	BROWN	W, 13-0
8	BROWN	W, 8-0
9	BROWN	W, 1-0
11	FURMAN	W, 5-0
14	OLE MISS*	L, 4-6
15 14	OLE MISS*	W, 5-4 (10)
16	OLE MISS* The Citadel	W, 3-1
18 21		Postponed
22	at Kentucky* at Kentucky*	L, 5-13 L, 1-2
23	at Kentucky*	L, 1-2 W, 8-3
25 25	COLLEGE OF CHARLESTON	W, 4-2
26	COASTAL CAROLINA	W, 4-2 W, 4-0
28	TENNESSEE*	W, 3-2 (14)
29	TENNESSEE*	W, 9-6
30	TENNESSEE*	W, 8-0
APR	IL.	
	_	
1	ΔΡΡΔΙ ΔΟΗΙΔΝ STΔΤΕ	W 2-1
1 3	APPALACHIAN STATE	W, 2-1 W 2-1
3	at Arkansas*	W, 2-1
		W, 2-1 L, 1-4
3 4	at Arkansas* at Arkansas* at Arkansas*	W, 2-1 L, 1-4 L, 0-7
3 4 5	at Arkansas* at Arkansas*	W, 2-1 L, 1-4
3 4 5 8	at Arkansas* at Arkansas* at Arkansas* at Furman (1)	W, 2-1 L, 1-4 L, 0-7 W, 9-2
3 4 5 8 11	at Arkansas* at Arkansas* at Arkansas* at Furman (1) FLORIDA*	W, 2-1 L, 1-4 L, 0-7 W, 9-2 W, 4-1
3 4 5 8 11 12	at Arkansas* at Arkansas* at Arkansas* at Furman (1) FLORIDA* FLORIDA*	W, 2-1 L, 1-4 L, 0-7 W, 9-2 W, 4-1 L, 3-4 (13)
3 4 5 8 11 12 13	at Arkansas* at Arkansas* at Arkansas* at Furman (1) FLORIDA* FLORIDA* FLORIDA*	W, 2-1 L, 1-4 L, 0-7 W, 9-2 W, 4-1 L, 3-4 (13) L, 5-6
3 4 5 8 11 12 13 15	at Arkansas* at Arkansas* at Arkansas* at Furman (1) FLORIDA* FLORIDA* FLORIDA* CHARLESTON SOUTHERN The Citadel at Auburn*	W, 2-1 L, 1-4 L, 0-7 W, 9-2 W, 4-1 L, 3-4 (13) L, 5-6 L, 1-4 L, 8-10 L, 2-4
3 4 5 8 11 12 13 15 16 18	at Arkansas* at Arkansas* at Arkansas* at Furman (1) FLORIDA* FLORIDA* FLORIDA* CHARLESTON SOUTHERN The Citadel at Auburn* at Auburn*	W, 2-1 L, 1-4 L, 0-7 W, 9-2 W, 4-1 L, 3-4 (13) L, 5-6 L, 1-4 L, 8-10 L, 2-4 W, 3-2
3 4 5 8 11 12 13 15 16 18 19 20	at Arkansas* at Arkansas* at Arkansas* at Furman (1) FLORIDA* FLORIDA* FLORIDA* CHARLESTON SOUTHERN The Citadel at Auburn* at Auburn*	W, 2-1 L, 1-4 L, 0-7 W, 9-2 W, 4-1 L, 3-4 (13) L, 5-6 L, 1-4 L, 8-10 L, 2-4 W, 3-2 W, 4-3
3 4 5 8 11 12 13 15 16 18 19 20 22	at Arkansas* at Arkansas* at Arkansas* at Furman (1) FLORIDA* FLORIDA* FLORIDA* CHARLESTON SOUTHERN The Citadel at Auburn* at Auburn* at Auburn* DAVIDSON	W, 2-1 L, 1-4 L, 0-7 W, 9-2 W, 4-1 L, 3-4 (13) L, 5-6 L, 1-4 L, 8-10 L, 2-4 W, 3-2 W, 4-3 W, 8-0
3 4 5 8 11 12 13 15 16 18 19 20 22 23	at Arkansas* at Arkansas* at Arkansas* at Furman (1) FLORIDA* FLORIDA* FLORIDA* CHARLESTON SOUTHERN The Citadel at Auburn* at Auburn* at Auburn* DAVIDSON USC UPSTATE	W, 2-1 L, 1-4 L, 0-7 W, 9-2 W, 4-1 L, 3-4 (13) L, 5-6 L, 1-4 L, 8-10 L, 2-4 W, 3-2 W, 4-3 W, 8-0 W, 6-1
3 4 5 8 11 12 13 15 16 18 19 20 22 23 25	at Arkansas* at Arkansas* at Arkansas* at Furman (1) FLORIDA* FLORIDA* FLORIDA* CHARLESTON SOUTHERN The Citadel at Auburn* at Auburn* at Auburn* DAVIDSON USC UPSTATE ALABAMA*	W, 2-1 L, 1-4 L, 0-7 W, 9-2 W, 4-1 L, 3-4 (13) L, 5-6 L, 1-4 L, 8-10 L, 2-4 W, 3-2 W, 4-3 W, 8-0 W, 6-1 W, 9-3
3 4 5 8 11 12 13 15 16 18 19 20 22 23 25 26	at Arkansas* at Arkansas* at Arkansas* at Furman (1) FLORIDA* FLORIDA* FLORIDA* CHARLESTON SOUTHERN The Citadel at Auburn* at Auburn* at Auburn* DAVIDSON USC UPSTATE ALABAMA* ALABAMA*	W, 2-1 L, 1-4 L, 0-7 W, 9-2 W, 4-1 L, 3-4 (13) L, 5-6 L, 1-4 L, 8-10 L, 2-4 W, 3-2 W, 4-3 W, 8-0 W, 6-1 W, 9-3 L, 1-2
3 4 5 8 11 12 13 15 16 18 19 20 22 23 25 26 27	at Arkansas* at Arkansas* at Arkansas* at Furman (1) FLORIDA* FLORIDA* FLORIDA* CHARLESTON SOUTHERN The Citadel at Auburn* at Auburn* at Auburn* DAVIDSON USC UPSTATE ALABAMA*	W, 2-1 L, 1-4 L, 0-7 W, 9-2 W, 4-1 L, 3-4 (13) L, 5-6 L, 1-4 L, 8-10 L, 2-4 W, 3-2 W, 4-3 W, 8-0 W, 6-1 W, 9-3
3 4 5 8 11 12 13 15 16 18 19 20 22 23 25 26 27	at Arkansas* at Arkansas* at Arkansas* at Furman (1) FLORIDA* FLORIDA* FLORIDA* CHARLESTON SOUTHERN The Citadel at Auburn* at Auburn* at Auburn* DAVIDSON USC UPSTATE ALABAMA* ALABAMA* ALABAMA*	W, 2-1 L, 1-4 L, 0-7 W, 9-2 W, 4-1 L, 3-4 (13) L, 5-6 L, 1-4 L, 8-10 L, 2-4 W, 3-2 W, 4-3 W, 8-0 W, 6-1 W, 9-3 L, 1-2 W, 9-3
3 4 5 8 11 12 13 15 16 18 19 20 22 23 25 26 27 MAY	at Arkansas* at Arkansas* at Arkansas* at Furman (1) FLORIDA* FLORIDA* FLORIDA* CHARLESTON SOUTHERN The Citadel at Auburn* at Auburn* at Auburn* DAVIDSON USC UPSTATE ALABAMA* ALABAMA* at Georgia*	W, 2-1 L, 1-4 L, 0-7 W, 9-2 W, 4-1 L, 3-4 (13) L, 5-6 L, 1-4 L, 8-10 L, 2-4 W, 3-2 W, 4-3 W, 8-0 W, 6-1 W, 9-3 L, 1-2 W, 9-3
3 4 5 8 11 12 13 15 16 18 19 20 22 23 25 26 27 MAY	at Arkansas* at Arkansas* at Arkansas* at Furman (1) FLORIDA* FLORIDA* FLORIDA* CHARLESTON SOUTHERN The Citadel at Auburn* at Auburn* at Auburn* DAVIDSON USC UPSTATE ALABAMA* ALABAMA* ALABAMA* at Georgia* at Georgia* at Georgia*	W, 2-1 L, 1-4 L, 0-7 W, 9-2 W, 4-1 L, 3-4 (13) L, 5-6 L, 1-4 L, 8-10 L, 2-4 W, 3-2 W, 4-3 W, 8-0 W, 6-1 W, 9-3 L, 1-2 W, 9-3
3 4 5 8 11 12 13 15 16 18 19 20 22 23 25 26 27 MAY	at Arkansas* at Arkansas* at Arkansas* at Furman (1) FLORIDA* FLORIDA* FLORIDA* CHARLESTON SOUTHERN The Citadel at Auburn* at Auburn* at Auburn* at Auburn* at Auburn* at Aubarn* ALABAMA* ALABAMA* ALABAMA* at Georgia* at Georgia* at Georgia*	W, 2-1 L, 1-4 L, 0-7 W, 9-2 W, 4-1 L, 3-4 (13) L, 5-6 L, 1-4 L, 8-10 L, 2-4 W, 3-2 W, 4-3 W, 8-0 W, 6-1 W, 9-3 L, 1-2 W, 9-3 L, 1-3 W, 5-2 L, 3-5
3 4 5 8 11 12 13 15 16 18 19 20 22 23 25 26 27 MAY 2	at Arkansas* at Arkansas* at Arkansas* at Furman (1) FLORIDA* FLORIDA* FLORIDA* CHARLESTON SOUTHERN The Citadel at Auburn* at Auburn* at Auburn* at Auburn* at Auburn* at Aubarn* ALABAMA* ALABAMA* ALABAMA* ALABAMA* at Georgia* at Georgia* at Georgia* at Georgia* WOFFORD	W, 2-1 L, 1-4 L, 0-7 W, 9-2 W, 4-1 L, 3-4 (13) L, 5-6 L, 1-4 L, 8-10 L, 2-4 W, 3-2 W, 4-3 W, 6-1 W, 9-3 L, 1-2 W, 9-3 L, 1-3 W, 5-2 L, 3-5 W, 15-1
3 4 5 8 11 12 13 15 16 18 19 20 22 23 25 26 27 MAY 2 3 4 7 9	at Arkansas* at Arkansas* at Arkansas* at Furman (1) FLORIDA* FLORIDA* FLORIDA* CHARLESTON SOUTHERN The Citadel at Auburn* at Auburn* at Auburn* DAVIDSON USC UPSTATE ALABAMA* ALABAMA* ALABAMA* at Georgia* at Georgia* at Georgia* at Georgia* WOFFORD MISSOURI*	W, 2-1 L, 1-4 L, 0-7 W, 9-2 W, 4-1 L, 3-4 (13) L, 5-6 L, 1-4 L, 8-10 L, 2-4 W, 3-2 W, 4-3 W, 6-1 W, 9-3 L, 1-2 W, 9-3 L, 1-3 W, 5-2 L, 3-5 W, 15-1 W, 8-2
3 4 5 8 11 12 13 15 16 18 19 20 22 23 25 26 27 MAY 2 3 4 7 9 10	at Arkansas* at Arkansas* at Arkansas* at Furman (1) FLORIDA* FLORIDA* FLORIDA* CHARLESTON SOUTHERN The Citadel at Auburn* at Auburn* at Auburn* DAVIDSON USC UPSTATE ALABAMA* ALABAMA* ALABAMA* at Georgia* at Georgia* at Georgia* at Georgia* WOFFORD MISSOURI* MISSOURI*	W, 2-1 L, 1-4 L, 0-7 W, 9-2 W, 4-1 L, 3-4 (13) L, 5-6 L, 1-4 U, 3-2 W, 4-3 W, 8-0 W, 6-1 W, 9-3 L, 1-2 W, 9-3 L, 1-3 W, 5-2 L, 3-5 W, 15-1 W, 8-2 W, 3-1
3 4 5 8 11 12 13 15 16 18 19 20 22 23 25 26 27 MAY 2 3 4 7 9	at Arkansas* at Arkansas* at Arkansas* at Furman (1) FLORIDA* FLORIDA* FLORIDA* CHARLESTON SOUTHERN The Citadel at Auburn* at Auburn* at Auburn* DAVIDSON USC UPSTATE ALABAMA* ALABAMA* ALABAMA* at Georgia* at Georgia* at Georgia* at Georgia* WOFFORD MISSOURI*	W, 2-1 L, 1-4 L, 0-7 W, 9-2 W, 4-1 L, 3-4 (13) L, 5-6 L, 1-4 L, 8-10 L, 2-4 W, 3-2 W, 4-3 W, 6-1 W, 9-3 L, 1-2 W, 9-3 L, 1-3 W, 5-2 L, 3-5 W, 15-1 W, 8-2 W, 3-1 W, 2-1
3 4 5 8 11 12 13 15 16 18 19 20 22 23 25 26 27 MAY 2 3 4 7 9 10 11	at Arkansas* at Arkansas* at Arkansas* at Furman (1) FLORIDA* FLORIDA* FLORIDA* CHARLESTON SOUTHERN The Citadel at Auburn* at Auburn* at Auburn* DAVIDSON USC UPSTATE ALABAMA* ALABAMA* ALABAMA* at Georgia* at Georgia* at Georgia* at Georgia* WOFFORD MISSOURI* MISSOURI* MISSOURI*	W, 2-1 L, 1-4 L, 0-7 W, 9-2 W, 4-1 L, 3-4 (13) L, 5-6 L, 1-4 L, 8-10 L, 2-4 W, 3-2 W, 4-1 W, 9-3 L, 1-2 W, 9-3 L, 1-2 W, 5-2 L, 3-5 W, 15-1 W, 8-2 W, 3-1 W, 2-1 W, 10-1
3 4 5 8 11 12 13 15 16 18 19 20 22 23 25 26 27 MAY 2 3 4 7 9 10 11 13	at Arkansas* at Arkansas* at Arkansas* at Furman (1) FLORIDA* FLORIDA* FLORIDA* CHARLESTON SOUTHERN The Citadel at Auburn* at Auburn* at Auburn* DAVIDSON USC UPSTATE ALABAMA* ALABAMA* ALABAMA* ALABAMA* ALABAMA* ALABAMA* AT Georgia* at Georgia* at Georgia* at Georgia* WOFFORD MISSOURI* MISSOURI* MISSOURI* THE CITADEL	W, 2-1 L, 1-4 L, 0-7 W, 9-2 W, 4-1 L, 3-4 (13) L, 5-6 L, 1-4 L, 8-10 L, 2-4 W, 3-2 W, 4-3 W, 6-1 W, 9-3 L, 1-2 W, 9-3 L, 1-3 W, 5-2 L, 3-5 W, 15-1 W, 8-2 W, 3-1 W, 2-1
3 4 5 8 11 12 13 15 16 18 19 20 22 23 25 26 27 MAY 2 3 4 7 9 10 11 13 15	at Arkansas* at Arkansas* at Arkansas* at Furman (1) FLORIDA* FLORIDA* FLORIDA* CHARLESTON SOUTHERN The Citadel at Auburn* at Auburn* at Auburn* DAVIDSON USC UPSTATE ALABAMA* ALABAMA* ALABAMA* ALABAMA* ALABAMA* ALABAMA* AT Georgia* AT	W, 2-1 L, 1-4 L, 0-7 W, 9-2 W, 4-1 L, 3-4 (13) L, 5-6 L, 1-4 L, 8-10 L, 2-4 W, 3-2 W, 4-3 W, 6-1 W, 9-3 L, 1-2 W, 9-3 L, 1-2 W, 9-3 L, 1-3 W, 5-2 L, 3-5 W, 15-1 W, 8-2 W, 3-1 W, 2-1 W, 4-3 (10)

*SEC Game • Home Games in BOLD CAPS

(1) Greenville, S.C. (Fluor Field)

All times Eastern

Dates and times subject to change

TENNESSEE 2014 SCHEDULE

EED	RUARY	
16		W 2 2
10	PURDUE PURDUE	W, 3-0 W, 20-2
17	PURDUE	W, 20-2 W, 8-2
19	APPALACHIAN STATE	W, 5-3
21	UNLV	W, 8-7
22	UNLV	W, 5-4
23	UNLV	W, 4-2
28	QUINNIPIAC	W, 13-2
MAR	CH	
1	QUINNIPIAC	W, 4-3 (10)
2	QUINNIPIAC	W, 9-4
4 5	LA SALLE LA SALLE	W, 14-0
5	Arizona State	W, 10-2 L, 1-3
8	Arizona State	W, 6-5
9	Arizona State	W, 6-4
11	Middle Tennessee	W, 2-0
14	Missouri*	L, 2-5
15	Missouri*	W, 5-1
16	Missouri*	W, 4-1
18	AUSTIN PEAY	W, 8-7 (12)
21	AUBURN*	L, 2-3
22	AUBURN*	L, 2-4
23 28	AUBURN* South Carolina*	W, 8-6 L, 2-3 (14)
29	South Carolina*	L, 2-3 (14)
30	South Carolina*	L, 0-8
APR		2,00
APR 1	ETSU	L, 2-3
=		
4 5	VANDERBILT* VANDERBILT*	L, 4-6 W, 10-9
4	VANDERBILT*	L, 4-6
4 5	VANDERBILT* VANDERBILT*	L, 4-6 W, 10-9 W, 7-0 W, 10-1
4 5 6 8 10	VANDERBILT* VANDERBILT* VANDERBILT* Tennessee Tech Georgia* (ESPNU)	L, 4-6 W, 10-9 W, 7-0
4 5 6 8 10 11	VANDERBILT* VANDERBILT* VANDERBILT* Tennessee Tech Georgia* (ESPNU) Georgia*	L, 4-6 W, 10-9 W, 7-0 W, 10-1 W, 5-3 L, 1-4
4 5 6 8 10 11 12	VANDERBILT* VANDERBILT* VANDERBILT* Tennessee Tech Georgia* (ESPNU) Georgia* Georgia*	L, 4-6 W, 10-9 W, 7-0 W, 10-1 W, 5-3 L, 1-4 L, 4-7
4 5 6 8 10 11 12 15	VANDERBILT* VANDERBILT* VANDERBILT* Tennessee Tech Georgia* (ESPNU) Georgia* Georgia* vs. Virginia Tech-#	L, 4-6 W, 10-9 W, 7-0 W, 10-1 W, 5-3 L, 1-4 L, 4-7 Canceled
4 5 6 8 10 11 12 15 16	VANDERBILT* VANDERBILT* VANDERBILT* Tennessee Tech Georgia* (ESPNU) Georgia* Georgia* vs. Virginia Tech-# WESTERN CAROLINA	L, 4-6 W, 10-9 W, 7-0 W, 10-1 W, 5-3 L, 1-4 L, 4-7 Canceled W, 6-2
4 5 6 8 10 11 12 15 16 18	VANDERBILT* VANDERBILT* VANDERBILT* Tennessee Tech Georgia* (ESPNU) Georgia* Georgia* vs. Virginia Tech-# WESTERN CAROLINA ALABAMA*	L, 4-6 W, 10-9 W, 7-0 W, 10-1 W, 5-3 L, 1-4 L, 4-7 Canceled W, 6-2 L, 5-8
4 5 6 8 10 11 12 15 16 18 19	VANDERBILT* VANDERBILT* VANDERBILT* Tennessee Tech Georgia* (ESPNU) Georgia* Georgia* vs. Virginia Tech-# WESTERN CAROLINA ALABAMA* ALABAMA*	L, 4-6 W, 10-9 W, 7-0 W, 10-1 W, 5-3 L, 1-4 L, 4-7 Canceled W, 6-2 L, 5-8 L, 6-7
4 5 6 8 10 11 12 15 16 18	VANDERBILT* VANDERBILT* VANDERBILT* Tennessee Tech Georgia* (ESPNU) Georgia* Georgia* vs. Virginia Tech-# WESTERN CAROLINA ALABAMA*	L, 4-6 W, 10-9 W, 7-0 W, 10-1 W, 5-3 L, 1-4 L, 4-7 Canceled W, 6-2 L, 5-8 L, 6-7 W, 10-9
4 5 6 8 10 11 12 15 16 18 19 20	VANDERBILT* VANDERBILT* VANDERBILT* Tennessee Tech Georgia* (ESPNU) Georgia* Georgia* vs. Virginia Tech-# WESTERN CAROLINA ALABAMA* ALABAMA* ALABAMA*	L, 4-6 W, 10-9 W, 7-0 W, 10-1 W, 5-3 L, 1-4 L, 4-7 Canceled W, 6-2 L, 5-8 L, 6-7
4 5 6 8 10 11 12 15 16 18 19 20	VANDERBILT* VANDERBILT* VANDERBILT* Tennessee Tech Georgia* (ESPNU) Georgia* Georgia* vs. Virginia Tech-# WESTERN CAROLINA ALABAMA* ALABAMA* ALABAMA* ETSU	L, 4-6 W, 10-9 W, 7-0 W, 10-1 W, 5-3 L, 1-4 L, 4-7 Canceled W, 6-2 L, 5-8 L, 6-7 W, 10-9 L, 7-9
4 5 6 8 10 11 12 15 16 18 19 20 22 25 26 27	VANDERBILT* VANDERBILT* VANDERBILT* Tennessee Tech Georgia* (ESPNU) Georgia* Georgia* vs. Virginia Tech-# WESTERN CAROLINA ALABAMA* ALABAMA* ALABAMA* ETSU LSU*	L, 4-6 W, 10-9 W, 7-0 W, 10-1 W, 5-3 L, 1-4 L, 4-7 Canceled W, 6-2 L, 5-8 L, 6-7 W, 10-9 L, 7-9 L, 7-8 W, 6-3 L, 4-9
4 5 6 8 10 11 12 15 16 18 19 20 22 25 26 27 29	VANDERBILT* VANDERBILT* VANDERBILT* Tennessee Tech Georgia* (ESPNU) Georgia* Georgia* vs. Virginia Tech-# WESTERN CAROLINA ALABAMA* ALABAMA* ALABAMA* ETSU LSU* LSU* MIDDLE TENNESSEE	L, 4-6 W, 10-9 W, 7-0 W, 10-1 W, 5-3 L, 1-4 L, 4-7 Canceled W, 6-2 L, 5-8 L, 6-7 W, 10-9 L, 7-9 L, 7-8 W, 6-3
4 5 6 8 10 11 12 15 16 18 19 20 22 25 26 27	VANDERBILT* VANDERBILT* VANDERBILT* Tennessee Tech Georgia* (ESPNU) Georgia* Georgia* vs. Virginia Tech-# WESTERN CAROLINA ALABAMA* ALABAMA* ALABAMA* ETSU LSU* LSU* MIDDLE TENNESSEE	L, 4-6 W, 10-9 W, 7-0 W, 10-1 W, 5-3 L, 1-4 L, 4-7 Canceled W, 6-2 L, 5-8 L, 6-7 W, 10-9 L, 7-9 L, 7-8 W, 6-3 L, 4-9
4 5 6 8 10 11 12 15 16 18 19 20 22 25 26 27 29 MAY	VANDERBILT* VANDERBILT* VANDERBILT* Tennessee Tech Georgia* (ESPNU) Georgia* Georgia* vs. Virginia Tech-# WESTERN CAROLINA ALABAMA* ALABAMA* ALABAMA* LSU* LSU* LSU* LSU* LSU* LSU* LSU* LSU	L, 4-6 W, 10-9 W, 7-0 W, 10-1 W, 5-3 L, 1-4 L, 4-7 Canceled W, 6-2 L, 5-8 L, 6-7 W, 10-9 L, 7-9 L, 7-8 W, 6-3 L, 4-9 CANCELED
4 5 6 8 10 11 12 15 16 18 19 20 22 25 26 27 29 MAY	VANDERBILT* VANDERBILT* VANDERBILT* Tennessee Tech Georgia* (ESPNU) Georgia* Georgia* vs. Virginia Tech-# WESTERN CAROLINA ALABAMA* ALABAMA* ALABAMA* LSU* LSU* LSU* LSU* LSU* LSU* LSU* LSU	L, 4-6 W, 10-9 W, 7-0 W, 10-1 W, 5-3 L, 1-4 L, 4-7 Canceled W, 6-2 L, 5-8 L, 6-7 W, 10-9 L, 7-9 L, 7-8 W, 6-3 L, 4-9 CANCELED L, 1-15 W, 8-2
4 5 6 8 10 11 12 15 16 18 19 20 22 25 26 27 29 MAY 1 2	VANDERBILT* VANDERBILT* VANDERBILT* Tennessee Tech Georgia* (ESPNU) Georgia* Georgia* vs. Virginia Tech-# WESTERN CAROLINA ALABAMA* ALABAMA* ALABAMA* LSU* LSU* LSU* LSU* LSU* LSU* LSU* LSU	L, 4-6 W, 10-9 W, 7-0 W, 10-1 W, 5-3 L, 1-4 L, 4-7 Canceled W, 6-2 L, 5-8 L, 6-7 W, 10-9 L, 7-9 L, 7-8 W, 6-3 L, 4-9 CANCELED L, 1-15 W, 8-2 W, 5-1
4 5 6 8 10 11 12 15 16 18 19 20 22 25 26 27 29 MAY 1 2	VANDERBILT* VANDERBILT* VANDERBILT* Tennessee Tech Georgia* (ESPNU) Georgia* Georgia* vs. Virginia Tech-# WESTERN CAROLINA ALABAMA* ALABAMA* ALABAMA* LSU* LSU* LSU* LSU* LSU* LSU* LSU* LSU	L, 4-6 W, 10-9 W, 7-0 W, 10-1 W, 5-3 L, 1-4 L, 4-7 Canceled W, 6-2 L, 5-8 L, 6-7 W, 10-9 L, 7-9 L, 7-8 W, 6-3 L, 4-9 CANCELED L, 1-15 W, 8-2 W, 5-1 L, 5-7
4 5 6 8 10 11 12 15 16 18 19 20 22 25 26 27 29 MAY 1 2 3 6 9	VANDERBILT* VANDERBILT* VANDERBILT* Tennessee Tech Georgia* (ESPNU) Georgia* Georgia* vs. Virginia Tech-# WESTERN CAROLINA ALABAMA* ALABAMA* ALABAMA* LSU* LSU* LSU* LSU* LSU* LSU* LSU* LSU	L, 4-6 W, 10-9 W, 7-0 W, 10-1 W, 5-3 L, 1-4 L, 4-7 Canceled W, 6-2 L, 5-8 L, 6-7 W, 10-9 L, 7-9 L, 7-8 W, 6-3 L, 4-9 CANCELED L, 1-15 W, 8-2 W, 5-1 L, 5-7 W, 4-2
4 5 6 8 10 11 12 15 16 18 19 20 22 25 26 27 29 MAY 1 2 3 6 9 10	VANDERBILT* VANDERBILT* VANDERBILT* Tennessee Tech Georgia* (ESPNU) Georgia* Georgia* vs. Virginia Tech-# WESTERN CAROLINA ALABAMA* ALABAMA* ALABAMA* LSU* LSU* LSU* LSU* LSU* LSU* LSU* LSU	L, 4-6 W, 10-9 W, 7-0 W, 10-1 W, 5-3 L, 1-4 L, 4-7 Canceled W, 6-2 L, 5-8 L, 6-7 W, 10-9 L, 7-9 L, 7-8 W, 6-3 L, 4-9 CANCELED L, 1-15 W, 8-2 W, 5-1 L, 5-7 W, 4-2 L, 0-1 (10)
4 5 6 8 10 11 12 15 16 18 19 20 22 25 26 27 29 MAY 1 2 3 6 9	VANDERBILT* VANDERBILT* VANDERBILT* Tennessee Tech Georgia* (ESPNU) Georgia* Georgia* vs. Virginia Tech-# WESTERN CAROLINA ALABAMA* ALABAMA* ALABAMA* LSU* LSU* LSU* LSU* LSU* LSU* LSU* LSU	L, 4-6 W, 10-9 W, 7-0 W, 10-1 W, 5-3 L, 1-4 L, 4-7 Canceled W, 6-2 L, 5-8 L, 6-7 W, 10-9 L, 7-9 L, 7-8 W, 6-3 L, 4-9 CANCELED L, 1-15 W, 8-2 W, 5-1 L, 5-7 W, 4-2 L, 0-1 (10) L, 3-4 (12)
4 5 6 8 10 11 12 15 16 18 19 20 22 25 26 27 29 MAY 1 2 3 6 9 10 11	VANDERBILT* VANDERBILT* VANDERBILT* Tennessee Tech Georgia* (ESPNU) Georgia* Georgia* vs. Virginia Tech-# WESTERN CAROLINA ALABAMA* ALABAMA* ALABAMA* LSU* LSU* LSU* LSU* LSU* LSU* LSU* LSU	L, 4-6 W, 10-9 W, 7-0 W, 10-1 W, 5-3 L, 1-4 L, 4-7 Canceled W, 6-2 L, 5-8 L, 6-7 W, 10-9 L, 7-9 L, 7-8 W, 6-3 L, 4-9 CANCELED L, 1-15 W, 8-2 W, 5-1 L, 5-7 W, 4-2 L, 0-1 (10)
4 5 6 8 10 11 12 15 16 18 19 20 22 25 26 27 29 MAY 1 2 3 6 9 10 11 13	VANDERBILT* VANDERBILT* VANDERBILT* Tennessee Tech Georgia* (ESPNU) Georgia* Georgia* vs. Virginia Tech-# WESTERN CAROLINA ALABAMA* ALABAMA* ALABAMA* LSU* LSU* LSU* LSU* LSU* LSU* LSU* LSU	L, 4-6 W, 10-9 W, 7-0 W, 10-1 W, 5-3 L, 1-4 L, 4-7 Canceled W, 6-2 L, 5-8 L, 6-7 W, 10-9 L, 7-9 L, 7-8 W, 6-3 L, 4-9 CANCELED L, 1-15 W, 8-2 W, 5-1 L, 5-7 W, 4-2 L, 0-1 (10) L, 3-4 (12) W, 14-13 (12)
4 5 6 8 10 11 12 15 16 18 19 20 22 25 26 27 29 MAY 1 2 3 6 9 10 11 13 15 16 17 18 19 10 10 11 10 10 10 10 10 10 10 10 10 10	VANDERBILT* VANDERBILT* VANDERBILT* Tennessee Tech Georgia* (ESPNU) Georgia* Georgia* vs. Virginia Tech-# WESTERN CAROLINA ALABAMA* ALABAMA* ALABAMA* LSU* LSU* LSU* LSU* LSU* LSU* LSU* LSU	L, 4-6 W, 10-9 W, 7-0 W, 10-1 W, 5-3 L, 1-4 L, 4-7 Canceled W, 6-2 L, 5-8 L, 6-7 W, 10-9 L, 7-9 L, 7-8 W, 6-3 L, 4-9 CANCELED L, 1-15 W, 8-2 W, 5-1 L, 5-7 W, 4-2 L, 0-1 (10) L, 3-4 (12) W, 14-13 (12) L, 5-6 (11) L, 2-4 W, 7-5
4 5 6 8 10 11 12 15 16 18 19 20 22 25 26 27 29 MAY 1 2 3 6 9 10 11 11 12 15 16 18 19 10 10 10 10 10 10 10 10 10 10 10 10 10	VANDERBILT* VANDERBILT* VANDERBILT* Tennessee Tech Georgia* (ESPNU) Georgia* Georgia* vs. Virginia Tech-# WESTERN CAROLINA ALABAMA* ALABAMA* ALABAMA* LSU* LSU* LSU* LSU* LSU* LSU* LSU* LSU	L, 4-6 W, 10-9 W, 7-0 W, 10-1 W, 5-3 L, 1-4 L, 4-7 Canceled W, 6-2 L, 5-8 L, 6-7 W, 10-9 L, 7-9 L, 7-8 W, 6-3 L, 4-9 CANCELED L, 1-15 W, 8-2 W, 5-1 L, 5-7 W, 4-2 L, 0-1 (10) L, 3-4 (12) W, 14-13 (12) L, 5-6 (11) L, 2-4

^{*}SEC Game • Home Games in BOLD CAPS # – Hokie-Smokey Classic (LewisGale Field/ Salem, Va.)

All times Eastern and subject to change.

TEXAS A&M 2014 SCHEDULE

FEBRUARY

14	NORTHEASTERN	W, 10-2
15	NORTHEASTERN	W, 11-2
16	NORTHEASTERN	W, 1-0
18	STEPHEN F. AUSTIN	W, 12-3
21	SACRAMENTO STATE	L, 0-1
22	SACRAMENTO STATE	W, 7-5
23 25	SACRAMENTO STATE HOUSTON BAPTIST	W, 5-0
23 28	at Fresno State	W, 5-1 L, 0-5
MAR		2,00
		1.5.4
1 2	at Fresno State at Fresno State	L, 5-6
4	at UT Arlington	L, 0-1 W, 5-4
5	TEXAS SOUTHERN	W, 6-0
7	LOUISIANA TECH	W, 5-3
8	LOUISIANA TECH	W, 6-5
9	LOUISIANA TECH	L, 1-5
11	UT PAN AMERICAN	W, 13-0
12	UT PAN AMERICAN	W, 6-2
14	at Auburn*	L, 0-4
15	at Auburn*	L, 2-5
16	at Auburn*	W, 9-0
18	COLUMBIA	W, 8-7
21	FLORIDA*	L, 3-5 (11)
22	FLORIDA*	W, 5-4
23	FLORIDA*	W, 4-3 (11)
25	SAM HOUSTON STATE	L, 1-8
28	at Georgia*	L, 2-3
29	at Georgia*	L, 1-6
30	at Georgia*	W, 9-5
APR		
APR		L. 8-10
APR 1 4	HOUSTON ALABAMA*	L, 8-10 L, 1-5
1	HOUSTON	L, 1-5
1	HOUSTON ALABAMA*	-
1 4 5	HOUSTON ALABAMA* ALABAMA*	L, 1-5 W, 13-8
1 4 5 6	HOUSTON ALABAMA* ALABAMA* ALABAMA*	L, 1-5 W, 13-8 L, 4-6
1 4 5 6 8	HOUSTON ALABAMA* ALABAMA* ALABAMA* PRAIRIE VIEW A&M	L, 1-5 W, 13-8 L, 4-6 W, 8-2
1 4 5 6 8	HOUSTON ALABAMA* ALABAMA* ALABAMA* PRAIRIE VIEW A&M at Vanderbilt*	L, 1-5 W, 13-8 L, 4-6 W, 8-2 W, 10-4
1 4 5 6 8 11 12	HOUSTON ALABAMA* ALABAMA* ALABAMA* PRAIRIE VIEW A&M at Vanderbilt* at Vanderbilt*	L, 1-5 W, 13-8 L, 4-6 W, 8-2 W, 10-4 L, 5-8
1 4 5 6 8 11 12 13	HOUSTON ALABAMA* ALABAMA* ALABAMA* PRAIRIE VIEW A&M at Vanderbilt* at Vanderbilt* at Vanderbilt*	L, 1-5 W, 13-8 L, 4-6 W, 8-2 W, 10-4 L, 5-8 W, 8-2
1 4 5 6 8 11 12 13 16	HOUSTON ALABAMA* ALABAMA* PRAIRIE VIEW A&M at Vanderbilt* at Vanderbilt* At Vanderbilt*	L, 1-5 W, 13-8 L, 4-6 W, 8-2 W, 10-4 L, 5-8 W, 8-2 W, 20-2
1 4 5 6 8 11 12 13 16 18	HOUSTON ALABAMA* ALABAMA* PRAIRIE VIEW A&M at Vanderbilt* at Vanderbilt* AVanderbilt* ABILENE CHRISTIAN KENTUCKY*	L, 1-5 W, 13-8 L, 4-6 W, 8-2 W, 10-4 L, 5-8 W, 8-2 W, 20-2 L, 3-6
1 4 5 6 8 11 12 13 16 18 19	HOUSTON ALABAMA* ALABAMA* ALABAMA* PRAIRIE VIEW A&M at Vanderbilt* at Vanderbilt* ABILENE CHRISTIAN KENTUCKY* KENTUCKY*	L, 1-5 W, 13-8 L, 4-6 W, 8-2 W, 10-4 L, 5-8 W, 8-2 W, 20-2 L, 3-6 L, 4-11
1 4 5 6 8 11 12 13 16 18 19 20	HOUSTON ALABAMA* ALABAMA* PRAIRIE VIEW A&M at Vanderbilt* at Vanderbilt* ABILENE CHRISTIAN KENTUCKY* KENTUCKY*	L, 1-5 W, 13-8 L, 4-6 W, 8-2 W, 10-4 L, 5-8 W, 8-2 W, 20-2 L, 3-6 L, 4-11 W, 14-2 W, 6-5 L, 1-5
1 4 5 6 8 11 12 13 16 18 19 20 22	HOUSTON ALABAMA* ALABAMA* PRAIRIE VIEW A&M at Vanderbilt* at Vanderbilt* ABILENE CHRISTIAN KENTUCKY* KENTUCKY* at Rice	L, 1-5 W, 13-8 L, 4-6 W, 8-2 W, 10-4 L, 5-8 W, 8-2 W, 20-2 L, 3-6 L, 4-11 W, 14-2 W, 6-5
1 4 5 6 8 11 12 13 16 18 19 20 22 24	HOUSTON ALABAMA* ALABAMA* PRAIRIE VIEW A&M at Vanderbilt* at Vanderbilt* ABILENE CHRISTIAN KENTUCKY* KENTUCKY* at Rice at Mississippi State*	L, 1-5 W, 13-8 L, 4-6 W, 8-2 W, 10-4 L, 5-8 W, 8-2 W, 20-2 L, 3-6 L, 4-11 W, 14-2 W, 6-5 L, 1-5
1 4 5 6 8 11 12 13 16 18 19 20 22 24 25	HOUSTON ALABAMA* ALABAMA* PRAIRIE VIEW A&M at Vanderbilt* at Vanderbilt* ABILENE CHRISTIAN KENTUCKY* KENTUCKY* at Rice at Mississippi State* at Mississippi State*	L, 1-5 W, 13-8 L, 4-6 W, 8-2 W, 10-4 L, 5-8 W, 8-2 W, 20-2 L, 3-6 L, 4-11 W, 14-2 W, 6-5 L, 1-5 W, 6-3
1 4 5 6 8 11 12 13 16 18 19 20 22 24 25 26	HOUSTON ALABAMA* ALABAMA* PRAIRIE VIEW A&M at Vanderbilt* at Vanderbilt* ABILENE CHRISTIAN KENTUCKY* KENTUCKY* KENTUCKY* at Rice at Mississippi State* at Mississippi State* at Mississippi State* at Mississippi State* TEXAS STATE	L, 1-5 W, 13-8 L, 4-6 W, 8-2 W, 10-4 L, 5-8 W, 8-2 W, 20-2 L, 3-6 L, 4-11 W, 14-2 W, 6-5 L, 1-5 W, 6-3 W, 6-4
1 4 5 6 8 11 12 13 16 18 19 20 22 24 25 26 29	HOUSTON ALABAMA* ALABAMA* PRAIRIE VIEW A&M at Vanderbilt* at Vanderbilt* ABILENE CHRISTIAN KENTUCKY* KENTUCKY* KENTUCKY* at Rice at Mississippi State* at Mississippi State* at Mississippi State* at Mississippi State* TEXAS STATE	L, 1-5 W, 13-8 L, 4-6 W, 8-2 W, 10-4 L, 5-8 W, 8-2 W, 20-2 L, 3-6 L, 4-11 W, 14-2 W, 6-5 L, 1-5 W, 6-3 W, 6-4
1 4 5 6 8 11 12 13 16 18 19 20 22 24 25 26 29 MAY	HOUSTON ALABAMA* ALABAMA* PRAIRIE VIEW A&M at Vanderbilt* at Vanderbilt* ABILENE CHRISTIAN KENTUCKY* KENTUCKY* at Rice at Mississippi State*	L, 1-5 W, 13-8 L, 4-6 W, 8-2 W, 10-4 L, 5-8 W, 8-2 W, 20-2 L, 3-6 L, 4-11 W, 14-2 W, 6-5 L, 1-5 W, 6-3 W, 6-4 W, 9-2
1 4 5 6 8 11 12 13 16 18 19 20 22 24 25 26 29 MAY 2	HOUSTON ALABAMA* ALABAMA* PRAIRIE VIEW A&M at Vanderbilt* at Vanderbilt* ABILENE CHRISTIAN KENTUCKY* KENTUCKY* KENTUCKY* at Rice at Mississippi State* at Mississippi State* at Mississippi State* at Mississippi State* TEXAS STATE	L, 1-5 W, 13-8 L, 4-6 W, 8-2 W, 10-4 L, 5-8 W, 8-2 W, 20-2 L, 3-6 L, 4-11 W, 14-2 W, 6-5 L, 1-5 W, 6-3 W, 9-2 L, 4-5 (10)
1 4 5 6 8 11 12 13 16 18 19 20 22 24 25 26 29 MAY 2 3	HOUSTON ALABAMA* ALABAMA* PRAIRIE VIEW A&M at Vanderbilt* at Vanderbilt* ABILENE CHRISTIAN KENTUCKY* KENTUCKY* KENTUCKY* at Rice at Mississippi State* LSU* LSU* LSU*	L, 1-5 W, 13-8 L, 4-6 W, 8-2 W, 10-4 L, 5-8 W, 8-2 W, 20-2 L, 3-6 L, 4-11 W, 14-2 W, 6-5 U, 0-3 W, 6-4 W, 9-2 L, 4-5 (10) W, 3-2
1 4 5 6 8 11 12 13 16 18 19 20 22 24 25 26 29 MAY 2 3 4	HOUSTON ALABAMA* ALABAMA* PRAIRIE VIEW A&M at Vanderbilt* at Vanderbilt* ABILENE CHRISTIAN KENTUCKY* KENTUCKY* KENTUCKY* at Rice at Mississippi State* at Mississippi State* at Mississippi State* at Mississippi State* LSU* LSU* LSU*	L, 1-5 W, 13-8 L, 4-6 W, 8-2 W, 10-4 L, 5-8 W, 8-2 W, 20-2 L, 3-6 L, 4-11 W, 14-2 W, 6-5 U, 0-3 W, 6-4 W, 9-2 L, 4-5 (10) W, 3-2 W, 4-3
1 4 5 6 8 11 12 13 16 18 19 20 22 24 25 26 29 MAY 2 3 4 9	HOUSTON ALABAMA* ALABAMA* PRAIRIE VIEW A&M at Vanderbilt* at Vanderbilt* at Vanderbilt* ABILENE CHRISTIAN KENTUCKY* KENTUCKY* KENTUCKY* at Rice at Mississippi State* at Mississippi State* at Mississippi State* at Mississippi State* LSU* LSU* LSU* at Arkansas*	L, 1-5 W, 13-8 L, 4-6 W, 8-2 W, 10-4 L, 5-8 W, 8-2 W, 20-2 L, 3-6 L, 4-11 W, 14-2 W, 6-5 U, 0-3 W, 6-4 W, 9-2 L, 4-5 (10) W, 3-2 W, 4-3 L, 2-3
1 4 5 6 8 11 12 13 16 18 19 20 22 24 25 26 29 MAY 2 3 4 9 10	HOUSTON ALABAMA* ALABAMA* PRAIRIE VIEW A&M at Vanderbilt* at Vanderbilt* at Vanderbilt* ABILENE CHRISTIAN KENTUCKY* KENTUCKY* KENTUCKY* at Rice at Mississippi State* at Arkansas* at Arkansas*	L, 1-5 W, 13-8 L, 4-6 W, 8-2 W, 10-4 L, 5-8 W, 8-2 W, 20-2 L, 3-6 L, 4-11 W, 14-2 W, 6-5 W, 6-3 W, 6-4 W, 9-2 L, 4-5 (10) W, 3-2 W, 4-3 L, 2-3 L, 3-7
1 4 5 6 8 11 12 13 16 18 19 20 22 24 25 26 29 MAY 2 3 4 9 10 11	HOUSTON ALABAMA* ALABAMA* PRAIRIE VIEW A&M at Vanderbilt* at Vanderbilt* at Vanderbilt* ABILENE CHRISTIAN KENTUCKY* KENTUCKY* KENTUCKY* at Rice at Mississippi State* at Mississippi State* at Mississippi State* at Mississippi State* at Arkansas* at Arkansas* at Arkansas* at Arkansas*	L, 1-5 W, 13-8 L, 4-6 W, 8-2 W, 10-4 L, 5-8 W, 8-2 W, 20-2 L, 3-6 L, 4-11 W, 14-2 W, 6-5 U, 0-3 W, 6-4 W, 9-2 L, 4-5 (10) W, 3-2 W, 4-3 L, 2-3 L, 3-7 W, 6-5 (10)
1 4 5 6 8 11 12 13 16 18 19 20 22 24 25 26 29 MAY 2 3 4 9 10 11 13	HOUSTON ALABAMA* ALABAMA* PRAIRIE VIEW A&M at Vanderbilt* at Vanderbilt* at Vanderbilt* ABILENE CHRISTIAN KENTUCKY* KENTUCKY* KENTUCKY* at Rice at Mississippi State* at Mississippi State* at Mississippi State* at Mississippi State* at Arkansas* at Arkansas* at Arkansas* SAM HOUSTON STATE	L, 1-5 W, 13-8 L, 4-6 W, 8-2 W, 10-4 L, 5-8 W, 8-2 W, 20-2 L, 3-6 L, 4-11 W, 14-2 W, 6-5 U, 0-3 W, 6-4 W, 9-2 L, 3-7 W, 6-5 (10) W, 3-1 L, 4-8 L, 2-4
1 4 5 6 8 11 12 13 16 18 19 20 22 24 25 26 29 MAY 2 3 4 9 10 11 13 15	HOUSTON ALABAMA* ALABAMA* PRAIRIE VIEW A&M at Vanderbilt* at Vanderbilt* at Vanderbilt* ABILENE CHRISTIAN KENTUCKY* KENTUCKY* KENTUCKY* at Rice at Mississippi State* at Mississippi State* at Mississippi State* at Mississippi State* at Arkansas* at Arkansas* at Arkansas* at Arkansas* at Arkansas* SAM HOUSTON STATE OLE MISS* OLE MISS* OLE MISS*	L, 1-5 W, 13-8 L, 4-6 W, 8-2 W, 10-4 L, 5-8 W, 8-2 W, 20-2 L, 3-6 L, 4-11 W, 14-2 W, 6-5 L, 1-5 W, 6-3 W, 9-2 L, 4-5 (10) W, 3-2 W, 4-3 L, 2-3 L, 3-7 W, 6-5 (10) W, 3-1 L, 4-8 L, 2-4 W, 9-6
1 4 5 6 8 11 12 13 16 18 19 20 22 24 25 26 29 MAY 2 3 4 9 10 11 13 15 16	HOUSTON ALABAMA* ALABAMA* PRAIRIE VIEW A&M at Vanderbilt* at Vanderbilt* at Vanderbilt* ABILENE CHRISTIAN KENTUCKY* KENTUCKY* KENTUCKY* at Rice at Mississippi State* at Mississippi State* at Mississippi State* at Mississippi State* at Arkansas* at Arkansas* at Arkansas* at Arkansas* SAM HOUSTON STATE OLE MISS* OLE MISS*	L, 1-5 W, 13-8 L, 4-6 W, 8-2 W, 10-4 L, 5-8 W, 8-2 W, 20-2 L, 3-6 L, 4-11 W, 14-2 W, 6-5 U, 0-3 W, 6-4 W, 9-2 L, 3-7 W, 6-5 (10) W, 3-1 L, 4-8 L, 2-4

^{*}SEC Game • Home Games in BOLD CAPS

VANDERBILT 2014 SCHEDULE

FER		
	RUARY	
14	at Long Beach State	W, 5-2
15	at Long Beach State	W, 6-0
16	at Long Beach State	W, 6-2
19	LIPSCOMB	W, 5-1
21	UIC	W, 14-1
22	UIC	W, 2-0
23	UIC	W, 12-1
25	WESTERN KENTUCKY	L, 2-3
26	EVANSVILLE	L, 3-8
28	STANFORD	W, 4-1
MAI	PCH	
1	STANFORD	W, 5-1
2	STANFORD	W, 4-2
4	TENNESSEE TECH	W, 4-2 W, 4-0
5	at Middle Tennessee St.	W, 4-3
7	WINTHROP	
8	WINTHROP	W, 9-1
_		W, 5-0
9	WINTHROP	W, 4-1
11	EASTERN ILLINOIS	W, 11-2
14	LSU*	L, 2-4
15	LSU* (FSN)	W, 5-3
16	LSU*	W, 9-3
18	at Belmont	W, 8-4
21	at Mississippi State* (CSS)	L, 2-17
22	at Mississippi State* (ESPNU)	L, 3-6
23	at Mississippi State*	W, 5-1
25	BELMONT	W, 2-1
28	KENTUCKY*	L, 2-4
29	KENTUCKY*	W, 9-3
30	KENTUCKY* (ESPNU)	W, 6-2
APR		
1	TENNESSEE-MARTIN	W, 5-0
	at Tennessee*	W, 6-4
4		
5	at Tennessee* (CSS)	
5	at Tennessee*	L, 0-7
5 6 8	at Tennessee* INDIANA STATE	L, 0-7 W, 6-2
5 6 8 11	at Tennessee* INDIANA STATE TEXAS A&M*	L, 0-7 W, 6-2 L, 4-10
5 6 8 11 12	at Tennessee* INDIANA STATE TEXAS A&M* TEXAS A&M*	L, 0-7 W, 6-2 L, 4-10 W, 8-5
5 6 8 11 12 13	at Tennessee* INDIANA STATE TEXAS A&M* TEXAS A&M* TEXAS A&M*	L, 0-7 W, 6-2 L, 4-10 W, 8-5 L, 2-8
5 6 8 11 12 13	at Tennessee* INDIANA STATE TEXAS A&M* TEXAS A&M* TEXAS A&M* MIDDLE TENNESSEE STATE	L, 0-7 W, 6-2 L, 4-10 W, 8-5 L, 2-8 W, 19-1
5 6 8 11 12 13 15	at Tennessee* INDIANA STATE TEXAS A&M* TEXAS A&M* TEXAS A&M* MIDDLE TENNESSEE STATE at Arkansas*	L, 0-7 W, 6-2 L, 4-10 W, 8-5 L, 2-8 W, 19-1 L, 2-6
5 6 8 11 12 13	at Tennessee* INDIANA STATE TEXAS A&M* TEXAS A&M* TEXAS A&M* MIDDLE TENNESSEE STATE at Arkansas* at Arkansas*	L, 0-7 W, 6-2 L, 4-10 W, 8-5 L, 2-8 W, 19-1 L, 2-6
5 6 8 11 12 13 15	at Tennessee* INDIANA STATE TEXAS A&M* TEXAS A&M* TEXAS A&M* MIDDLE TENNESSEE STATE at Arkansas* at Arkansas* at Arkansas* (ESPN)	L, 0-7 W, 6-2 L, 4-10 W, 8-5 L, 2-8 W, 19-1 L, 2-6 W , 2-1 (10) L, 1-3
5 6 8 11 12 13 15 18	at Tennessee* INDIANA STATE TEXAS A&M* TEXAS A&M* TEXAS A&M* MIDDLE TENNESSEE STATE at Arkansas* at Arkansas* at Arkansas* (ESPN) at Memphis	L, 0-7 W, 6-2 L, 4-10 W, 8-5 L, 2-8 W, 19-1 L, 2-6 W, 2-1 (10) L, 1-3 W, 2-1
5 6 8 11 12 13 15 18 19 20	at Tennessee* INDIANA STATE TEXAS A&M* TEXAS A&M* TEXAS A&M* MIDDLE TENNESSEE STATE at Arkansas* at Arkansas* at Arkansas* (ESPN) at Memphis GEORIGA*	L, 0-7 W, 6-2 L, 4-10 W, 8-5 L, 2-8 W, 19-1 L, 2-6 W, 2-1 (10) L, 1-3 W, 2-1 W, 12-9
5 6 8 11 12 13 15 18 19 20 22 25 26	at Tennessee* INDIANA STATE TEXAS A&M* TEXAS A&M* TEXAS A&M* MIDDLE TENNESSEE STATE at Arkansas* at Arkansas* at Arkansas* (ESPN) at Memphis GEORIGA* GEORIGA* GEORIGA*	L, 0-7 W, 6-2 L, 4-10 W, 8-5 L, 2-8 W, 19-1 L, 2-6 W, 2-1 (10) L, 1-3 W, 2-1 W, 12-9 W, 11-0
5 6 8 11 12 13 15 18 19 20 22 25	at Tennessee* INDIANA STATE TEXAS A&M* TEXAS A&M* TEXAS A&M* MIDDLE TENNESSEE STATE at Arkansas* at Arkansas* at Arkansas* (ESPN) at Memphis GEORIGA*	L, 0-7 W, 6-2 L, 4-10 W, 8-5 L, 2-8 W, 19-1 L, 2-6 W, 2-1 (10) L, 1-3 W, 2-1 W, 12-9 W, 11-0
5 6 8 11 12 13 15 18 19 20 22 25 26	at Tennessee* INDIANA STATE TEXAS A&M* TEXAS A&M* TEXAS A&M* MIDDLE TENNESSEE STATE at Arkansas* at Arkansas* at Arkansas* GEORIGA* GEORIGA* GEORIGA*	L, 0-7 W, 6-2 L, 4-10 W, 8-5 L, 2-8 W, 19-1 L, 2-6 W, 2-1 (10) L, 1-3 W, 2-1 W, 12-9 W, 11-0
5 6 8 11 12 13 15 18 19 20 22 25 26 27	at Tennessee* INDIANA STATE TEXAS A&M* TEXAS A&M* TEXAS A&M* MIDDLE TENNESSEE STATE at Arkansas* at Arkansas* at Arkansas* GEORIGA* GEORIGA* GEORIGA*	L, 0-7 W, 6-2 L, 4-10 W, 8-5 L, 2-8 W, 19-1 L, 2-6 W, 2-1 (10 L, 1-3 W, 2-1 W, 12-9 W, 11-0 W, 6-1
5 6 8 11 12 13 15 18 19 20 22 25 26 27	at Tennessee* INDIANA STATE TEXAS A&M* TEXAS A&M* TEXAS A&M* MIDDLE TENNESSEE STATE at Arkansas* at Arkansas* at Arkansas* (ESPN) at Memphis GEORIGA* GEORIGA* GEORIGA*	L, 0-7 W, 6-2 L, 4-10 W, 8-5 L, 2-8 W, 19-1 L, 2-6 W, 2-1 (10) L, 1-3 W, 2-1 W, 12-9 W, 11-0 W, 6-1
5 6 8 11 12 13 15 18 19 20 22 25 26 27	at Tennessee* INDIANA STATE TEXAS A&M* TEXAS A&M* TEXAS A&M* MIDDLE TENNESSEE STATE at Arkansas* at Arkansas* at Arkansas* (ESPN) at Memphis GEORIGA* GEORIGA* GEORIGA* GEORIGA*	L, 0-7 W, 6-2 L, 4-10 W, 8-5 L, 2-8 W, 19-1 L, 2-6 W, 2-1 (10) L, 1-3 W, 2-1 W, 12-9 W, 11-0 W, 6-1
5 6 8 11 12 13 15 18 19 20 22 25 26 27 MAY	at Tennessee* INDIANA STATE TEXAS A&M* TEXAS A&M* TEXAS A&M* MIDDLE TENNESSEE STATE at Arkansas* at Arkansas* at Arkansas* (ESPN) at Memphis GEORIGA* GEORIGA* GEORIGA* GEORIGA* at Missouri* at Missouri*	L, 0-7 W, 6-2 L, 4-10 W, 8-5 L, 2-8 W, 19-1 L, 2-6 W, 2-1 (10) L, 1-3 W, 2-1 W, 12-9 W, 11-0 W, 6-1 W, 8-3 W, 5-1 W, 3-1
5 6 8 11 12 13 15 18 19 20 22 25 26 27 MAY	at Tennessee* INDIANA STATE TEXAS A&M* TEXAS A&M* TEXAS A&M* MIDDLE TENNESSEE STATE at Arkansas* at Arkansas* at Arkansas* (ESPN) at Memphis GEORIGA* GEORIGA* GEORIGA* At Missouri* at Missouri* at Missouri* at Missouri*	L, 0-7 W, 6-2 L, 4-10 W, 8-5 L, 2-8 W, 19-1 L, 2-6 W, 2-1 (10) L, 1-3 W, 2-1 W, 11-0 W, 6-1 W, 8-3 W, 5-1 L, 7-11
5 6 8 11 12 13 15 18 19 20 22 25 26 27 MAY 2 3 4 6	at Tennessee* INDIANA STATE TEXAS A&M* TEXAS A&M* TEXAS A&M* MIDDLE TENNESSEE STATE at Arkansas* at Arkansas* at Arkansas* (ESPN) at Memphis GEORIGA* GEORIGA* GEORIGA* GEORIGA* at Missouri* at Missouri* at Missouri* at Missouri* LOUISVILLE	L, 0-7 W, 6-2 L, 4-10 W, 8-5 L, 2-8 W, 19-1 L, 2-6 W, 2-1 (10) L, 1-3 W, 2-1 W, 12-9 W, 11-0 W, 6-1 W, 8-3 W, 5-1 L, 7-11 L, 0-1
5 6 8 11 12 13 15 18 19 20 22 25 26 27 MAY 2 3 4 6 8	at Tennessee* INDIANA STATE TEXAS A&M* TEXAS A&M* TEXAS A&M* MIDDLE TENNESSEE STATE at Arkansas* at Arkansas* at Arkansas* (ESPN) at Memphis GEORIGA* GEORIGA* GEORIGA* At Missouri* at Missouri* at Missouri* at Missouri* at Missouri* LOUISVILLE at Florida* (ESPNU) at Florida*	L, 0-7 W, 6-2 L, 4-10 W, 8-5 L, 2-8 W, 19-1 L, 2-6 W, 2-1 (10) L, 1-3 W, 2-1 W, 12-9 W, 11-0 W, 6-1 W, 8-3 L, 7-11 L, 0-1 W, 3-0
5 6 8 11 12 13 15 18 19 20 22 25 26 27 MAY 2 3 4 6 8 9 10	at Tennessee* INDIANA STATE TEXAS A&M* TEXAS A&M* TEXAS A&M* MIDDLE TENNESSEE STATE at Arkansas* at Arkansas* at Arkansas* (ESPN) at Memphis GEORIGA* GEORIGA* GEORIGA* at Missouri* at Missouri* at Missouri* at Missouri* LOUISVILLE at Florida* (ESPNU)	L, 0-7 W, 6-2 L, 4-10 W, 8-5 L, 2-8 W, 19-1 L, 2-6 W, 2-1 (10) L, 1-3 W, 2-1 W, 12-9 W, 11-0 W, 6-1 W, 8-3 W, 5-1 U, 0-1 W, 3-0 W. 16-2
5 6 8 11 12 13 15 18 19 20 22 25 26 27 MAY 2 3 4 6 8 9	at Tennessee* INDIANA STATE TEXAS A&M* TEXAS A&M* TEXAS A&M* MIDDLE TENNESSEE STATE at Arkansas* at Arkansas* at Arkansas* (ESPN) at Memphis GEORIGA* GEORIGA* GEORIGA* At Missouri* at Missouri* at Missouri* at Missouri* at Florida* (ESPNU) at Florida* at Florida*	L, 0-7 W, 6-2 L, 4-10 W, 8-5 L, 2-8 W, 19-1 L, 2-6 W, 2-1 (10) L, 1-3 W, 2-1 W, 12-9 W, 11-0 W, 6-1 W, 8-3 W, 5-1 W, 3-1 L, 7-11 L, 0-1 W, 3-0 W, 16-2 W, 10-4
5 6 8 11 12 13 15 18 19 20 22 25 26 27 MAY 2 3 4 6 8 9 10 13	at Tennessee* INDIANA STATE TEXAS A&M* TEXAS A&M* TEXAS A&M* MIDDLE TENNESSEE STATE at Arkansas* at Arkansas* at Arkansas* (ESPN) at Memphis GEORIGA* GEORIGA* GEORIGA* At Missouri* at Missouri* at Missouri* at Missouri* at Florida* (ESPNU) at Florida* at Florida* at Florida* SEMO SOUTH CAROLINA*	L, 0-7 W, 6-2 L, 4-10 W, 8-5 L, 2-8 W, 19-1 L, 2-6 W, 2-1 (10) L, 1-3 W, 2-1 W, 12-9 W, 11-0 W, 6-1 W, 8-3 W, 5-1 U, 3-1 L, 7-11 L, 0-1 W, 3-0 W, 16-2 W, 10-4 L, 3-4 (10)
5 6 8 11 12 13 15 18 19 20 22 25 26 27 MAY 2 3 4 6 8 9 10 13 15	at Tennessee* INDIANA STATE TEXAS A&M* TEXAS A&M* TEXAS A&M* MIDDLE TENNESSEE STATE at Arkansas* at Arkansas* at Arkansas* (ESPN) at Memphis GEORIGA* GEORIGA* GEORIGA* At Missouri* at Missouri* at Missouri* at Missouri* at Florida* (ESPNU) at Florida* at Florida* (FSN) SEMO	L, 9-10 L, 0-7 W, 6-2 L, 4-10 W, 8-5 L, 2-8 W, 19-1 L, 2-6 W, 2-1 (10) L, 1-3 W, 2-1 W, 12-9 W, 11-0 W, 6-1 W, 8-3 W, 5-1 L, 7-11 L, 0-1 W, 3-0 W, 16-2 W, 10-4 L, 3-4 (10) W, 9-3 L, 3-6

^{*}SEC Game • Home Games in BOLD CAPS All times Central and subject to change.



The Southeastern Conference

Setting the Standard for Intercollegiate Athletics

Baseball

he Southeastern Conference, with its storied 80-year history of athletic achievements and academic excellence, has built perhaps the greatest tradition of intercollegiate competition in baseball of any league in the country since its inception in 1933.

The SEC posted another tremendous season in 2013 as the conference had nine teams earn selection to NCAA postseason play with LSU and Mississippi State advancing to the College World Series. A SEC squad has now appeared in the College World Series 28 of the last 29 years. Mississippi State advanced to the National Championship Series, marking the ninth time since 2000 a SEC team played for the national championship in Omaha and sixth in a row. LSU won the SEC tournament title over Vanderbilt. Vanderbilt won the SEC regular-season title with a 26-3 conference record, while LSU won the Western Division with a 23-7 record.

The Southeastern Conference boasts 12 former National Players of the Year (Florida's Mike Zunino won in 2012), 11 Baseball America Coach of the Year and 10 Collegiate Baseball Coach of the Year honors. Also, 161 student-athletes have been named first-team All-American, six of which came in 2013.

Three SEC players were taken in the first round of the 2013 Major League Baseball Amateur Draft, held in June in New York City. Mississippi State's Hunter Renfroe was selected 13th overall by San Diego. Jonathan Crawford of Florida was selected 20th by Detroit, while Arkansas' Ryne Stanek was 27th by Tampa Bay. With those three selections this year, the SEC has now had a first round selection in each year since 1991 and 96 total in the first round during that time.

The SEC drew a record of over 2.25 million fans to its on-campus ballparks in 2013, the seventh year in a row to draw over 1.6 million. Nine SEC teams drew in excess of 100,000 fans to their parks in 2013. The SEC averaged nearly 5,000 fans per game in 2013, the seventh straight year to exceed the 4,000 mark. The SEC Baseball Tournament drew a new record-high of 134,496 fans in 2013, 7,912 per game. The event has become the Birmingham metro's highest attended sporting event annually, second in the state only to NASCAR races at Talladega. Birmingham Magazine recently named it the top sporting event in the Birmingham area. The SEC Championship Game was broadcast nationally on ESPN2, with the semifinals airing nation-wide on ESPNews for the first time in 2012.

Notes

- The SEC has sent 48 teams to the College World Series since 1990. That was accomplished despite no SEC teams making the field in 1992. LSU has been to Omaha 13 times, Florida eight times, South Carolina six times, Georgia and Mississippi State five times, while Alabama, Arkansas and Tennessee have been three times each. Auburn has been twice.
- SEC teams have won nine of the last 23 national championships, with LSU winning six (1991, 1993, 1996, 1997, 2000, 2009), South Carolina winning two (2010, 2011) and Georgia claiming the 1990 title. The SEC has finished runner up seven times in that time, 1997, 2002, 2005, 2008, 2011, 2012 and 2013.
- SEC teams are 98-85 since 1990 in Omaha, a 53.6 winning percentage. Not counting games against each other, the SEC has posted a 73-60 record in the College World Series since 1990, a 54.9 winning percentage.
- The SEC has played 46 games in the "Final Four" of the College World Series since 1990, an average of over 1.5 per year. Only five times, 1992,1994, 2003, 2006 and 2007 has the SEC failed to get a team to the "Final Four" of the CWS.
- The SEC has averaged nearly eight games played per year in the College World Series since 1990. In 2004, 12 of the 15 games played in Omaha involved a SEC team. In 1997, the SEC had a team in 13 of the 14 games played in the CWS. Since 1990, an SEC team has played in 158 of the 344 games in the College World Series, an amazing 46 percent of games. SEC teams played in 8 of the 14 in 2013.
- The SEC has sent 10 of its 12 schools to the College World Series since 1990 Alabama, Arkansas, Auburn, Florida, Georgia, LSU, Mississippi State, South Carolina, Tennessee and Vanderbilt. Ole Miss has played in four Super Regionals the last nine seasons. Texas A&M also advanced three times since 1990 prior to joining SEC.
- Since 1990, 162 SEC squads have been invited to the NCAA Tournament, an average over seven per season. The SEC set yet another NCAA record in 2004, 2005, 2008 and 2013 with nine teams earning postseason births. The SEC also had a NCAA-record five teams earn regional host sites in 2004 and 2006.
- The SEC has had an NCAA-high 11 different teams compete in the 60-year history of the College World Series. In those appearances, the conference has registered a 120-123 record, a 49.4 winning percentage.
- Since 1990, 31 SEC squads have posted 50+ wins, while 117 have won 40+ games in a season.
- The SEC posted a 254-104 record against non-conference foes in 2013, a 70.9 winning percentage.
- SEC teams have also been strong in the polls. Since 1990, 116 conference teams have appeared in the final ESPN/USA Today Coaches poll.

Setting the Standard of Excellence in Collegiate Baseball

February 11, 2014 FOR IMMEDIATE RELEASE Contact: Chuck Dunlap Twitter: @SEC Chuck

LEAGUE COACHES NARROWLY SELECT SOUTH CAROLINA TO WIN 2014 SEC BASEBALL CROWN

LSU, Mississippi State and Vanderbilt Also Receive Votes

The South Carolina Gamecocks are predicted to win the 2014 Southeastern Conference baseball championship by a slim one-vote margin, as voted by the league's 14 baseball coaches in the 23rd annual preseason SEC poll.

The Gamecocks, ranked No. 14 nationally in the preseason USA Today Coaches' Poll, seek to capture their fourth SEC Championship. LSU and Mississippi State, ranked second and fourth in the USA Today poll respectively, received four votes each in the overall vote.

LSU has 15 SEC Championships in its program's history, while Mississippi State has 10, the last of which came in 1989. Vanderbilt also received one vote to win the league title.

Since 1996, the SEC has named a regular season champion as well as a tournament champion. Prior to 1996, the tournament champion was considered the SEC Champion.

In addition to picking a preseason SEC champion, the league's head coaches voted a predicted order of finish in the SEC Eastern and Western Divisions. In the Western Division, LSU was the narrow favorite with 84 of a possible 91 points. Mississippi State came in second with 83 points, with Alabama and Texas A&M tied at third with 58. South Carolina received 86 points in the Eastern Division. Vanderbilt was second with 82, while Florida finished third with 69.

Points were compiled on a 7-6-5-4-3-2-1 basis for each division. Coaches were not allowed to vote for their own team. Each coach also voted for one team as an overall conference champion.

The 2014 SEC regular season begins Friday, February 14, with conference play set to begin Friday, March 14. The SEC Tournament will be played at Hoover Metropolitan Stadium in Hoover, Ala., May 20-25. The 2013 SEC Baseball Tournament drew over 134,000 fans, a new record-high for the event. Eight times in the last 11 years the tournament has surpassed the six-digit mark in total attendance.

Eastern I	Division	, v	Vestern Division
<u>Team</u>	Pts.	<u>Team</u>	Pts.
1) South Carolina (9)	86	1) LSU (6)	84
2) Vanderbilt (5)	82	2) Miss. State (7)	83
3) Florida	69	3) Alabama	58
4) Kentucky	47	Texas A&M (1) 58
5) Tennessee	39	5) Arkansas	44
6) Georgia	38	6) Ole Miss	35
7) Missouri	24	7) Auburn	21

SEC Champion: South Carolina (5); LSU (4), Mississippi State (4); Vanderbilt (1)

NCAA Statistics

Southeastern - 2013-14 Baseball Ranking Summary thru games 05/25/2014

Statistic	Team	National Rank	Value National Leader	Value
Base on Balls (296 ranked)	Mississippi St.	15	257 Florida St.	319
	Kentucky	17	254	
	South Carolina	51	227	
	Georgia	62	224	
	Florida	78	217	
	Tennessee	78	217	
	LSU	87	213	
	Arkansas	104	209	
	Texas A&M	115	206	
	Vanderbilt	119	204	
	Auburn	148	192	
	Missouri	154	191	
	Ole Miss	170	184	
	Alabama	213	164	
Batting Average (296 ranked)	Ole Miss	14	0.303 Delaware St.	0.331
gg. (,	Kentucky	16	0.302	
	LSU	57	0.286	
	Texas A&M	60	0.286	
	South Carolina	84	0.280	
	Vanderbilt	89	0.278	
	Alabama	90	0.278	
	Tennessee	112	0.276	
	Mississippi St.	112	0.275	
	Auburn	147	0.270	
	Florida	166	0.267	
	Arkansas	183	0.263	
	Georgia	224	0.256	
	Missouri	276	0.242	
Complete Games (0 ranked)				
Double Plays (294 ranked)	Arkansas	23	57 Georgia Tech	73
,,,,,,,,,,,,,,,,,,,,,,,,,,,,,,,,,,,,,,,	Florida	25	56	
	Kentucky	28	55	
	Georgia	40	53	
	Ole Miss	49	52	
	Auburn	53	51	
	Alabama	69	49	
	Vanderbilt	69	49	
	I			
	Mississippi St.	82	47	
	South Carolina	94	46	
	LSU	147	41	
	Missouri	147	41	
	Tennessee	171	39	
	Texas A&M	265	29	
Double Plays Per Game (296 ranked)	Kentucky	38	0.95 Tulane	1.21
	Georgia	42	0.95	
	Arkansas	50	0.93	
	Florida	58	0.92	
	Auburn	65	0.91	
	Ole Miss	79	0.88	
	Alabama	84	0.88	
	Vanderbilt	100	0.83	
	Mississippi St.	119	0.80	
	South Carolina	121	0.79	
	Missouri	134	0.77	
	Tennessee	171	0.72	
			0.60	
	LSU	202	0.69	
	LSU Texas A&M	202 286	0.51	1.10
Doubles (296 ranked)	LSU Texas A&M Vanderbilt	202 286 7	0.51 122 William & Mary	149
Doubles (296 ranked)	LSU Texas A&M Vanderbilt Kentucky	202 286 7 15	0.51 122 William & Mary 116	149
Doubles (296 ranked)	LSU Texas A&M Vanderbilt Kentucky LSU	202 286 7 15 19	0.51 122 William & Mary 116 112	149
Doubles (296 ranked)	LSU Texas A&M Vanderbilt Kentucky LSU Ole Miss	202 286 7 15 19 39	0.51 122 William & Mary 116 112 104	149
Doubles (296 ranked)	LSU Texas A&M Vanderbilt Kentucky LSU Ole Miss Texas A&M	202 286 7 15 19 39 88	0.51 122 William & Mary 116 112 104 93	149
Doubles (296 ranked)	LSU Texas A&M Vanderbilt Kentucky LSU Ole Miss Texas A&M Arkansas	202 286 7 15 19 39 88 122	0.51 122 William & Mary 116 112 104 93 87	149
Dαubles (296 ranked)	LSU Texas A&M Vanderbilt Kentucky LSU Ole Miss Texas A&M Arkansas South Carolina	202 286 7 15 19 39 88 122 136	0.51 122 William & Mary 116 112 104 93 87 84	149
Doubles (296 ranked)	LSU Texas A&M Vanderbilt Kentucky LSU Ole Miss Texas A&M Arkansas	202 286 7 15 19 39 88 122	0.51 122 William & Mary 116 112 104 93 87	149
Doubles (296 ranked)	LSU Texas A&M Vanderbilt Kentucky LSU Ole Miss Texas A&M Arkansas South Carolina Tennessee Alabama	202 286 7 15 19 39 88 122 136	0.51 122 William & Mary 116 112 104 93 87 84 82 79	149
Doubles (296 ranked)	LSU Texas A&M Vanderbilt Kentucky LSU Ole Miss Texas A&M Arkansas South Carolina Tennessee	202 286 7 15 19 39 88 122 136 148	0.51 122 William & Mary 116 112 104 93 87 84 82	149
Doubles (296 ranked)	LSU Texas A&M Vanderbilt Kentucky LSU Ole Miss Texas A&M Arkansas South Carolina Tennessee Alabama	202 286 7 15 19 39 88 122 136 148 167	0.51 122 William & Mary 116 112 104 93 87 84 82 79	149
Doubles (296 ranked)	LSU Texas A&M Vanderbilt Kentucky LSU Ole Miss Texas A&M Arkansas South Carolina Tennessee Alabama Florida	202 286 7 15 19 39 88 122 136 148 167	0.51 122 William & Mary 116 112 104 93 87 84 82 79 75	149
Doubles (296 ranked)	LSU Texas A&M Vanderbilt Kentucky LSU Ole Miss Texas A&M Arkansas South Carolina Tennessee Alabama Florida Missouri Georgia	202 286 7 15 19 39 88 122 136 148 167 193 193 231	0.51 122 William & Mary 116 112 104 93 87 84 82 79 75 75 69	149
Doubles (296 ranked)	LSU Texas A&M Vanderbilt Kentucky LSU Ole Miss Texas A&M Arkansas South Carolina Tennessee Alabama Florida Missouri Georgia Mississippi St.	202 286 7 15 19 39 88 122 136 148 167 193 231 248	0.51 122 William & Mary 116 112 104 93 87 84 82 79 75 75 69 66	149
Doubles (296 ranked) Doubles Per Game (296 ranked)	LSU Texas A&M Vanderbilt Kentucky LSU Ole Miss Texas A&M Arkansas South Carolina Tennessee Alabama Florida Missouri Georgia	202 286 7 15 19 39 88 122 136 148 167 193 193 231	0.51 122 William & Mary 116 112 104 93 87 84 82 79 75 75 69	2.66

LSU						
Texas A&M		LSU	31	1.90		
Tennessee		Ole Miss	68	1.76		
South Cardina		Texas A&M	110	1.63		
Arkansas 191 1.43 Alabama 190 1.41 Alabama 190 1.42 Alabama 191 1.43 Alabama 1.62 1.62 Alabama 1.63 1.63 Alabama 1.64 1.63 Alabama 1.65 1.63 Alabama 1.65		Tennessee	157	1.52		
Missauri 196 1.42		South Carolina	180	1.45		
Alabama 199		Arkansas	191	1.43		
Gergia 262 1.23 1.15 1.16 1.26 1.26 1.27 1.16 1.26 1.27 1.16 1.26 1.27 1.16 1.26 1.27 1.16 1.26 1.27 1.16 1.26 1.27 1.26 1.27 1.26 1.27 1.26 1.27 1.26 1.27 1.26 1.27 1.26 1.27 1.26 1.27 1.26 1.27 1.26 1.27 1.26 1.27 1.26 1.27 1.26 1.27 1.27 1.27 1.27 1.27 1.27 1.27 1.27 1.27 1.27 1.27 1.27 1.27 1.27 1.27 1.27 1.27 1.27 1.27 1.27 1.27 1.27 1.27 1.27 1.27 1.27 1.27 1.27 1.27 1.27 1.27 1.27 1.27 1.27 1.27 1.27 1.27 1.27 1.27 1.27 1.27 1.27 1.27 1.27 1.27 1.27 1.27 1.27 1.27 1.27 1.27 1.27 1.27 1.27 1.27 1.27 1.27 1.27 1.27 1.27 1.27 1.27 1.27 1.27 1.27 1.27 1.27 1.27 1.27 1.27 1.27 1.27 1.27 1.27 1.27 1.27 1.27 1.27 1.27 1.27 1.27 1.27 1.27 1.27 1.27 1.27 1.27 1.27 1.27 1.27 1.27 1.27 1.27 1.27 1.27 1.27 1.27 1.27 1.27 1.27 1.27 1.27 1.27 1.27 1.27 1.27 1.27 1.27 1.27 1.27 1.27 1.27 1.27 1.27 1.27 1.27 1.27 1.27 1.27 1.27 1.27 1.27 1.27 1.27 1.27 1.27 1.27 1.27 1.27 1.27 1.27 1.27 1.27 1.27 1.27 1.27 1.27 1.27 1.27 1.27 1.27 1.27 1.27 1.27 1.27 1.27 1.27 1.27 1.27 1.27 1.27 1.27 1.27 1.27 1.27 1.27 1.27 1.27 1.27 1.27 1.27 1.27 1.27 1.27 1.27 1.27 1.27 1.27 1.27 1.27 1.27 1.27 1.27 1.27 1.27 1.27 1.27 1.27 1.27 1.27 1.27 1.27 1.27 1.27 1.27 1.27 1.27 1.27 1.27 1.27 1.27 1.27 1.27 1.27 1.27 1.27 1.27 1.27 1.27 1.27 1.27 1.27 1.27 1.27 1.27 1.27 1.27 1.27 1.27 1.27 1.27 1.27 1.27 1.27 1.27 1.27 1.27 1.27 1.27 1.27 1.27 1.27 1.27 1.27 1.27 1.27 1.27 1.27 1.27 1.27 1.27 1.27 1.27 1.27 1.27 1.27 1.27 1.27 1.27 1.27 1.27 1.27 1.27 1.27 1.27 1.27		Missouri	196	1.42		
Florida		Alabama	199	1.41		
Florida						
Auburn			1			
Earned Run Average (296 ranked)						
Earmed Run Average (296 ranked) South Cardina South Card		I .				
LSU					l 	
Arkansas	Earned Run Average (296 ranked)			- 1	Cal St. Fullerton	2.03
Vanderbilt 16 2.73		I .				
Ole Miss		Arkansas	15	2.63		
Mississippi St. 25 2.90 Florida		Vanderbilt	16	2.73		
Florida		Ole Miss	17	2.76		
Alabama		Mississippi St.	25	2.90		
Auburn 60 3.34 Fernessee 66 3.34 Fernessee 7		Florida	51	3.26		
Auburn 60 3.34 Fernessee 66 3.34 Fernessee 7		Alabama	56	3.29		
Tennessee 66 3.41		I .				
Texas A&M 93 3.58 Kentucky 128 3.98 Missouri 137 4.03 4.03 6.09 Missouri 137 4.03 7.09 7.09 7.09 7.09 7.09 7.09 7.09 7.09 7.09 7.09 7.09 7.09 7.09 7.09 7.09 7.09 7.09 7.09 7.09 7.09 7.09 7.09 7.09 7.09 7.09 7.09 7.09 7.09 7.09 7.09 7.09 7.09 7.09 7.09 7.09 7.09 7.09 7.09 7.09 7.09 7.09 7.09 7.09 7.09 7.09 7.09 7.09 7.09 7.09 7.09 7.09 7.09 7.09 7.09 7.09 7.09 7.09 7.09 7.09 7.09 7.09 7.09 7.09 7.09 7.09 7.09 7.09 7.09 7.09 7.09 7.09 7.09 7.09 7.09 7.09 7.09 7.09 7.09 7.09 7.09 7.09 7.09 7.09 7.09 7.09 7.09 7.09 7.09 7.09 7.09 7.09 7.09 7.09 7.09 7.09 7.09 7.09 7.09 7.09 7.09 7.09 7.09 7.09 7.09 7.09 7.09 7.09 7.09 7.09 7.09 7.09 7.09 7.09 7.09 7.09 7.09 7.09 7.09 7.09 7.09 7.09 7.09 7.09 7.09 7.09 7.09 7.09 7.09 7.09 7.09 7.09 7.09 7.09 7.09 7.09 7.09 7.09 7.09 7.09 7.09 7.09 7.09 7.09 7.09 7.09 7.09 7.09 7.09 7.09 7.09 7.09 7.09 7.09 7.09 7.09 7.09 7.09 7.09 7.09 7.09 7.09 7.09 7.09 7.09 7.09 7.09 7.09 7.09 7.09 7.09 7.09 7.09 7.09 7.09 7.09 7.09 7.09 7.09 7.09 7.09 7.09 7.09 7.09 7.09 7.09 7.09 7.09 7.09 7.09 7.09 7.09 7.09 7.09 7.09 7.09 7.09 7.09 7.09 7.09 7.09 7.09 7.09 7.09 7.09 7.09 7.09 7.09 7.09 7.09 7.09 7.09 7.09 7.09 7.09 7.09 7.09 7.09 7.09 7.09 7.09 7.09 7.09 7.09 7.09 7.09 7.09 7.09 7.09 7.09 7.09 7.09 7.09 7.09 7.09 7.09 7.09 7.09 7.09 7.09 7.09 7.09 7.09 7.09 7.09 7.09 7.09 7.09 7.09 7.09 7.09 7.09 7.09 7.09 7.09 7.09 7.09 7.09 7.09 7.09 7.09 7.09 7.09 7.09 7.09 7.09 7.09 7.09 7.09 7.09 7.09 7.09 7.09 7.09 7.09 7.09 7.09 7.		I .				
Kentucky 128 3.98 Missouri 137 4.08 Georgia 164 4.33 Suth Cardina 21 0.975 LSU 26 0.975 Florida 28 0.975 Vanderbilt 32 0.975 Alabama 55 0.973 Arkansas 69 0.972 Texas A&M 77 0.971 Auburn 97 0.970 Missouri 112 0.968 Kentucky 114 0.968 Georgia 148 0.966 Alabama 106 61 LSU 122 58 Missispipi St. 129 57 Florida 129 57						
Missour 137 4.08		1				
Sergia 164 4.33						
Mississippi St.			1			
South Cardina						-
LSU	Fielding Percentage (296 ranked)		1 1		Creighton	0.984
Florida			1	I		
Nanderbit 32 0.975 0.10 1.5 0.10 1.5 0.10 1.5 0.10 1.5 0.10 1.5 0.10 1.5 0.10 1.5 0.10 1.5 0.10 1.5 0.10 1.5 0.10 1.5 0.10 1.5 0.10 1.5 0.10 1.5 0.10 1.5 0.10 1.5 0.10 1.5 0.10 1.5 0.10 1.5 0.10 1.5 0.10 1.5 0.10 1.5 0.10 1.5 0.10 1.5 0.10 1.5 0.10 1.5 0.10 1.5 0.10 1.5 0.10 0.10 0.10 0.10 0.10 0.10 0.10 0.10 0.10 0.10 0.10 0.10 0.10 0.10 0.10 0.10 0.10 0.10 0.10 0.10 0.10 0.10 0.10 0.10 0.10 0.10 0.10 0.10 0.10 0.10 0.10 0.10 0.10 0.10 0.10 0.10 0.10 0.10 0.10 0.10 0.10 0.10 0.10 0.10 0.10 0.10 0.10 0.10 0.10 0.10 0.10 0.10 0.10 0.10 0.10 0.10 0.10 0.10 0.10 0.10 0.10 0.10 0.10 0.10 0.10 0.10 0.10 0.10 0.10 0.10 0.10 0.10 0.10 0.10 0.10 0.10 0.10 0.10 0.10 0.10 0.10 0.10 0.10 0.10 0.10 0.10 0.10 0.10 0.10 0.10 0.10 0.10 0.10 0.10 0.10 0.10 0.10 0.10 0.10 0.10 0.10 0.10 0.10 0.10 0.10 0.10 0.10 0.10 0.10 0.10 0.10 0.10 0.10 0.10 0.10 0.10 0.10 0.10 0.10 0.10 0.10 0.10 0.10 0.10 0.10 0.10 0.10 0.10 0.10 0.10 0.10 0.10 0.10 0.10 0.10 0.10 0.10 0.10 0.10 0.10 0.10 0.10 0.10 0.10 0.10 0.10 0.10 0.10 0.10 0.10 0.10 0.10 0.10 0.10 0.10 0.10 0.10 0.10 0.10 0.10 0.10 0.10 0.10 0.10 0.10 0.10 0.10 0.10 0.10 0.10 0.10 0.10 0.10 0.10 0.10 0.10 0.10 0.10 0.10 0.10 0.10 0.10 0.10 0.10 0.10 0.10 0.10 0.10 0.10 0.10 0.10 0.10 0.10 0.10 0.10 0.10 0.10 0.10 0.10 0.10 0.10 0.10 0.10 0.10 0.10 0.10 0.10 0.10 0.10 0.10 0.10 0.10 0.10 0.10 0.10 0.10 0.10 0.10 0.10 0.10 0.10 0.10 0.10 0.10 0.10 0.10 0.10 0.10 0.10 0.10 0.10 0.10 0.10 0.10 0.10 0.10 0.1						
Nanderbitt 32 0.975		Florida	28	0.975		
Ole Miss		Vanderbilt	32			
Alabama		I .				
Arkansas 69 0.972 Texas A&M 77 0.971 Tennessee 77 0.971 Auburn 97 0.970 Misscuri 112 0.968 Kentucky 114 0.968 Georgia 148 0.966 Hit by Pitch (295 ranked) Kentucky 6 103 Campbell 12 Arkansas 29 82 Auburn 45 76 Vanderbilt 74 68 Alabama 106 61 LSU 122 58 Ole Miss 122 58 Ole Miss 122 58 Mississippi St. 129 57 Tennessee 192 48 Georgia 192 48 Georgia 192 48 Georgia 192 48 Georgia 192 48 Missouri 223 43 South Cardina 273 34 Hits (296 ranked) Hits (296 ranked) Alabama 59 558 Fexas A&M 51 558 Fexas A&M 51 557 South Cardina 59 548 Mississippi St. 76 633 Fexas A&M 51 557 South Cardina 59 548 Mississippi St. 76 539 Florida 83 537 Vanderbilt 86 536 Alabama 90 532 Arkansas 105 519 Tennessee 135 503 Alabama 90 532 Arkansas 105 519 Tennessee 135 503 Alabama 90 532 Arkansas 105 519 Tennessee 135 503 Alabama 90 532 Arkansas 105 519 Tennessee 135 503 Alabama 90 738 Alabama 90 732 Arkansas 105 519 Tennessee 135 503 Alabama 90 732 Arkansas 105 519 Tennessee 135 503 Alabama 100 738 Alburn 146 497 Georgia 170 484 Missouri 229 432 Hits Allowed Per Nine Innings (296 ranked) Arkansas 4 6,000 Alabama 100 738 South Cardina 16 7355 Tennessee 46 880 Mississippi St. 49 811 Ole Miss 58 822 Florida 72 851		1		I		
Texas A&M 77 0.971 Rennessee 77 0.971 Auburn 97 0.970 Missouri 112 0.968 Rentucky 114 0.968 Rentucky 116 Rentucky 129 82 Rentucky 120 83 Rentucky 130 Rentuck		I .				
Tennessee		1	1			
Auburn 97 0.970 0.970 Missouri 112 0.968 Kentucky 114 0.968 0.968 0.968 0.968 0.968 0.968 0.968 0.968 0.968 0.968 0.968 0.968 0.968 0.968 0.968 0.968 0.968 0.968 0.968 0.968 0.968 0.968 0.968 0.968 0.968 0.968 0.968 0.968 0.968 0.968 0.968 0.968 0.968 0.968 0.968 0.968 0.968 0.968 0.968 0.968 0.968 0.968 0.968 0.968 0.968 0.968 0.968 0.968 0.968 0.968 0.968 0.968 0.968 0.968 0.968 0.968 0.968 0.968 0.968 0.968 0.968 0.968 0.968 0.968 0.968 0.968 0.968 0.968 0.968 0.968 0.968 0.968 0.968 0.968 0.968 0.968 0.968 0.968 0.968 0.968 0.968 0.968 0.968 0.968 0.968 0.968 0.968 0.968 0.968 0.968 0.968 0.968 0.968 0.968 0.968 0.968 0.968 0.968 0.968 0.968 0.968 0.968 0.968 0.968 0.968 0.968 0.968 0.968 0.968 0.968 0.968 0.968 0.968 0.968 0.968 0.968 0.968 0.968 0.968 0.968 0.968 0.968 0.968 0.968 0.968 0.968 0.968 0.968 0.968 0.968 0.968 0.968 0.968 0.968 0.968 0.968 0.968 0.968 0.968 0.968 0.968 0.968 0.968 0.968 0.968 0.968 0.968 0.968 0.968 0.968 0.968 0.968 0.968 0.968 0.968 0.968 0.968 0.968 0.968 0.968 0.968 0.968 0.968 0.968 0.968 0.968 0.968 0.968 0.968 0.968 0.968 0.968 0.968 0.968 0.968 0.968 0.968 0.968 0.968 0.968 0.968 0.968 0.968 0.968 0.968 0.968 0.968 0.968 0.968 0.968 0.968 0.968 0.968 0.968 0.968 0.968 0.968 0.968 0.968 0.968 0.968 0.968 0.968 0.968 0.968 0.968 0.968 0.968 0.968 0.968 0.968 0.968 0.968 0.968 0.968 0.968 0.968 0.968 0.968 0.968 0.968 0.968 0.968 0.968 0.968 0.968 0.968 0.968 0.968 0.968 0.968 0.968 0.968 0.968 0.968 0.968 0.968 0.968 0.968 0.968 0.968 0.968 0.968 0.968 0.968 0.968 0.96			1			
Missouri 112 0.968 Cergia 114 0.968 Cergia 120 Cergi		I .	1			
Kentucky 114 0,968		I .	1			
Georgia						
Hit by Pitch (295 ranked) Kentucky Arkansas 29 82 Auburn 45 76 Vanderbilt 74 68 Alabama 106 61 LSU 122 58 Ole Miss Sispipi St. Florida 129 57 Florida 129 57 Florida 129 57 Floresee 192 48 Georgia 192 48 Georgia 192 48 South Cardina 273 34 Hits (296 ranked) Ole Miss Texas A&M 51 558 Florida 83 537 South Cardina 59 548 Mississippi St. 76 635 Tennessee Tech 65 636 Alabama 90 532 Arkansas 105 519 Tennessee 135 503 Auburn 146 497 Georgia 170 484 Missouri 126 64 LSU 150 669 Hits Allowed Per Nine Innings (296 ranked) Vanderbilt Arkansas 105 699 Alabama 10 7.38 South Cardina 11 7.38 South Cardina 12 6.4 Alabama 13 7.38 Alabama 14 6.90 Alabama 15 7.38 Alabama 16 7.55 Tennessee 46 800 Mississippi St. 49 8.11 Ole Miss 58 8.22 Florida 72 8.51			1	I		
Arkansas 29 82 Auburn 45 76 Vanderbilt 74 68 Alabama 106 61 LSU 122 58 Ole Miss 122 58 Missispip St. 129 57 Florida 129 57 Florida 129 57 Tennessee 192 48 Georgia 192 48 Missouri 223 43 Texas A&M 223 43 South Cardina 273 34 Hits (296 ranked) Ole Miss 7 635 Tennessee Tech 65 Kentucky 11 624 LSU 47 558 Texas A&M 51 557 South Cardina 59 548 Mississippi St. 76 539 Florida 83 537 Vanderbilt 86 536 Alabama 90 532 Arkansas 105 519 Tennessee 135 503 Auburn 146 497 Georgia 170 484 Auburn 146 497 Georgia 170 484 Missouri 229 432 Hits Allowed Per Nine Innings (296 ranked) Alabama 10 7.38 South Cardina 16 7.55 Tennessee 46 800 Mississippi St. 49 8.11 Ole Miss 58 8.22 Florida 72 8.51		-	148			
Auburn	Hit by Pitch (295 ranked)	Kentucky	6	103	Campbell	121
Vanderbilt		Arkansas	29	82		
Alabama		Auburn	45	76		
LSU		Vanderbilt	74	68		
LSU		Alabama	106	61		
Ole Miss 122 58 Mississippi St. 129 57 Florida 129 57 Tennessee 192 48 Georgia 192 48 Missouri 223 43 Texas A&M 223 43 South Carolina 273 34 Hits (296 ranked) Ole Miss 7 635 Kentucky 11 624 LSU 47 558 Texas A&M 51 557 South Carolina 59 548 Mississippi St. 76 539 Florida 83 537 Vanderbilt 86 536 Alabama 90 532 Arkansas 105 519 Tennessee 135 503 Auburn 146 497 Georgia 170 484 Missouri 229 432 Hits Allowed Per Nine Innings (296 ranked) Vanderbilt 2 6,71 Arkansas 4 6,90 LSU 5 6,90 Alabama 10 7,38 South Carolina 16 7,55 Tennessee 46 8,00 Mississipipi St. 49 8,11 Ole Miss 58 8,22 Florida 72 8,51						
Mississippi St. 129 57 Florida 129 57 Florida 129 57 Tennessee 192 48 Geαgia 192 48 Missouri 223 43 Texas A&M 223 43 South Carolina 273 34 Hits (296 ranked) Ole Miss 7 635 Kentucky 11 624 LSU 47 558 Texas A&M 51 557 South Carolina 59 548 Mississippi St. 76 539 Florida 83 537 Vanderbilt 86 536 Alabama 90 532 Arkansas 105 519 Tennessee 135 503 Auburn 146 497 Georgia 170 484 Missouri 229 432 Hits Allowed Per Nine Innings (296 ranked) Vanderbilt 2 6,71 Arkansas 4 6,90 LSU 5 6,90 Alabama 10 7,38 South Carolina 16 7,55 Tennessee 46 8,00 Mississippi St. 49 8,11 Ole Miss 58 8,22 Florida 72 8,51			1			
Florida						
Tennessee			1			
Georgia 192 48 48 48 48 49 48 49 48 49 49		I .				
Missouri 223 43 3 3 43 43 5 223 43 3 3 43 5 3 44 5 5 5 5 5 5 5 5		I .				
Texas A&M South Cardina 273 34						
South Cardina 273 34		I .				
Hits (296 ranked)						
Kentucky						
Kentucky	Hits (296 ranked)				Tennessee Tech	655
LSU		Kentucky	11	624		
South Cardina 59 548 Mississippi St. 76 539 Florida 83 537 Vanderbilt 86 536 Alabama 90 532 Arkansas 105 519 Tennessee 135 503 Auburn 146 497 Georgia 170 484 Missouri 229 432 Hits Allowed Per Nine Innings (296 ranked) Vanderbilt 2 6.71 Virginia 6.4 Arkansas 4 6.90 LSU 5 6.90 Alabama 10 7.38 South Cardina 16 7.55 Tennessee 46 8.00 Mississippi St. 49 8.11 Ole Miss 58 8.22 Florida 72 8.51		LSU	47	558		
South Cardina 59 548 Mississippi St. 76 539 Florida 83 537 Vanderbilt 86 536 Alabama 90 532 Arkansas 105 519 Tennessee 135 503 Auburn 146 497 Georgia 170 484 Missouri 229 432 Missouri 229 432 Hits Allowed Per Nine Innings (296 ranked) Vanderbilt 2 6.71 Virginia 6.4 Arkansas 4 6.90 LSU 5 6.90 Alabama 10 7.38 South Cardina 16 7.55 Tennessee 46 8.00 Mississippi St. 49 8.11 Ole Miss 58 8.22 Florida 72 8.51		Texas A&M	51	557		
Mississippi St. 76 539		I .				
Florida		I .				
Vanderbilt 86 536						
Alabama						
Arkansas 105 519 Tennessee 135 503 Auburn 146 497 Georgia 170 484 Missouri 229 432 Hits Allowed Per Nine Innings (296 ranked) Vanderbilt 2 6.71 Arkansas 4 6.90 LSU 5 6.90 Alabama 10 7.38 South Cardina 16 7.55 Tennessee 46 8.00 Mississippi St. 49 8.11 Ole Miss 58 8.22 Florida 72 8.51		I .				
Tennessee						
Auburn Georgia 170 484 497 484 498 498 498 498 498 498 498 498 498 498 498 498 498 498 498 498 498 498 498 498 498 498 498 498 498 498 498 498 498 498 498 498 498 498 498 498 498 498 498 498 498 498 498 498 498 498 498 498 498 498 498 498 498 498 498 498 498 498 498 498 498 498 498 498 498 498 498 498 498 498 498 498 498 498 498 498 498 498 498 498 498 498 498 498 498 498 498 498 498 498 498 498 498 498 498 498 498 498 498 498 498 498 498 498 498 498 498 498 498 498 498 498 498 498 498 498 498 498 498 498 498 498 498 498 498 498 498 498 498 498 498 498 498 498 498 498 498 498 498 498 498 498 498 498 498 498 498 498 498 498 498 498 498 498 498 498 498 498 498 498 498 498 498 498 498 498 498 498 498 498 498 498 498 498 498 498 498 498 498 498 498 498 498 498 498 498 498 498 498 498 498 498 498 498 498 498 498 498 498 498 498 498 498 498 498 498 498 498 498 498 498 498 498 498 498 498 498 498 498 498 498 498 498 498 498 498 498 498 498 498 498 498 498 498 498 498 498 498 498 498 498 498 498 498 498 498 498 498 498 498 498 498 498 498 498 498 498 498 498 498 498 498 498 498 498 498 498 498 498 498 498 498 498 498 498 498 498 498 498 498 498 498 498 498 498 498 498 498 498 498 498 498 498 498 498 498 498 498 498 498 498 498 498 498 498 498 498 498 498 498 498 498 498 498 498 498 498 498 498 498 498 498 498 498 498 498 498 498 498 498 498 498 498 498		I .				
Georgia 170 484		I .				
Missouri 229 432		I .				
Vanderbilt						
Arkansas 4 6.90 LSU 5 6.90 Alabama 10 7.38 South Carolina 16 7.55 Tennessee 46 8.00 Mississippi St. 49 8.11 Ole Miss 58 8.22 Florida 72 8.51						-
LSU 5 6.90 Alabama 10 7.38 South Carolina 16 7.55 Tennessee 46 8.00 Mississippi St. 49 8.11 Ole Miss 58 8.22 Florida 72 8.51	Hits Allowed Per Nine Innings (296 ranked)	I .				6.47
Alabama 10 7.38 South Carolina 16 7.55 Tennessee 46 8.00 Mississippi St. 49 8.11 Ole Miss 58 8.22 Florida 72 8.51						
South Carolina 16 7.55		I .				
Tennessee						
Tennessee		South Carolina	16	7.55		
Mississippi St. 49 8.11 Ole Miss 58 8.22 Florida 72 8.51		Tennessee	46	8.00		
Ole Miss 58 8.22 Florida 72 8.51		1				
Florida 72 8.51						
		I .				
		1	1			
Texas A&M 116 8.93			III	8.93		1
				0 47		
		Georgia	147	9.17		
Missouri 193 9.75		Georgia Kentucky	147 178	9.54		

Home Runs (295 ranked)	Kentucky	4		Tennessee Tech	83
	Alabama	17	40		
	LSU Ole Miss	23 29	38 36		
	South Carolina	54	31		
	Arkansas	80	26		
	Florida	80	26		
	Texas A&M	103	24		
	Vanderbilt	123	21		
	Tennessee Auburn	123 186	21 15		
	Mississippi St.	186	15		
	Georgia	209	13		
	Missouri	244	10		
Home Runs Per Game (295 ranked)	Kentucky	5	1.02	Tennessee Tech	1.41
	Alabama	20	0.71		
	LSU	32	0.64		
	Ole Miss South Carolina	42 62	0.61 0.53		
	Arkansas	110	0.33		
	Florida	110	0.43		
	Texas A&M	114	0.42		
	Tennessee	129	0.39		
	Vanderbilt	147	0.36		
	Auburn	202	0.27		
	Mississippi St. Georgia	211 221	0.25 0.23		
	Missouri	252	0.23		
On Base Percentage (296 ranked)	Kentucky	5		Delaware St.	0.431
on baser crosmage (230 fairkeu)	Ole Miss	62	0.401		0.431
	Mississippi St.	63	0.370		
	LSU	71	0.368		
	<u>V</u> anderbilt	91	0.363		
	Tennessee	94	0.363		
	Texas A&M South Carolina	99 115	0.362 0.360		
	Auburn	119	0.360		
	Arkansas	153	0.353		
	Florida	172	0.350		
	Alabama	173	0.350		
	Georgia	196	0.346		
	Missouri	260	0.327	-	
Runs (296 ranked)	Kentucky	3		Tennessee Tech	488
	LSU Ole Miss	17 25	375 359		
	Vanderbilt	59	326		
	South Carolina	81	312		
	Arkansas	88	308		
	Texas A&M	88	308		
	Tennessee	94	306		
	Mississippi St.	118	292		
	Alabama Florida	124 130	287 285		
	Georgia	185	285 253		
	Auburn	213	235		
	Missouri	262	196		
Sacrifice Bunts (296 ranked)	Florida	36		Texas	87
,	Vanderbilt	38	58		
	Mississippi St.	43	57		
	Tennessee	50	54		
	Arkansas LSU	61 63	52 51		
	Auburn	71	51 50		
	South Carolina	120	41		
	Texas A&M	153	37		
	Ole Miss	164	36		
	Alabama	172	35		
	Missouri	209	31		
	Kentucky	231	29		
Configuration (200 marks -1)	Georgia	254	25		4-
Sacrifice Flies (296 ranked)	Ole Miss Arkansas	9		Southeast Mo. St.	47
	Florida	16	35 33		
	Mississippi St.	16	33		
	LSU	21	32		
	Vanderbilt	54	27		
	South Cardina	62	26		
		62	26		
	Texas A&M				
	Texas A&M Alabama	75	25		
	Texas A&M Alabama Kentucky	75 91	25 24		
	Texas A&M Alabama	75	25		

	Georgia Missouri	197 197	17 17		
oring (296 ranked)	Kentucky	5		Tennessee Tech	8.3
mg (200 raimou)	LSU	29	6.4	10111100000	
	Ole Miss	40	6.1		
	Tennessee	68	5.7		
	Vanderbilt	91	5.5		
	Texas A&M	103	5.4		
	South Carolina	107	5.4		
	Alabama Arkansas	139 146	5.1 5.0		
	Mississippi St.	155	4.9		
	Florida	183	4.7		
	Georgia	206	4.5		
	Auburn	244	4.2		
	Missouri	276	3.7		
nutouts (125 ranked)	LSU	1	17	LSU	17
,	South Carolina	5	12		
	Arkansas	13	9		
	Mississippi St.	18	8		
	Florida	22	7		
	Vanderbilt	22	7		
	Alabama Kentucky	36 56	6 5		
	Texas A&M	56	5		
	Auburn	56	5 5		
	Ole Miss	84	4		
	Tennessee	84	4		
	Georgia	125	3		
lugging Percentage (296 ranked)	Kentucky	8	0.453	LaLafayette	0.500
33 3	Ole Miss	24	0.417	, - · · ·	
	LSU	26	0.416		
	Alabama	59	0.390		
	Vanderbilt	75	0.388		
	Texas A&M	85	0.383		
	South Cardina	109 117	0.375 0.372		
	Tennessee Arkansas	168	0.372		
	Florida	179	0.352		
	Auburn	203	0.332		
	Mississippi St.	204	0.340		
	Georgia	255	0.320		
	Missouri	276	0.309		
olen Bases (295 ranked)	Tennessee	11	93	Wofford	153
	Vanderbilt	17	91		
	Ole Miss	27	87		
	Auburn	36	81		
	Mississippi St.	89 93	64 63		
	Kentucky Texas A&M	104	60		
	Florida	104	56		
	Arkansas	131	54		
	LSU	184	45		
	South Carolina	198	43		
	Georgia	204	42		
	Missouri	213	40		
	Alabama	263	31		
tolen Bases Per Game (296 ranked)	Tennessee	13		Wofford	2.55
,	Vanderbilt	28	1.54		
	Ole Miss	40	1.47		
	Auburn	47	1.45		
	Kentucky	107	1.09		
	Mississippi St.	108	1.08		
	Texas A&M Florida	120	1.05		
	Florida Arkansas	164	0.92 0.89		
	LSU LSU	176 212	0.89		
	Missouri	212	0.76		
	Georgia	217	0.75		
	South Carolina	219	0.74		
	Alabama	270	0.55		
rikeout-to-Walk Ratio (296 ranked)	South Carolina	6		Cal St. Fullerton	5.20
· · · · · · · · · · · · · · · · · · ·	Ole Miss	10	2.73		
	Missouri	11	2.72		
	Texas A&M	18	2.57		
	LSU	21	2.56		
	Vanderbilt	25	2.54		
	Mississippi St.	27	2.51		
	Florida	37	2.42		
	Arkansas Auburn	93	2.09		
	LAUDUITO	101	1.99		
	Kentucky	109	1.96		

	Alabama Tennessee Georgia	148 149 216	1.79 1.78 1.50		
Strikeouts Per Nine Innings (296 ranked)	Vanderbilt	3		Illinois St.	9.4
Stilkeodis Fel Mille Illilligs (290 lailkeu)	Mississippi St.	13	8.1	lillius St.	9.4
	Texas A&M	21	7.7		
	South Carolina	22	7.7		
	LSU	63	7.2		
	Ole Miss	68	7.2		
	Alabama	96	6.9		
	Tennessee	107	6.8		
	Florida	119	6.7		
	Arkansas	122	6.7		
	Missouri	138	6.5		
	Kentucky	188	6.1		
	Georgia	191	6.0		
	Auburn	201	6.0		
Triple Plays (3 ranked)	Alabama	3		Penn St.	3
Triples (296 ranked)	Tennessee	52		LaLafayette	29
	LSU	76	14		
	Ole Miss	93	13		
	Vanderbilt	93	13		
	Texas A&M	118	12		
	Kentucky	163	10		
	Auburn	185	9		
	Florida	185	9		
	Alabama	208	8		
	Mississippi St.	208	8		
	Arkansas	208	8		
	Georgia	230	7		
	Missouri	230	7		
	South Carolina	264	5		
Triples Per Game (296 ranked)	Tennessee	54	0.30	LaLafayette	0.48
•	LSU	104	0.24		
	Vanderbilt	121	0.22		
	Ole Miss	121	0.22		
	Texas A&M	138	0.21		
	Kentucky	192	0.17		
	Auburn	202	0.16		
	Florida	222	0.15		
	Alabama	228	0.14		
	Mississippi St.	239	0.14		
	Missouri	247	0.13		
	Arkansas	249	0.13		
	Georgia	252	0.13		
	South Carolina	277	0.09		
WHIP (296 ranked)	LSU	5		Cal St. Fullerton	1.00
(======================================	Arkansas	8	1.12		2.55
	South Carolina	9	1.12		
	Vanderbilt	11	1.13		
	Ole Miss	23	1.21		
	Alabama	39	1.25		
	Florida	43	1.25		
	Mississippi St.	47	1.26		
	Auburn	62	1.29		
	Tennessee	72	1.31		
	Texas A&M	79	1.32		
	Missouri	97	1.35		
	Kentucky	135	1.41		
	Georgia	173	1.41		
WL Pct (296 ranked)	LSU	6		LaLafayette	0.883
vvL i di (230 ialikeu)	South Carolina	13	0.754		0.003
		13			
	Ole Miss	23	0.695		
	Vanderbilt	23	0.695		
	Florida Mississippi St	40	0.656		
	Mississippi St.	58	0.627		
	Arkansas	60	0.623		
	Alabama	70	0.607		
	Kentucky	74	0.603		
	Texas A&M	92	0.579		
	Tennessee	94	0.574		
	Auburn	140	0.500		
	Georgia	159	0.473		
	Missouri	240	0.377		
Walks Allowed Per Nine Innings (296 ranked)	Missouri	9	2.39	Cal St. Fullerton	1.46
,	South Carolina	12	2.56		
	Ole Miss	16	2.63		
	Florida	27	2.78		
	LSU	28	2.81		
	Texas A&M	52	2.98		
	Auburn	54	3.00		
			3.11		
	Kentucky	74			

Arkansas	87	3.20
Mississippi St.	89	3.24
Vanderbilt	130	3.49
Tennessee	185	3.81
Alabama	191	3.86
Georgia	215	4.02

Statistic	Player	National, Rank	Value	National Leader	Value
Base on Balls (178 ranked)	A.J. Reed, Kentucky	8	47	Casey Gillaspie, Wichita St.	58
	Max Kuhn, Kentucky	26	41		
	Damon Haecker, Auburn	92	35		
	Sean McMullen, LSU	92	35		
	Nelson Ward, Georgia	129	33		
	Alex Detz, Mississippi St.	152	32 32		
	Sikes Orvis, Ole Miss Casey Turgeon, Florida	152 152	32 32		
	Blake Allemand, Texas A&M	178	31		
Base on Balls Per Game (199 ranked)	A.J. Reed, Kentucky	15		Aaron Nardone, Delaware St.	1.02
(======================================	Max Kuhn, Kentucky	48	0.71		
	Sean McMullen, LSU	109	0.64		
	Damon Haecker, Auburn	126	0.63		
	Blake Allemand, Texas A&M	150	0.61		
	Nelson Ward, Georgia	187	0.59		
Batting Average (299 ranked)	Will Allen, Ole Miss	112		Drew Weeks, North Florida	0.430
	Jordan Ebert, Auburn	114	0.351		
	A.J. Reed, Kentucky	115	0.351		
	Auston Bousfield, Ole Miss	119	0.349		
	Nick Banks, Texas A&M	129	0.348		
	Brett Pirtle, Mississippi St.	163			
	Dansby Swanson, Vanderbilt	201	0.336		
	Cole Lankford, Texas A&M	217	0.333		
	Ka'Ai Tom, Kentucky Christin Stewart, Tennessee	217 257	0.333		
	Dylan Kelly, Missouri	272	0.330		
	Austin Anderson, Ole Miss	282	0.329		
	Kyle Martin, South Carolina	283			
	Grayson Greiner, South Carolina	295	0.328		
	Andrew Stevenson, LSU	299	0.328		
Complete Games (66 ranked)	Trey Killian, Arkansas	28		Sam Street, TexPan American	11
omprete Games (ou ranked)	Ross Mitchell, Mississippi St.	28	4		
	Ryan Lawlor, Georgia	66	3		
oubles (247 ranked)	Will Allen, Ole Miss	12	21	Kewby Meyer, Nevada	27
oubles (211 fameu)	Bryan Reynolds, Vanderbilt	12	21	literal meyer, revada	-
	Dansby Swanson, Vanderbilt	12	21		
	Christin Stewart, Tennessee	35	19		
	Wade Wass, Alabama	35	19		
	Austin Anderson, Ole Miss	53	18		
	Max Kuhn, Kentucky	53	18		
	Sean McMullen, LSU	80	17		
	A.J. Reed, Kentucky	80	17		
	Auston Bousfield, Ole Miss	111	16		
	Taylor Gushue, Florida	111	16		
	Brian Anderson, Arkansas	247	14		
	Alex Bregman, LSU	247	14		
	Hunter Cole, Georgia	247	14		
	Austin Cousino, Kentucky	247	14		
	Eric Fisher, Arkansas	247	14		
	Joe Serrano, Arkansas	247 247	14 14		
	Logan Taylor, Texas A&M Xavier Turner, Vanderbilt	247	14		
Ooubles Per Game (246 ranked)	Will Allen, Ole Miss	40		Derek Peterson, Temple	0.49
oubles I el Gaine (240 lankeu)	Bryan Reynolds, Vanderbilt	40	0.36		0.43
	Dansby Swanson, Vanderbilt	40	0.36		
	Christin Stewart, Tennessee	43	0.35		
	Wade Wass, Alabama	61	0.34		
	Max Kuhn, Kentucky	110	0.31		
	Sean McMullen, LSU	114	0.31		
	Austin Anderson, Ole Miss	128	0.31		
	A.J. Reed, Kentucky	164	0.29		
	Scott Price, Tennessee	183	0.29		
arned Run Average (249 ranked)	Carson Fulmer, Vanderbilt	11		Ben Wetzler, Oregon St.	0.76
	Aaron Nola, LSU	19	1.49		
	Logan Shore, Florida	68			
	Keegan Thompson, Auburn	70	2.01		
	Ross Mitchell, Mississippi St.	78	2.10		
	A.J. Reed, Kentucky	79	2.10		
	Jalen Beeks, Arkansas	84	2.11		
	Chris Ellis, Ole Miss	92	2.17		
	Trey Killian, Arkansas	94	2.18		
	Jared Poche', LSU Spencer Turnbull, Alabama	99 114	2.21 2.28		
	Walker Buehler, Vanderbilt	114	2.28		
	Christian Trent, Ole Miss	119	2.44		
	Andy Cox, Tennessee	149	2.44		
	Chris Oliver, Arkansas	150			
	Trevor Fitts, Mississippi St.	165			
	Trevor Fills Missission Si				

	Jon Keller, Alabama Tyler Ferguson, Vanderbilt	173 183	2.57 2.60		
	Robert Tyler, Georgia	198	2.68		
	Dillon Ortman, Auburn	205	2.70		
Games Started (28 ranked)	Jack Wynkoop, South Carolina Tyler Beede, Vanderbilt	210 28	2.71	6 players tied	17
Games Started (201anked)	Chris Ellis, Ole Miss	28	15	o players lieu	17
	Trevor Fitts, Mississippi St.	28	15		
	Daniel Mengden, Texas A&M	28	15		
	Jordan Montgomery, South Carolina	28	15		
	Aaron Nola, LSU Chris Oliver, Arkansas	28 28	15 15		
	Dillon Ortman, Auburn	28	15		
	Jared Poche', LSU	28	15		
	A.J. Reed, Kentucky	28	15		
	Sam Smith, Ole Miss Jack Wynkoop, South Carolina	28 28	15 15		
Hit By Pitch Per Game (150 ranked)	Michael Bernal, Arkansas	53		Tyler Bigler, Morehead St.	0.68
The By Frich Fer Game (130 fankeu)	Thomas Bernal, Kentucky	55	0.32	Tyler Biglet, Morenead St.	0.00
	Christian Ibarra, LSU	65	0.31		
	Damek Tomscha, Auburn	110	0.28		
	Brett Pirtle, Mississippi St.	119	0.27		
Hit by Pitch (183 ranked)	Michael Bernal, Arkansas	38		Chris Cook, George Mason	31
	Christian Ibarra, LSU Thomas Bernal, Kentucky	48 70	17 16		
	Brett Pirtle, Mississippi St.	70	16		
	Damek Tomscha, Auburn	89	15		
	Storm Wilson, Kentucky	109	14		
	Brian Anderson, Arkansas	137	13		
	Austin Cousino, Kentucky	137 137	13 13		
	Damon Haecker, Auburn A.J. Reed, Kentucky	137	13		
	Mikey White, Alabama	137	13		
	Seth Heck, Mississippi St.	183	12		
	Zander Wiel, Vanderbilt	183	12		
Hits (230 ranked)	Auston Bousfield, Ole Miss	15		Max Pentecost, Kennesaw St.	104
	Will Allen, Ole Miss Max Kuhn, Kentucky	21 45	83 79		
	Cole Lankford, Texas A&M	62	77		
	Austin Anderson, Ole Miss	71	76		
	Brett Pirtle, Mississippi St.	71	76		
	Dansby Swanson, Vanderbilt	71	76		
	Kyle Martin, South Carolina Austin Cousino, Kentucky	87	75 74		
	A.J. Reed, Kentucky	100 100	74 74		
	Bryan Reynolds, Vanderbilt	118	73		
	Jordan Ebert, Auburn	149	72		
	Christin Stewart, Tennessee	149	72		
	Brian Anderson, Arkansas Taylor Gushue, Florida	175 175	71 71		
	Alex Bregman, LSU	230	69		
	Georgie Salem, Alabama	230	69		
Hits Allowed Per Nine Innings (200 ranked)	Aaron Nola, LSU	4	5.37	Ben Wetzler, Oregon St.	4.26
	Andy Cox, Tennessee	5	5.47		
	Carson Fulmer, Vanderbilt Spencer Turnbull, Alabama	6 16	5.55 6.00		
	Keegan Thompson, Auburn	22	6.12		
	Tyler Ferguson, Vanderbilt	34	6.32		
	Chris Oliver, Arkansas	43	6.52		
	Justin Kamplain, Alabama	47	6.59		
	Trey Killian, Arkansas	55	6.65		
	Robert Tyler, Georgia Jared Poche', LSU	59 63	6.69 6.72		
	Tyler Beede, Vanderbilt	85	6.97		
	Walker Buehler, Vanderbilt	95	7.02		
	Ross Mitchell, Mississippi St.	118	7.21		
	Jalen Beeks, Arkansas	158	7.51		
	Logan Shore, Florida Jon Keller, Alabama	166 198	7.54 7.70		
Home Runs (177 ranked)	A.J. Reed, Kentucky	1		A.J. Reed, Kentucky	23
none Runs (177 fankeu)	Sikes Orvis, Ole Miss	15	12	A.J. Reed, Remarky	23
	Eric Fisher, Arkansas	61	9		
	Ben Moore, Alabama	61	9		
	Grayson Greiner, South Carolina	94	8		
	Max Kuhn, Kentucky Logan Nottebrok, Texas A&M	94 94	8 8		
	Micheal Thomas, Kentucky	94	8		
	Will Allen, Ole Miss	123	7		
	Brian Anderson, Arkansas	177	6		
	Alex Bregman, LSU	177	6		
	Taylor Gushue, Florida Sean McMullen, LSU	177 177	6 6		

	Kade Scivicque, LSU Austen Smith, Alabama Mikey White, Alabama	177 177 177	6 6 6		
Home Runs Per Game (199 ranked)	A.J. Reed, Kentucky	1	0.40	A.J. Reed, Kentucky	0.4
	Sikes Orvis, Ole Miss	37	0.20		
	Ben Moore, Alabama Eric Fisher, Arkansas	87 113	0.16 0.15		
	Grayson Greiner, South Carolina	113	0.13		
	Micheal Thomas, Kentucky	118			
	Max Kuhn, Kentucky	129	0.14		
	Will Allen, Ole Miss	199	0.12		
On Base Percentage (249 ranked)	A.J. Reed, Kentucky	9		Aaron Nardone, Delaware St.	0.52
	Damek Tomscha, Auburn	139	0.436		
	Max Kuhn, Kentucky Austen Smith, Alabama	147 194	0.435 0.426		
	Brett Pirtle, Mississippi St.	221	0.421		
	Nick Senzel, Tennessee	238			
	Ka'Ai Tom, Kentucky	248	0.418		
Pitching Appearances (35 ranked)	Kirby Snead, Florida	35	31	Jason Richman, Ga. Southern	4
, ,	Austin Tribby, Missouri	35	31		
Runs (229 ranked)	Max Kuhn, Kentucky	6	64	Nick Thompson, William & Mary	6
	A.J. Reed, Kentucky	13	59		
	Austin Cousino, Kentucky	30	54		
	Auston Bousfield, Ole Miss	49	51		
	Braxton Lee, Ole Miss Austin Anderson, Ole Miss	49 64	51 50		
	Richie Martin, Florida	81	49		
	Joey Pankake, South Carolina	81	49		
	Dansby Swanson, Vanderbilt	106	47		
	Christin Stewart, Tennessee	139	45		
	Micheal Thomas, Kentucky	139	45		
	Andrew Benintendi, Arkansas	167	44		
	Mikey White, Alabama	167	44		
	Bryan Reynolds, Vanderbilt Ben Moore, Alabama	199 229	43 42		
Runs Batted In (226 ranked)	A.J. Reed, Kentucky	4		Brandon Thomasson, Tennessee Tech	-
Ruiis Balleu III (220 Iairkeu)	Will Allen, Ole Miss	12	58		
	Max Kuhn, Kentucky	26	55		
	Grayson Greiner, South Carolina	55	50		
	Brian Anderson, Arkansas	62	49		
	Taylor Gushue, Florida	62	49		
	Auston Bousfield, Ole Miss	101	46		
	Alex Bregman, LSU	136	44		
	Sikes Orvis, Ole Miss Bryan Reynolds, Vanderbilt	136 136	44 44		
	Micheal Thomas, Kentucky	136	44		
	Vince Conde, Vanderbilt	156	43		
	Eric Fisher, Arkansas	156	43		
	Cole Lankford, Texas A&M	177	42		
Runs Batted In Per Game (250 ranked)	A.J. Reed, Kentucky	5	1.21	Michael Katz, William & Mary	1.3
	Will Allen, Ole Miss	25	0.98		
	Max Kuhn, Kentucky	49	0.95		
	Grayson Greiner, South Carolina	80	0.89		
	Brian Anderson, Arkansas Taylor Gushue, Florida	159 159	0.80 0.80		
	Micheal Thomas, Kentucky	175	0.79		
	Auston Bousfield, Ole Miss	187	0.78		
	Cole Lankford, Texas A&M	230	0.75		
	Alex Bregman, LSU	239	0.75		
	Sikes Orvis, Ole Miss	239	0.75		
	Bryan Reynolds, Vanderbilt	239	0.75		
Runs Per Game (249 ranked)	Max Kuhn, Kentucky	11		Nick Thompson, William & Mary	1.:
	A.J. Reed, Kentucky	20	1.02		
	Austin Cousino, Kentucky Joey Pankake, South Carolina	50 75	0.95 0.91		
	Auston Bousfield, Ole Miss	123	0.91		
	Braxton Lee, Ole Miss	123	0.86		
	Austin Anderson, Ole Miss	143	0.85		
	Christin Stewart, Tennessee	159	0.83		
	Micheal Thomas, Kentucky	200	0.80		
	Richie Martin, Florida	201	0.80		
	Dansby Swanson, Vanderbilt	207	0.80		
	Mikey White, Alabama	228 247	0.79 0.78		
Coorifica Dunta (4.40 remba-h	Ka'Ai Tom, Kentucky				<u> </u>
Sacrifice Bunts (140 ranked)	A.J. Simcox, Tennessee Buddy Reed, Florida	15 26	15 14	Andrew Ely, Washington	2
	Christian Ibarra, LSU	37	13		
	Taylor Smart, Tennessee	107	10		
	Jordan Ebert, Auburn	140	9		
	Josh Lester, Missouri	140	9		
	Errol Robinson, Ole Miss	140	9		
			9		

Suddy Reed, Florida Christian Burrar, LSU		Jace Statum, Texas A&M Dansby Swanson, Vanderbilt Jake Wise, Arkansas	140 140 140			
Brian Andreson, Akanasa 9 6 Cole Lankford, Texas A&M 29 7 Eir Fisher, Arkansa 53 6 6 6 6 6 6 6 6 6	Sacrifice Bunts Per Game (150 ranked)	Buddy Reed, Florida Christian Ibarra, LSU	53 59	0.24 0.24	·	0.42
Saves (155 ranked)	Sacrifice Flies (125 ranked)	Brian Anderson, Arkansas Cole Lankford, Texas A&M Eric Fisher, Arkansas Braden Mattson, Florida Sean McMullen, LSU Sikes Orvis, Ole Miss Austen Smith, Alabama Blake Allemand, Texas A&M Will Allen, Ole Miss Auston Bousfield, Ole Miss Grayson Greiner, South Carolina Ben Moore, Alabama	9 23 53 53 53 53 125 125 125 125 125	8 7 6 6 6 6 6 5 5 5 5		12
Christin Stewart, Tennessee 91	Saves (155 ranked)	Joel Seddon, South Carolina Carson Fulmer, Vanderbilt Thomas Burrows, Alabama Keeton Steele, Missouri Joe Broussard, LSU Jonathan Holder, Mississippi St. Michael Gunn, Arkansas Kyle Cody, Kentucky Josh Laxer, Ole Miss Drake Owenby, Tennessee Ryan Harris, Florida Kurt McCune, LSU	7 45 45 58 76 102 102 155 155 155 155	15 10 10 9 8 7 7 5 5 5	Sam Moore, UC Irvine	23
Stolen Bases (196 ranked) Braxton Lee, Ole Miss Will Maddox, Tennessee 36 24 Nick Richter, Rider Krey Bratsen, Texas A&M 94 18 Richie Martin, Florida 94 18 Richie Martin, Florida 94 18 17 Pansby Swanson, Vanderbilt 118 17 Pansby Swanson, Vanderbilt 196 14 Pansby Swanson, Vanderbilt 197 198 198 198 198 198 198 198 198 198 198 198 198 198 198 198 198 198 198 198 198 198 198 198 198 198 198 198 198 198 198 198 198 198 198 198 198 198 198 198 198 198 198 198 198 198 198 198 198 198 198 198 198 198 198 198 198 198 198 198 198 198 198 198 198 198 198 198 198 198 198 198 198 198 198 198 198 198 198 198 198 198 198 198 198 198 198 198 198 198 198 198 198 198 198 198 198 198 198 198 198 198 198 198 198 198 198 198 198 198 198 198 198 198 198 198 198 198 198 198 198 198 198 198 198 198 198 198 198 198 198 198 198	Slugging Percentage (250 ranked)	Christin Stewart, Tennessee Sikes Orvis, Ole Miss Will Allen, Ole Miss Grayson Greiner, South Carolina Sean McMullen, LSU Max Kuhn, Kentucky Auston Bousfield, Ole Miss Tyler Moore, LSU Micheal Thomas, Kentucky Dansby Swanson, Vanderbilt	91 110 113 145 174 206 222 227 231 235	0.541 0.533 0.530 0.515 0.503 0.494 0.499 0.489 0.488		0.768
Stolen Bases Per Game (200 ranked) Braxton Lee, Ole Miss Will Maddox, Tennessee Will Maddox, Tennessee Will Maddox, Tennessee 45 0.44	Stolen Bases (196 ranked)	Braxton Lee, Ole Miss Will Maddox, Tennessee Krey Bratsen, Texas A&M Tanner English, South Carolina Richie Martin, Florida Austin Cousino, Kentucky Dansby Swanson, Vanderbilt Auston Bousfield, Ole Miss Stephen Wrenn, Georgia Andrew Benintendi, Arkansas Dan Glevenyak, Auburn	11 36 94 94 118 118 142 142 169	29 24 18 18 18 17 17 16 16 15	Hunter Burton, Furman Nick Richter, Rider	41 41
Strikeout-to-Walk Ratio (197 ranked) Jack Wynkoop, South Cardina Aaron Nola, LSU Trevor Fitts, Mississippi St. Christian Trent, Ole Miss Dillon Ortman, Auburn Trey Killian, Arkansas Brett Graves, Missouri Daniel Mengden, Texas A&M Logan Shore, Florida Jalen Beeks, Arkansas Jack Wynkoop, South Cardina 22 5.70 Thomas Eshelman, Cal St. Fullerton 48 4.88 4.19 52 4.67 52 4.67 52 3.88 4.19 53.59 53.56 53.56 53.48 53.48 53.48 53.48 53.48 53.48 53.48	Stolen Bases Per Game (200 ranked)	Braxton Lee, Ole Miss Will Maddox, Tennessee Krey Bratsen, Texas A&M Tanner English, South Carolina Austin Cousino, Kentucky Richie Martin, Florida Stephen Wrenn, Georgia Dansby Swanson, Vanderbilt	29 45 85 148 165 175 182	0.49 0.44 0.38 0.31 0.30 0.30 0.29 0.29	Nick Richter, Rider	0.84
Keegan Thompson, Auburn 196 3.17		Jack Wynkoop, South Carolina Aaron Nola, LSU Trevor Fitts, Mississippi St. Christian Trent, Ole Miss Dillon Ortman, Auburn Trey Killian, Arkansas Brett Graves, Missouri Daniel Mengden, Texas A&M Logan Shore, Florida Jalen Beeks, Arkansas Walker Buehler, Vanderbilt Keegan Thompson, Auburn	22 48 52 82 104 132 136 145 151 177 194	5.70 4.88 4.67 4.19 3.88 3.59 3.56 3.48 3.28 3.18 3.17	Thomas Eshelman, Cal St. Fullerton	13.43

1	Jacob Lindgren, Mississippi St.	43	93		
	Tyler Beede, Vanderbilt	48	92		
	Walker Buehler, Vanderbilt	55	89		
	Jordan Montgomery, South Carolina	63	86		
	Keegan Thompson, Auburn	142	73		
	Andy Cox, Tennessee	168	70		
	A.J. Reed, Kentucky	191	68		
	Carson Fulmer, Vanderbilt	204	67		
	Christian Trent, Ole Miss	204	67		
	Justin Kamplain, Alabama	218	66		
	Nick Williams, Tennessee	230	65		
	Brett Graves, Missouri	244	64		
	Robert Tyler, Georgia	244	64		
Strikeouts Per Nine Innings (200 ranked)	Aaron Nola, LSU	15		Michael Fagan, Princeton	11.95
	Carson Fulmer, Vanderbilt	28	9.78		
	Walker Buehler, Vanderbilt	29	9.77		
	Tyler Beede, Vanderbilt	49	9.17		
	Jordan Montgomery, South Carolina	99	8.41 8.35		
	Daniel Mengden, Texas A&M	106	8.15		
	Andy Cox, Tennessee Trevor Fitts, Mississippi St.	136 166	7.79		
	Parker Ray, Texas A&M	188	7.65		
T-t-1 D (0.00 ::- :: 1:- :1)					170
Total Bases (233 ranked)	A.J. Reed, Kentucky	2		Brandon Thomasson, Tennessee Tech	176
	Will Allen, Ole Miss	37	125 122		
	Auston Bousfield, Ole Miss Max Kuhn, Kentucky	46 51	122		
	Christin Stewart, Tennessee	62	118		
	Dansby Swanson, Vanderbilt	100	110		
	Austin Anderson, Ole Miss	118	108		
	Austin Cousino, Kentucky	118	108		
	Bryan Reynolds, Vanderbilt	118	108		
	Brian Anderson, Arkansas	127	107		
	Ben Moore, Alabama	127	107		
	Taylor Gushue, Florida	149	105		
	Sikes Orvis, Ole Miss	149	105		
	Grayson Greiner, South Carolina	191	102		
	Alex Bregman, LSU	208	101		
	Eric Fisher, Arkansas	233	99		
	Cole Lankford, Texas A&M	233	99		
	Kyle Martin, South Carolina	233	99		
	Micheal Thomas, Kentucky	233	99		
Toughest to Strike Out (200 ranked)	Conner Hale, LSU	27		Bobby Ison, Charleston So.	38.3
	Casey Turgeon, Florida	38	15.0		
	Ben Moore, Alabama	65	13.8		
	Krey Bratsen, Texas A&M	74	13.4		
	Ka'Ai Tom, Kentucky	74 89	12.6		
	Ka'Ai Tom, Kentucky Cole Lankford, Texas A&M	74 89 101	12.6 12.2		
	Ka Ái Tom, Kentucky Cole Lankford, Texas A&M Auston Bousfield, Ole Miss	74 89 101 114	12.6 12.2 11.9		
	Ka Ai Tom, Kentucky Cole Lankford, Texas A&M Auston Bousfield, Ole Miss Andrew Benintendi, Arkansas	74 89 101 114 118	12.6 12.2 11.9 11.6		
	Ka Ai Tom, Kentucky Cole Lankford, Texas A&M Auston Bousfield, Ole Miss Andrew Benintendi, Arkansas Alex Bregman, LSU	74 89 101 114 118 129	12.6 12.2 11.9 11.6 11.5		
	Ka Ai Tom, Kentucky Cole Lankford, Texas A&M Auston Bousfield, Ole Miss Andrew Benintendi, Arkansas	74 89 101 114 118	12.6 12.2 11.9 11.6		
	Ka Ai Tom, Kentucky Cole Lankford, Texas A&M Auston Bousfield, Ole Miss Andrew Benintendi, Arkansas Alex Bregman, LSU Brett Pirtle, Mississippi St.	74 89 101 114 118 129 147	12.6 12.2 11.9 11.6 11.5		
	Ka Ai Tom, Kentucky Cole Lankford, Texas A&M Auston Bousfield, Ole Miss Andrew Benintendi, Arkansas Alex Bregman, LSU Brett Pirtle, Mississippi St. Austin Anderson, Ole Miss	74 89 101 114 118 129 147 155	12.6 12.2 11.9 11.6 11.5 11.2		
	Ka'Ai Tom, Kentucky Cole Lankford, Texas A&M Auston Bousfield, Ole Miss Andrew Benintendi, Arkansas Alex Bregman, LSU Brett Pirtle, Mississippi St. Austin Anderson, Ole Miss Joey Pankake, South Carolina	74 89 101 114 118 129 147 155 167	12.6 12.2 11.9 11.6 11.5 11.2 11.0		
Triples (78 ranked)	Ka'Ai Tom, Kentucky Cole Lankford, Texas A&M Auston Bousfield, Ole Miss Andrew Benintendi, Arkansas Alex Bregman, LSU Brett Pirtle, Mississippi St. Austin Anderson, Ole Miss Joey Pankake, South Carolina Kade Scivicque, LSU	74 89 101 114 118 129 147 155 167 173	12.6 12.2 11.9 11.6 11.5 11.2 11.0 10.8 10.7		8
Triples (78 ranked)	Ka'Ai Tom, Kentucky Cole Lankford, Texas A&M Auston Bousfield, Ole Miss Andrew Benintendi, Arkansas Alex Bregman, LSU Brett Pirtle, Mississippi St. Austin Anderson, Ole Miss Joey Pankake, South Carolina Kade Scivicque, LSU C.T. Bradford, Mississippi St.	74 89 101 114 118 129 147 155 167 173 178	12.6 12.2 11.9 11.6 11.5 11.2 11.0 10.8 10.7 10.6	5 players tied	8
Triples (78 ranked)	Ka Ai Tom, Kentucky Cole Lankford, Texas A&M Auston Bousfield, Ole Miss Andrew Benintendi, Arkansas Alex Bregman, LSU Brett Pirtle, Mississippi St. Austin Anderson, Ole Miss Joey Pankake, South Carolina Kade Scivicque, LSU C.T. Bradford, Mississippi St. Christin Stewart, Tennessee C.T. Bradford, Mississippi St. Andrew Stevenson, LSU	74 89 101 114 118 129 147 155 167 173 178 18 34 34	12.6 12.2 11.9 11.6 11.5 11.2 11.0 10.8 10.7 10.6	5 players tied	8
Triples (78 ranked)	Ka Ai Tom, Kentucky Cole Lankford, Texas A&M Auston Bousfield, Ole Miss Andrew Benintendi, Arkansas Alex Bregman, LSU Brett Pirtle, Mississippi St. Austin Anderson, Ole Miss Joey Pankake, South Carolina Kade Scivicque, LSU C.T. Bradford, Mississippi St. Christin Stewart, Tennessee C.T. Bradford, Mississippi St. Andrew Stevenson, LSU Austin Cousino, Kentucky	74 89 101 114 118 129 147 155 167 173 178 18 34 34 78	12.6 12.2 11.9 11.6 11.5 11.2 11.0 10.8 10.7 10.6 5 5	5 players tied	8
Triples (78 ranked)	Ka'Ai Tom, Kentucky Cole Lankford, Texas A&M Auston Bousfield, Ole Miss Andrew Benintendi, Arkansas Alex Bregman, LSU Brett Pirtle, Mississippi St. Austin Anderson, Ole Miss Joey Pankake, South Carolina Kade Scivicque, LSU C.T. Bradford, Mississippi St. Christin Stewart, Tennessee C.T. Bradford, Mississippi St. Andrew Stevenson, LSU Austin Cousino, Kentucky Will Jamison, Ole Miss	74 89 101 114 118 129 147 155 167 173 178 18 34 34 78	12.6 12.2 11.9 11.6 11.5 11.2 11.0 10.8 10.7 10.6 5 4	5 players tied	8
· · ·	Ka Ai Tom, Kentucky Cole Lankford, Texas A&M Auston Bousfield, Ole Miss Andrew Benintendi, Arkansas Alex Bregman, LSU Brett Pirtle, Mississippi St. Austin Anderson, Ole Miss Joey Pankake, South Carolina Kade Scivicque, LSU C.T. Bradford, Mississippi St. Christin Stewart, Tennessee C.T. Bradford, Mississippi St. Andrew Stevenson, LSU Austin Cousino, Kentucky Will Jamison, Ole Miss Rhett Wiseman, Vanderbilt	74 89 101 114 118 129 147 155 167 173 178 18 34 78 78	12.6 12.2 11.9 11.6 11.5 11.2 11.0 10.8 10.7 10.6 5 5 4 4	5 players tied	
Triples (78 ranked) Triples Per Game (150 ranked)	Ka'Ai Tom, Kentucky Cole Lankford, Texas A&M Auston Bousfield, Ole Miss Andrew Benintendi, Arkansas Alex Bregman, LSU Brett Pirtle, Mississippi St. Austin Anderson, Ole Miss Joey Pankake, South Carolina Kade Scivicque, LSU C.T. Bradford, Mississippi St. Christin Stewart, Tennessee C.T. Bradford, Mississippi St. Andrew Stevenson, LSU Austin Cousino, Kentucky Will Jamison, Ole Miss Rhett Wiseman, Vanderbilt Christin Stewart, Tennessee	74 89 101 114 118 129 147 155 167 173 178 18 34 34 78 78	12.6 12.2 11.9 11.6 11.5 11.2 11.0 10.8 10.7 10.6 5 5 4 4	5 players tied	0.15
· · ·	Ka'Ai Tom, Kentucky Cole Lankford, Texas A&M Auston Bousfield, Ole Miss Andrew Benintendi, Arkansas Alex Bregman, LSU Brett Pirtle, Mississippi St. Austin Anderson, Ole Miss Joey Pankake, South Carolina Kade Scivicque, LSU C.T. Bradford, Mississippi St. Christin Stewart, Tennessee C.T. Bradford, Mississippi St. Andrew Stevenson, LSU Austin Cousino, Kentucky Will Jamison, Ole Miss Rhett Wiseman, Vanderbilt Christin Stewart, Tennessee C.T. Bradford, Mississippi St.	74 89 101 114 118 129 147 155 167 173 178 18 34 34 78 78 78	12.6 12.2 11.9 11.6 11.5 11.2 11.0 10.8 10.7 10.6 5 5 4 4 4 0.11	5 players tied Alex Miklos, Kent St.	
· · ·	Ka'Ai Tom, Kentucky Cole Lankford, Texas A&M Auston Bousfield, Ole Miss Andrew Benintendi, Arkansas Alex Bregman, LSU Brett Pirtle, Mississippi St. Austin Anderson, Ole Miss Joey Pankake, South Carolina Kade Scivicque, LSU C.T. Bradford, Mississippi St. Christin Stewart, Tennessee C.T. Bradford, Mississippi St. Andrew Stevenson, LSU Austin Cousino, Kentucky Will Jamison, Ole Miss Rhett Wiseman, Vanderbilt Christin Stewart, Tennessee C.T. Bradford, Mississippi St. Andrew Stevenson, LSU	74 89 101 114 118 129 147 155 167 173 178 18 34 34 78 78 78	12.6 12.2 11.9 11.6 11.5 11.0 10.8 10.7 10.6 5 5 4 4 4 0.11 0.11 0.09	5 players tied Alex Miklos, Kent St.	
· · ·	Ka'Ai Tom, Kentucky Cole Lankford, Texas A&M Auston Bousfield, Ole Miss Andrew Benintendi, Arkansas Alex Bregman, LSU Brett Pirtle, Mississippi St. Austin Anderson, Ole Miss Joey Pankake, South Carolina Kade Scivicque, LSU C.T. Bradford, Mississippi St. Christin Stewart, Tennessee C.T. Bradford, Mississippi St. Andrew Stevenson, LSU Austin Cousino, Kentucky Will Jamison, Ole Miss Rhett Wiseman, Vanderbilt Christin Stewart, Tennessee C.T. Bradford, Mississippi St. Andrew Stevenson, LSU Will Jamison, Ole Miss	74 89 101 114 118 129 147 155 167 173 178 34 78 78 78 78	12.6 12.2 11.9 11.6 11.5 11.0 10.8 10.7 10.6 5 5 4 4 4 0.11 0.11 0.09 0.09	5 players tied Alex Miklos, Kent St.	
· · ·	Ka'Ai Tom, Kentucky Cole Lankford, Texas A&M Auston Bousfield, Ole Miss Andrew Benintendi, Arkansas Alex Bregman, LSU Brett Pirtle, Mississippi St. Austin Anderson, Ole Miss Joey Pankake, South Carolina Kade Scivicque, LSU C.T. Bradford, Mississippi St. Christin Stewart, Tennessee C.T. Bradford, Mississippi St. Andrew Stevenson, LSU Austin Cousino, Kentucky Will Jamison, Ole Miss Rhett Wiseman, Vanderbilt Christin Stewart, Tennessee C.T. Bradford, Mississippi St. Andrew Stevenson, LSU Will Jamison, Ole Miss Rhett Wiseman, Vanderbilt	74 89 101 114 118 129 147 155 167 173 178 18 34 78 78 78 78 78 78	12.6 12.2 11.9 11.6 11.5 11.0 10.8 10.7 10.6 5 5 4 4 4 0.11 0.09 0.09 0.09	5 players tied Alex Miklos, Kent St.	
Triples Per Game (150 ranked)	Ka'Ai Tom, Kentucky Cole Lankford, Texas A&M Auston Bousfield, Ole Miss Andrew Benintendi, Arkansas Alex Bregman, LSU Brett Pirtle, Mississippi St. Austin Anderson, Ole Miss Joey Pankake, South Carolina Kade Scivicque, LSU C.T. Bradford, Mississippi St. Christin Stewart, Tennessee C.T. Bradford, Mississippi St. Andrew Stevenson, LSU Austin Cousino, Kentucky Will Jamison, Ole Miss Rhett Wiseman, Vanderbilt Christin Stewart, Tennessee C.T. Bradford, Mississippi St. Andrew Stevenson, LSU Will Jamison, Ole Miss Rhett Wiseman, Vanderbilt Austin Cousino, Kentucky	74 89 101 114 118 129 147 155 167 173 178 34 78 78 78 78 27 34 78 85 134 150	12.6 12.2 11.9 11.6 11.5 11.0 10.8 10.7 10.6 5 5 4 4 0.11 0.09 0.09 0.07 0.07	5 players tied Alex Miklos, Kent St.	0.15
. , ,	Ka'Ai Tom, Kentucky Cole Lankford, Texas A&M Auston Bousfield, Ole Miss Andrew Benintendi, Arkansas Alex Bregman, LSU Brett Pirtle, Mississippi St. Austin Anderson, Ole Miss Joey Pankake, South Carolina Kade Scivicque, LSU C.T. Bradford, Mississippi St. Christin Stewart, Tennessee C.T. Bradford, Mississippi St. Andrew Stevenson, LSU Austin Cousino, Kentucky Will Jamison, Ole Miss Rhett Wiseman, Vanderbilt Christin Stewart, Tennessee C.T. Bradford, Mississippi St. Andrew Stevenson, LSU Will Jamison, Ole Miss Rhett Wiseman, Vanderbilt Will Jamison, Ole Miss Rhett Wiseman, Vanderbilt Austin Cousino, Kentucky A.J. Reed, Kentucky	74 89 101 114 118 129 147 155 167 173 178 18 34 34 78 78 78 78 27 34 78 78 9	12.6 12.2 11.9 11.6 11.5 11.0 10.8 10.7 10.6 5 5 4 4 0.11 0.09 0.09 0.07 0.07	5 players tied Alex Miklos, Kent St. Michael Murray, FGCU	
Triples Per Game (150 ranked)	Ka'Ai Tom, Kentucky Cole Lankford, Texas A&M Auston Bousfield, Ole Miss Andrew Benintendi, Arkansas Alex Bregman, LSU Brett Pirtle, Mississippi St. Austin Anderson, Ole Miss Joey Pankake, South Carolina Kade Scivicque, LSU C.T. Bradford, Mississippi St. Christin Stewart, Tennessee C.T. Bradford, Mississippi St. Andrew Stevenson, LSU Austin Cousino, Kentucky Will Jamison, Ole Miss Rhett Wiseman, Vanderbilt Christin Stewart, Tennessee C.T. Bradford, Mississippi St. Andrew Stevenson, LSU Will Jamison, Ole Miss Rhett Wiseman, Vanderbilt Andrew Stevenson, LSU Will Jamison, Ole Miss Rhett Wiseman, Vanderbilt Austin Cousino, Kentucky A.J. Reed, Kentucky Aaron Nola, LSU	74 89 101 114 118 129 147 155 167 173 178 18 34 78 78 78 78 27 34 78 85 134 150	12.6 12.2 11.9 11.6 11.5 11.2 11.0 10.8 10.7 10.6 6 5 5 4 4 4 4 0.11 0.09 0.09 0.07 0.07	5 players tied Alex Miklos, Kent St. Michael Murray, FGCU	0.15
Triples Per Game (150 ranked)	Ka'Ai Tom, Kentucky Cole Lankford, Texas A&M Auston Bousfield, Ole Miss Andrew Benintendi, Arkansas Alex Bregman, LSU Brett Pirtle, Mississippi St. Austin Anderson, Ole Miss Joey Pankake, South Carolina Kade Scivicque, LSU C.T. Bradford, Mississippi St. Christin Stewart, Tennessee C.T. Bradford, Mississippi St. Andrew Stevenson, LSU Austin Cousino, Kentucky Will Jamison, Ole Miss Rhett Wiseman, Vanderbilt Christin Stewart, Tennessee C.T. Bradford, Mississippi St. Andrew Stevenson, LSU Will Jamison, Ole Miss Rhett Wiseman, Vanderbilt Christin Stevenson, LSU Will Jamison, Ole Miss Rhett Wiseman, Vanderbilt Austin Cousino, Kentucky A.J. Reed, Kentucky Aaron Nola, LSU Walker Buehler, Vanderbilt	74 89 101 114 118 129 147 155 167 173 178 18 34 34 78 78 78 27 34 78 85 134 150	12.6 12.2 11.9 11.6 11.5 11.2 11.0 10.8 10.7 10.6 5 5 4 4 4 0.11 0.09 0.09 0.07 0.07	5 players tied Alex Miklos, Kent St. Michael Murray, FGCU	0.15
Triples Per Game (150 ranked)	Ka'Ai Tom, Kentucky Cole Lankford, Texas A&M Auston Bousfield, Ole Miss Andrew Benintendi, Arkansas Alex Bregman, LSU Brett Pirtle, Mississippi St. Austin Anderson, Ole Miss Joey Pankake, South Carolina Kade Scivicque, LSU C.T. Bradford, Mississippi St. Christin Stewart, Tennessee C.T. Bradford, Mississippi St. Andrew Stevenson, LSU Austin Cousino, Kentucky Will Jamison, Ole Miss Rhett Wiseman, Vanderbilt Christin Stewart, Tennessee C.T. Bradford, Mississippi St. Andrew Stevenson, LSU Will Jamison, Ole Miss Rhett Wiseman, Vanderbilt Austin Cousino, Kentucky A.J. Reed, Kentucky A.J. Reed, Kentucky Walker Buehler, Vanderbilt Chris Ellis, Ole Miss	74 89 101 114 118 129 147 155 167 173 178 18 34 34 78 78 78 78 19 19 19	12.6 12.2 11.9 11.6 11.5 11.2 11.0 10.8 10.7 10.6 6 5 4 4 4 0.11 0.09 0.09 0.07 0.07 11 10 9	5 players tied Alex Miklos, Kent St. Michael Murray, FGCU	0.15
Triples Per Game (150 ranked)	Ka'Ai Tom, Kentucky Cole Lankford, Texas A&M Auston Bousfield, Ole Miss Andrew Benintendi, Arkansas Alex Bregman, LSU Brett Pirtle, Mississippi St. Austin Anderson, Ole Miss Joey Pankake, South Carolina Kade Scivicque, LSU C.T. Bradford, Mississippi St. Christin Stewart, Tennessee C.T. Bradford, Mississippi St. Andrew Stevenson, LSU Austin Cousino, Kentucky Will Jamison, Ole Miss Rhett Wiseman, Vanderbilt Christin Stewart, Tennessee C.T. Bradford, Mississippi St. Andrew Stevenson, LSU Will Jamison, Ole Miss Rhett Wiseman, Vanderbilt Austin Cousino, Kentucky Will Jamison, Ole Miss Rhett Wiseman, Vanderbilt Austin Cousino, Kentucky A.J. Reed, Kentucky Aaron Nola, LSU Walker Buehler, Vanderbilt Chris Ellis, Ole Miss Jared Poche', LSU	74 89 101 114 118 129 147 155 167 173 178 18 34 78 78 78 78 78 134 150 9 19 19 40	12.6 12.2 11.9 11.6 11.5 11.2 11.0 10.8 10.7 10.6 6 5 5 4 4 4 0.11 0.09 0.09 0.07 0.07	5 players tied Alex Miklos, Kent St. Michael Murray, FGCU	0.15
Triples Per Game (150 ranked)	Ka'Ai Tom, Kentucky Cole Lankford, Texas A&M Auston Bousfield, Ole Miss Andrew Benintendi, Arkansas Alex Bregman, LSU Brett Pirtle, Mississippi St. Austin Anderson, Ole Miss Joey Pankake, South Carolina Kade Scivicque, LSU C.T. Bradford, Mississippi St. Christin Stewart, Tennessee C.T. Bradford, Mississippi St. Andrew Stevenson, LSU Austin Cousino, Kentucky Will Jamison, Ole Miss Rhett Wiseman, Vanderbilt Christin Stewart, Tennessee C.T. Bradford, Mississippi St. Andrew Stevenson, LSU Will Jamison, Ole Miss Rhett Wiseman, Vanderbilt Austin Cousino, Kentucky Will Jamison, Ole Miss Rhett Wiseman, Vanderbilt Austin Cousino, Kentucky A.J. Reed, Kentucky Aaron Nola, LSU Walker Buehler, Vanderbilt Chris Ellis, Ole Miss Jared Poche', LSU Dillon Ortman, Auburn	74 89 101 114 118 129 147 155 167 173 178 34 34 78 78 78 78 27 34 78 85 134 150 9 19 40 40	12.6 12.2 11.9 11.6 11.5 11.2 11.0 10.8 10.7 10.6 5 5 4 4 0.11 0.09 0.09 0.07 0.07 11 10 9 9 9	5 players tied Alex Miklos, Kent St. Michael Murray, FGCU	0.15
Triples Per Game (150 ranked)	Ka'Ai Tom, Kentucky Cole Lankford, Texas A&M Auston Bousfield, Ole Miss Andrew Benintendi, Arkansas Alex Bregman, LSU Brett Pirtle, Mississippi St. Austin Anderson, Ole Miss Joey Pankake, South Carolina Kade Scivicque, LSU C.T. Bradford, Mississippi St. Christin Stewart, Tennessee C.T. Bradford, Mississippi St. Andrew Stevenson, LSU Austin Cousino, Kentucky Will Jamison, Ole Miss Rhett Wiseman, Vanderbilt Christin Stewart, Tennessee C.T. Bradford, Mississippi St. Andrew Stevenson, LSU Will Jamison, Ole Miss Rhett Wiseman, Vanderbilt Austin Cousino, Kentucky Will Jamison, Ole Miss Rhett Wiseman, Vanderbilt Austin Cousino, Kentucky A.J. Reed, Kentucky Aaron Nola, LSU Walker Buehler, Vanderbilt Chris Ellis, Ole Miss Jared Poche', LSU	74 89 101 114 118 129 147 155 167 173 178 18 34 78 78 78 78 78 134 150 9 19 19 40	12.6 12.2 11.9 11.6 11.5 11.2 11.0 10.8 10.7 10.6 5 5 4 4 0.11 0.11 0.09 0.09 0.07 11 10 9 9 9 8	5 players tied Alex Miklos, Kent St. Michael Murray, FGCU	0.15
Triples Per Game (150 ranked)	Ka'Ai Tom, Kentucky Cole Lankford, Texas A&M Auston Bousfield, Ole Miss Andrew Benintendi, Arkansas Alex Bregman, LSU Brett Pirtle, Mississippi St. Austin Anderson, Ole Miss Joey Pankake, South Carolina Kade Scivicque, LSU C.T. Bradford, Mississippi St. Christin Stewart, Tennessee C.T. Bradford, Mississippi St. Andrew Stevenson, LSU Austin Cousino, Kentucky Will Jamison, Ole Miss Rhett Wiseman, Vanderbilt Christin Stewart, Tennessee C.T. Bradford, Mississippi St. Andrew Stevenson, LSU Will Jamison, Ole Miss Rhett Wiseman, Vanderbilt Austin Cousino, Kentucky Will Jamison, Ole Miss Rhett Wiseman, Vanderbilt Austin Cousino, Kentucky A.J. Reed, Kentucky Aaron Nola, LSU Walker Buehler, Vanderbilt Chris Ellis, Ole Miss Jared Poche', LSU Dillon Ortman, Auburn Christian Trent, Ole Miss	74 89 101 114 118 129 147 155 167 173 178 18 34 34 78 78 78 27 34 78 134 150 9 19 19 40 40 40 40 73	12.6 12.2 11.9 11.6 11.5 11.2 11.0 10.8 10.7 10.6 5 5 4 4 0.11 0.09 0.09 0.07 0.07 11 10 9 9 9	5 players tied Alex Miklos, Kent St. Michael Murray, FGCU	0.15
Triples Per Game (150 ranked)	Ka'Ai Tom, Kentucky Cole Lankford, Texas A&M Auston Bousfield, Ole Miss Andrew Benintendi, Arkansas Alex Bregman, LSU Brett Pirtle, Mississippi St. Austin Anderson, Ole Miss Joey Pankake, South Carolina Kade Scivicque, LSU C.T. Bradford, Mississippi St. Christin Stewart, Tennessee C.T. Bradford, Mississippi St. Andrew Stevenson, LSU Austin Cousino, Kentucky Will Jamison, Ole Miss Rhett Wiseman, Vanderbilt Christin Stewart, Tennessee C.T. Bradford, Mississippi St. Andrew Stevenson, LSU Will Jamison, Ole Miss Rhett Wiseman, Vanderbilt Christin Stewart, Tennessee C.T. Bradford, Mississippi St. Andrew Stevenson, LSU Will Jamison, Ole Miss Rhett Wiseman, Vanderbilt Austin Cousino, Kentucky A.J. Reed, Kentucky Aaron Nola, LSU Walker Buehler, Vanderbilt Chris Ellis, Ole Miss Jared Poche', LSU Dillon Ortman, Auburn Christian Trent, Ole Miss Ross Mitchell, Mississippi St.	74 89 101 114 118 129 147 155 167 173 178 18 34 78 78 78 27 34 78 85 134 150 9 19 19 40 40 40 40 73 73	12.6 12.2 11.9 11.6 11.5 11.2 11.0 10.8 10.7 10.6 6 5 5 4 4 4 0.11 0.11 0.09 0.09 0.07 11 10 9 9 9 8 8	5 players tied Alex Miklos, Kent St. Michael Murray, FGCU	0.15
Triples Per Game (150 ranked)	Ka'Ai Tom, Kentucky Cole Lankford, Texas A&M Auston Bousfield, Ole Miss Andrew Benintendi, Arkansas Alex Bregman, LSU Brett Pirtle, Mississippi St. Austin Anderson, Ole Miss Joey Pankake, South Carolina Kade Scivicque, LSU C.T. Bradford, Mississippi St. Christin Stewart, Tennessee C.T. Bradford, Mississippi St. Andrew Stevenson, LSU Austin Cousino, Kentucky Will Jamison, Ole Miss Rhett Wiseman, Vanderbilt Christin Stewart, Tennessee C.T. Bradford, Mississippi St. Andrew Stevenson, LSU Will Jamison, Ole Miss Rhett Wiseman, Vanderbilt Christin Stewart, Tennessee C.T. Bradford, Mississippi St. Andrew Stevenson, LSU Will Jamison, Ole Miss Rhett Wiseman, Vanderbilt Austin Cousino, Ole Miss Rhett Wiseman, Vanderbilt Austin Cousino, Kentucky A.J. Reed, Kentucky Aaron Nola, LSU Walker Buehler, Vanderbilt Chris Ellis, Ole Miss Jared Poche', LSU Dillon Ortman, Auburn Christian Trent, Ole Miss Ross Mitchell, Mississisppi St. Chris Oliver, Arkansas	74 89 101 114 118 129 147 155 167 173 178 18 34 78 78 78 27 34 78 85 134 150 9 19 19 40 40 40 73 73 73	12.6 12.2 11.9 11.6 11.5 11.2 11.0 10.8 10.7 10.6 6 5 5 4 4 4 0.11 0.09 0.09 0.07 0.07 11 10 9 9 8 8 8 7 7	5 players tied Alex Miklos, Kent St. Michael Murray, FGCU	0.15
Triples Per Game (150 ranked)	Ka'Ai Tom, Kentucky Cole Lankford, Texas A&M Auston Bousfield, Ole Miss Andrew Benintendi, Arkansas Alex Bregman, LSU Brett Pirtle, Mississippi St. Austin Anderson, Ole Miss Joey Pankake, South Cardina Kade Scivicque, LSU C.T. Bradford, Mississippi St. Christin Stewart, Tennessee C.T. Bradford, Mississippi St. Andrew Stevenson, LSU Austin Cousino, Kentucky Will Jamison, Ole Miss Rhett Wiseman, Vanderbilt Christin Stewart, Tennessee C.T. Bradford, Mississippi St. Andrew Stevenson, LSU Will Jamison, Ole Miss Rhett Wiseman, Vanderbilt Christin Stewart, Tennessee C.T. Bradford, Mississippi St. Andrew Stevenson, LSU Will Jamison, Ole Miss Rhett Wiseman, Vanderbilt Austin Cousino, Kentucky A.J. Reed, Kentucky Aaron Nola, LSU Walker Buehler, Vanderbilt Chris Ellis, Ole Miss Jared Poche', LSU Dillon Ortman, Auburn Christian Trent, Ole Miss Ross Mitchell, Mississippi St. Chris Oliver, Arkansas Wil Crowe, South Cardina	74 89 101 114 118 129 147 155 167 173 178 18 34 34 78 78 78 27 34 78 85 134 150 9 19 19 40 40 40 40 73 73 73 73	12.6 12.2 11.9 11.6 11.5 11.2 11.0 10.8 10.7 10.6 6 5 5 4 4 4 0.11 0.09 0.09 0.07 0.07 11 10 10 9 9 8 8 8 7 7 7	5 players tied Alex Miklos, Kent St. Michael Murray, FGCU	0.15
Triples Per Game (150 ranked)	Ka'Ai Tom, Kentucky Cole Lankford, Texas A&M Auston Bousfield, Ole Miss Andrew Benintendi, Arkansas Alex Bregman, LSU Brett Pirtle, Mississippi St. Austin Anderson, Ole Miss Joey Pankake, South Carolina Kade Scivicque, LSU C.T. Bradford, Mississippi St. Christin Stewart, Tennessee C.T. Bradford, Mississippi St. Andrew Stevenson, LSU Austin Cousino, Kentucky Will Jamison, Ole Miss Rhett Wiseman, Vanderbilt Christin Stewart, Tennessee C.T. Bradford, Mississippi St. Andrew Stevenson, LSU Will Jamison, Ole Miss Rhett Wiseman, Vanderbilt Austin Cousino, Kentucky Will Jamison, Ole Miss Rhett Wiseman, Vanderbilt Austin Cousino, Kentucky A.J. Reed, Kentucky Aaron Nola, LSU Walker Buehler, Vanderbilt Chris Ellis, Ole Miss Jared Poche', LSU Dillon Ortman, Auburn Christian Trent, Ole Miss Ross Mitchell, Mississispipi St. Chris Oliver, Arkansas Wil Crowe, South Carolina Tyler Ferguson, Vanderbilt Logan Shore, Florida Jordan Montgomery, South Carolina	74 89 101 114 118 129 147 155 167 173 178 34 78 78 78 78 78 134 150 9 19 19 40 40 73 73 73 73 73 73 73 73 73	12.6 12.2 11.9 11.6 11.5 11.2 11.0 10.8 10.7 10.6 6 5 5 4 4 4 0.11 0.09 0.09 0.07 0.07 11 10 9 9 8 8 8 7 7 7 7	5 players tied Alex Miklos, Kent St. Michael Murray, FGCU	0.15
Triples Per Game (150 ranked)	Ka'Ai Tom, Kentucky Cole Lankford, Texas A&M Auston Bousfield, Ole Miss Andrew Benintendi, Arkansas Alex Bregman, LSU Brett Pirtle, Mississippi St. Austin Anderson, Ole Miss Joey Pankake, South Carolina Kade Scivicque, LSU C.T. Bradford, Mississippi St. Christin Stewart, Tennessee C.T. Bradford, Mississippi St. Andrew Stevenson, LSU Austin Cousino, Kentucky Will Jamison, Ole Miss Rhett Wiseman, Vanderbilt Christin Stewart, Tennessee C.T. Bradford, Mississippi St. Andrew Stevenson, LSU Will Jamison, Ole Miss Rhett Wiseman, Vanderbilt Christin Stewart, Tennessee C.T. Bradford, Mississippi St. Andrew Stevenson, LSU Will Jamison, Ole Miss Rhett Wiseman, Vanderbilt Austin Cousino, Kentucky A.J. Reed, Kentucky Aaron Nola, LSU Walker Buehler, Vanderbilt Chris Ellis, Ole Miss Jared Poche', LSU Dillon Ortman, Auburn Christian Trent, Ole Miss Ross Mitchell, Mississippi St. Chris Oliver, Arkansas Wil Crowe, South Carolina Tyler Ferguson, Vanderbilt Logan Shore, Florida Jordan Montgomery, South Carolina Jack Wynkoop, South Carolina	74 89 101 114 118 129 147 155 167 173 178 18 34 34 78 78 78 78 19 19 19 40 40 40 40 73 73 73 73 73 137 137 137	12.6 12.2 11.9 11.6 11.5 11.2 11.0 10.8 10.7 10.6 6 5 5 4 4 4 0.11 0.09 0.07 0.07 11 10 9 9 8 8 8 7 7 7 7 7	5 players tied Alex Miklos, Kent St. Michael Murray, FGCU	0.15
Triples Per Game (150 ranked)	Ka'Ai Tom, Kentucky Cole Lankford, Texas A&M Auston Bousfield, Ole Miss Andrew Benintendi, Arkansas Alex Bregman, LSU Brett Pirtle, Mississippi St. Austin Anderson, Ole Miss Joey Pankake, South Carolina Kade Scivicque, LSU C.T. Bradford, Mississippi St. Christin Stewart, Tennessee C.T. Bradford, Mississippi St. Andrew Stevenson, LSU Austin Cousino, Kentucky Will Jamison, Ole Miss Rhett Wiseman, Vanderbilt Christin Stewart, Tennessee C.T. Bradford, Mississippi St. Andrew Stevenson, LSU Will Jamison, Ole Miss Rhett Wiseman, Vanderbilt Austin Cousino, Kentucky Will Jamison, Ole Miss Rhett Wiseman, Vanderbilt Austin Cousino, Kentucky A.J. Reed, Kentucky Aaron Nola, LSU Walker Buehler, Vanderbilt Chris Ellis, Ole Miss Jared Poche', LSU Dillon Ortman, Auburn Christian Trent, Ole Miss Ross Mitchell, Mississispipi St. Chris Oliver, Arkansas Wil Crowe, South Carolina Tyler Ferguson, Vanderbilt Logan Shore, Florida Jordan Montgomery, South Carolina	74 89 101 114 118 129 147 155 167 173 178 34 78 78 78 78 78 134 150 9 19 19 40 40 73 73 73 73 73 73 73 73 73	12.6 12.2 11.9 11.6 11.5 11.2 11.0 10.8 10.7 10.6 6 5 5 4 4 4 0.11 0.09 0.09 0.07 0.07 11 10 9 9 8 8 8 7 7 7 7	5 players tied Alex Miklos, Kent St. Michael Murray, FGCU	0.15

WHIP (200 ranked)	Aaron Nola, LSU	4	0.83	Tyler Ford, Houston	0.72
(======================================	Trey Killian, Arkansas	20	0.93		
	Keegan Thompson, Auburn	26	0.94		
	Robert Tyler, Georgia	60	1.02		
	Andy Cox, Tennessee	73	1.03		
	Logan Shore, Florida	78	1.04		
	Jared Poche', LSU	80	1.04		
	Tyler Ferguson, Vanderbilt	86	1.05		
	Justin Kamplain, Alabama	100	1.06		
	Chris Oliver, Arkansas	104	1.06		
	Jalen Beeks, Arkansas	110	1.07		
	Ross Mitchell, Mississippi St.	112	1.07		
	Christian Trent, Ole Miss	124	1.08		
	Carson Fulmer, Vanderbilt	128	1.09		
	Wil Crowe, South Carolina	150	1.10		
	Dillon Ortman, Auburn	155	1.11		
	Walker Buehler, Vanderbilt	166	1.12		
	Jon Keller, Alabama	170	1.13		
	Jack Wynkoop, South Carolina	182	1.14		
	Nick Williams, Tennessee	190	1.14		
	A.J. Reed, Kentucky	194	1.15		
Walks Allowed Per Nine Innings (200 ranked)	Jack Wynkoop, South Carolina	14	1.04	Thomas Eshelman, Cal St. Fullerton	0.54
	Dillon Ortman, Auburn	47	1.44		
	Christian Trent, Ole Miss	84	1.62		
	Trevor Fitts, Mississippi St.	92	1.67		
	Trey Killian, Arkansas	95	1.69		
	Brett Graves, Missouri	111	1.74		
	Logan Shore, Florida	124	1.79		
	Sam Smith, Ole Miss	141	1.84		
	Wil Crowe, South Carolina	200	2.07		